

# Section concrete

The accurate and satisfactory test of fresh and hardened concrete are essential elements for any type of building realization. The final quality of the concrete utilized in the structure depends from many variables like: workability, consistency, setting, time, volumic mass, air content, compressive strength, temperature, linear variations, corrosion etc.

Matest proposes a complete range of testing and research equipment on concrete to satisfy practically all the above quality variables, in compliance with the EN,ASTM and the most known International Standards.

GARNIC + XI





## Index section

	Mod.	Page
Accelerated curing	C307	
Air entrainment meter		
Anvil for test hammers		
Beam moulds		
Bits, diamond for drilling machines		
Calibration equipment		
Canin, corrosion instrument		
Capping equipment, sulphur method		
Climatic chamber freeze/thaw tests		
Compacting factor apparatus		
Compression testing machines		
Compression machines. Accessories		
Compression machines, high stability		
Compression machine 56kN portable		
Compression machine Social por table		
Concrete test hammers		
Concrete workability meter		
Consistometer, Vébé		
Core drilling machines		
Corrosion instruments		
Cover to reinforcement		
Crack detection microscope		
Crack width gauge		
Cube moulds		
Curing room vaporisers		
Curing tanks	C302	
Cutting machines	C348/C351	
Cybertronic, digital display		
Cylinder moulds		
Deflectometers		
Demoulding oil		
Density of hardened concrete		
Diamond bits for drilling machines		
Diamond blade for cutting machines		
Digitronic, digital display		
Drilling machines		
Elastic modulus on concrete		
Flexural device for compression frames		
Flexural testing machines		
Flow tables		
Footemeter stability verification tester		
Generator, electric, portable		
Grinding machine		
Half cell corrosion meter	C404/C412	
Hammers, test of concrete	C380	165
Hydraulic shrinkage determination	C365	
Hygrometer for moisture tests	C375	
Impact failure on tiles	C096	135
Impermeability tester	C435	174
J-Ring, confined workability	CI74	
Joisel apparatus		
Kelly ball		
	C107	140

L-Shape Box, confined Flowability.       C I         Measures, unit weight.       C I         Metal detectors       C 3         Microscope, crack detection       C 3         Mixers, laboratory       C I         Mobile laboratories          Moisturemeter, surveymaster       C 3         Moulds for concrete specimens       C 2         Oil, demoulding moulds       C 2         Penetrometers       C 1         Permeability apparatus       C 4         Plasticity meter       C 1         Porosimeters       C 1         Porofometer, metal detector       C 3         Pull-out tester       C 3         Ram, rapid analysis machine       C 4         Schmidt test hammers       C 3         Self compacting concrete       C 3         Self compacting concrete       C 3         Simrup apparatus       C 1         Slump flow table       C 1         Software, compression tests       C 1         Software, flexure tests       C 1         Software, tensile splitting       C 1         Software, tensile splitting       C 1         Spray-test, free flow and time flow       C 1         Spray-test, free flow and	99/C205 96/C403 99 60/C165 74 28/C258 71 65 94/C213 94/C213 30/C431 90 95 54 96 15 13 82 70/174140/ 04 94. 65 80	146 168 172 139 164 148 164 149 149 149 149 149 168 147 149 168 147 170 165 141 149 168 149 149 149 149 149 149 149 149
Measures, unit weight	99/C205 96/C403 99 60/C165 74 28/C258 71 65 94/C213 94/C213 30/C431 90 95 54 96 15 13 82 70/174140/ 04 94. 65 80	146 168 172 139 164 148 164 149 149 149 149 149 168 147 149 168 147 170 165 141 149 168 149 149 149 149 149 149 149 149
Microscope, crack detection       C3         Mixers, laboratory       C1         Mobile laboratories	99 60/C165 74 28/C258 65 94/C213 30/C431 90 95 54 96 76 13 82 70/174 140/ 04 94 65 80	172 139 175 164 148 150 149 144 145 149 168 147 170 165 141 170 165 141 170 165
Mixers, laboratory.       CI         Mobile laboratories	60/C165 74 28/C258 65 94/C213 94/C213 90 95 95 96 96 76 15 13 82 70/174 140/ 04 94 65 80	139 175 164 148 150 149 144 145 144 145 145 147 170 165 141 170 162 141
Mobile laboratories          Moisturemeter, surveymaster       C3         Moulds for concrete specimens       C2         Needle Vibrators, poker       C2         Oil, demoulding moulds       C2         Penetrometers       C1         Permeability apparatus       C4         Plasticity meter       C1         Porosimeters       C1         Profometer, metal detector       C3         Pull-out tester       C3         Ram, rapid analysis machine       C2         Resistivity meter       C4         Schmidt test hammers       C3         Self compacting concrete       C1         Shrinkage of concrete       C3         Simrup apparatus       C1         Slump flow table       C1         Software, compression tests       C1         Software, flexure tests       C1         Software, tensile splitting       C1         Spray-test, free flow and time flow       C1		175 164 148 150 149 144 145 149 168 163 147 170 165 141 1/96 164 135
Mobile laboratories          Moisturemeter, surveymaster       C3         Moulds for concrete specimens       C2         Needle Vibrators, poker       C2         Oil, demoulding moulds       C2         Penetrometers       C1         Permeability apparatus       C4         Plasticity meter       C1         Porosimeters       C1         Profometer, metal detector       C3         Pull-out tester       C3         Ram, rapid analysis machine       C2         Resistivity meter       C4         Schmidt test hammers       C3         Self compacting concrete       C1         Shrinkage of concrete       C3         Simrup apparatus       C1         Slump flow table       C1         Software, compression tests       C1         Software, flexure tests       C1         Software, tensile splitting       C1         Splinting tensile test devices       C1		175 164 148 150 149 144 145 149 168 163 147 170 165 141 1/96 164 135
Moulds for concrete specimens       C2         Needle Vibrators, poker       C2         Oil, demoulding moulds       C2         Penetrometers       C1         Permeability apparatus       C4         Plasticity meter       C1         Porosimeters       C2         Profometer, metal detector       C3         Pull-out tester       C3         Ram, rapid analysis machine       C2         Resistivity meter       C4         Schmidt test hammers       C3         Self compacting concrete       C1         Servotronic, servocontrolled unit       C1         Shrinkage of concrete       C3         Simrup apparatus       C1         Slump cone       C1         Software, compression tests       C1         Software, flexure tests       C1         Software, tensile splitting       C1         Splitting tensile test devices       C1         Spray-test, free flow and time flow       C1	28/C258 71 65 94/C213 30/C431 90 95 54 96 76 13 82 70/174140/ 04 94. 65 80	148 150 149 144 173 144 145 149 163 141 170 165 141 1/96 164 135
Moulds for concrete specimens       C2         Needle Vibrators, poker       C2         Oil, demoulding moulds       C2         Penetrometers       C1         Permeability apparatus       C4         Plasticity meter       C1         Porosimeters       C1         Porosimeters       C1         Porosimeters       C1         Porosimeters       C1         Porosimeters       C1         Porosimeters       C2         Profometer, metal detector       C3         Pull-out tester       C3         Ram, rapid analysis machine       C2         Resistivity meter       C4         Schmidt test hammers       C3         Self compacting concrete       C1         Servotronic, servocontrolled unit       C1         Shrinkage of concrete       C3         Simrup apparatus       C1         Slump cone       C1         Software, compression tests       C1         Software, flexure tests       C1         Software, tensile splitting       C1         Software, tensile splitting       C1         Splitting tensile test devices       C1         Spray-test, free flow and time flow	28/C258 71 65 94/C213 30/C431 90 95 54 96 76 13 82 70/174140/ 04 94. 65 80	148 150 149 144 173 144 145 149 163 141 170 165 141 1/96 164 135
Needle Vibrators, poker	71 65 94/C213 90 90 95 95 96 76 13 82 70/174 140/ 04 94 65 35 80	150 149 144 173 144 145 145 145 147 170 165 147 170 165 141 1/96 164
Oil, demoulding moulds.       C2         Penetrometers       C1         Permeability apparatus       C4         Plasticity meter       C1         Porosimeters       C1         Porosimeters       C1         Porosimeters       C1         Profometer, metal detector.       C3         Pull-out tester       C3         Ram, rapid analysis machine.       C2         Resistivity meter       C4         Schmidt test hammers       C3         Self compacting concrete       C1         Shrinkage of concrete       C3         Simrup apparatus       C1         Slump cone       C1         Software, compression tests       C1         Software, flexure tests       C1         Software, servonet       C1         Software, tensile splitting       C1         Splitting tensile test devices       C1         Splitting gauges       C3         Surve	65	149 144 173 144 145 145 145 147 170 165 141 1/96 164 135
Penetrometers       CI         Permeability apparatus       C4         Plasticity meter       CI         Porosimeters       CI         Profometer, metal detector       C3         Pull-out tester       C3         Ram, rapid analysis machine       C2         Resistivity meter       C4         Schmidt test hammers       C3         Self compacting concrete       C1         Shrinkage of concrete       C3         Simrup apparatus       C1         Slump flow table       C1         Software, compression tests       C1         Software, servonet       C1         Software, tensile splitting       C1         Splitting tensile test devices       C1         Software, tree flow and time flow       C1         Splitting tensile test devices       C1         Spray-test, free flow and time flow       C1         Strain gauges       C3         Surveymaster, moisturemeter       C3	94/C213 30/C431 90 95 54 96 96 15 13 82 70/174 94 65 35 80	44  73  44  45  47  68  63  47  70  65  41  70  64  135
Permeability apparatus       C4         Plasticity meter       C1         Porosimeters       C1         Prism moulds       C2         Profometer, metal detector.       C3         Pull-out tester       C3         Ram, rapid analysis machine.       C2         Resistivity meter       C4         Schmidt test hammers       C3         Self compacting concrete.       C1         Shrinkage of concrete       C3         Simrup apparatus       C1         Slump cone       C1         Software, compression tests       C1         Software, flexure tests       C1         Software, tensile splitting       C1         Software, tensile splitting       C1         Software, tensile splitting       C1         Splitting tensile test devices       C1         Spray-test, free flow and time flow       C1         Strain gauges       C3         Surveymaster, moisturemeter       C3	30/C431 90 95 96 96 15 13 82 70/174140/ 0494 65 35 80	173 144 145 149 168 163 147 170 165 141 1/96 164 135
Plasticity meter       CI         Porosimeters       CI         Prism moulds       C2         Profometer, metal detector.       C3         Pull-out tester       C3         Ram, rapid analysis machine.       C2         Resistivity meter       C4         Schmidt test hammers       C3         Self compacting concrete.       C1         Shrinkage of concrete       C3         Simrup apparatus       C1         Slump flow table.       C1         Software, compression tests       C1         Software, flexure tests       C1         Software, tensile splitting       C1         Software, tensile splitting       C1         Software, tensile splitting       C1         Splitting tensile test devices       C1         Spray-test, free flow and time flow       C1         Strain gauges       C3         Surveymaster, moisturemeter       C3	90 95 96 15 13 82 70/174140/ 04 94 65 80	44  49  68  63  47  70  65  4   /96  64
Porosimeters       CI         Prism moulds       C2         Profometer, metal detector       C3         Pull-out tester       C3         Ram, rapid analysis machine       C2         Resistivity meter       C4         Schmidt test hammers       C3         Self compacting concrete       C1         Servotronic, servocontrolled unit       C1         Shrinkage of concrete       C3         Simrup apparatus       C1         Slump flow table       C1         Software, compression tests       C1         Software, tensile splitting       C1         Software, tensile splitting       C1         Spray-test, free flow and time flow       C1         Strain gauges       C3         Surveymaster, moisturemeter       C3	95 54 96 76 15 13 82 70/174140/ 04 94 65 80	45  49  68  63  47  70  65  41  /96  64
Prism moulds       C2         Profometer, metal detector.       C3         Pull-out tester       C3         Ram, rapid analysis machine.       C2         Resistivity meter       C4         Schmidt test hammers       C3         Self compacting concrete.       C1         Servotronic, servocontrolled unit.       C1         Shrinkage of concrete.       C3         Simrup apparatus.       C1         Slump cone       C1         Software, compression tests.       C1         Software, flexure tests.       C1         Software, tensile splitting       C1         Software, tensile splitting       C1         Spray-test, free flow and time flow.       C1         Strain gauges.       C3         Surveymaster, moisturemeter.       C3	54 96 15 13 82 70/174 40/ 04	49  68  63  47  70  65  4   /96  64
Profometer, metal detector.       C3         Pull-out tester       C3         Ram, rapid analysis machine.       C2         Resistivity meter       C4         Schmidt test hammers       C3         Self compacting concrete.       C1         Shrinkage of concrete       C3         Simrup apparatus       C1         Slump cone       C1         Software, compression tests       C1         Software, flexure tests       C1         Software, servonet       C1         Software, tensile splitting       C1         Software, tensile splitting       C1         Software, tensile splitting       C1         Software, tensile test devices       C1         Splitting tensile test devices       C1         Splitting tensile test devices       C1         Splitting tensile test devices       C1         Spray-test, free flow and time flow       C1         Strain gauges       C3         Surveymaster, moisturemeter       C3	96 76 15 13 82 82 70/174 140/ 04 94 65	168 163 147 170 165 141 1/96 164
Pull-out tester       C3         Ram, rapid analysis machine.       C2         Resistivity meter       C4         Schmidt test hammers       C3         Self compacting concrete.       C1         Servotronic, servocontrolled unit.       C1         Shrinkage of concrete.       C3         Simrup apparatus.       C1         Slump cone       C1         Software, compression tests.       C1         Software, flexure tests.       C1         Software, servonet.       C1         Software, tensile splitting       C1         Splitting tensile test devices       C1         Splitting tensile test devices       C1         Spray-test, free flow and time flow.       C1         Strain gauges       C3         Surveymaster, moisturemeter       C3	76 15 82 70/174	63  47  70  65  4   /96  64
Ram, rapid analysis machine	15 13 82 70/174140/ 04	47  70  65  4   /96  64
Resistivity meter       C4         Schmidt test hammers       C3         Self compacting concrete       C1         Servotronic, servocontrolled unit       C1         Shrinkage of concrete       C3         Simrup apparatus       C1         Slump cone       C1         Slump flow table       C1         Software, compression tests       C1         Software, flexure tests       C1         Software, servonet       C1         Software, tensile splitting       C1         Splitting tensile test devices       C1         Spray-test, free flow and time flow       C1         Strain gauges       C3         Surveymaster, moisturemeter       C3	13	170 165 141 196 164
Schmidt test hammers       C3         Self compacting concrete       C1         Servotronic, servocontrolled unit       C1         Shrinkage of concrete       C3         Simrup apparatus       C1         Slump cone       C1         Slump flow table       C1         Software, compression tests       C1         Software, flexure tests       C1         Software, servonet       C1         Software, tensile splitting       C1         Software, tensile splitting       C1         Spray-test, free flow and time flow       C1         Strain gauges       C3         Surveymaster, moisturemeter       C3	82	65  4   /96  64  35
Self compacting concrete	70/174	4   /96  64  35
Servotronic, servocontrolled unit	0494 65 35 80	1/96 164 135
Shrinkage of concrete	65 35 80	64  35
Simrup apparatus.       CI         Slump cone       CI         Slump flow table.       CI         Software, compression tests.       CI         Software, flexure tests.       CI         Software, servonet.       CI         Software, tensile splitting.       CI         Software, tensile splitting.       CI         Software, tensile splitting.       CI         Software, tensile splitting.       CI         Spray-test, free flow and time flow.       CI         Strain gauges.       C3         Surveymaster, moisturemeter.       C3	35 80	135
Slump cone       CI         Slump flow table       CI         Software, compression tests       CI         Software, flexure tests       CI         Software, servonet       CI         Software, tensile splitting       CI         Software, tensile splitting       CI         Software, tensile test devices       CI         Spray-test, free flow and time flow       CI         Strain gauges       C3         Surveymaster, moisturemeter       C3	80	
Slump flow table		
Software, compression tests		
Software, flexure tests		
Software, servonet		
Software, tensile splitting		
Splitting tensile test devices	23	96
Spray-test, free flow and time flow CI Strain gauges C3 Surveymaster, moisturemeter	09-12	129
Strain gauges C3 Surveymaster, moisturemeter C3	00	129
Surveymaster, moisturemeter C3	70	4(
	60	163
Table, flow test C2	74	64
	08	147
Table vibrators		
Tanks, curing tests		
Thermometer, recording C3	03	156
Transducers, pressure	16	132
JItrasonic testers	68/0372	166
J-Shape box, confined floeability		
Jnit weight measures		
V-Funnel flow time	71	140
vaporisers, curing roomsC3		
Vébé consistometer	83	11/
Vibrating needles and tables	/ 1/CZOU15U/	10
Vibrating table, Vébé CI	00	144
Walz apparatus	XX	14:
Water permeability testers	20/0425	1/3
Water test set for concrete	30/C435	
Windsor probe C4 Workability meter C1	30/C435 20	

### section **C**



89

### C109

### Cybertronic, digital computerised multi-channel instrument, for the acquisition, visualisation, processing and saving of the test dates.

To upgrade or complete your concrete or mortar compression and flexure testing machine (also from other manufacturers).

CYBERTRONIC CAN MANAGE AND PROCESS THE DATES IN COMPLIANCE WITH THE NEW EN STANDARDS AND THE DIFFERENT STANDARDS (BS, UNI, NF, DIN, ASTM, UNE) FOR THE FOLLOWING TESTS:



THREE CHANNELS CONNECTABLE UP TO THREE DIFFERENT COMPRESSION AND/OR FLEXURE FRAMES.

- VERY HIGH RESOLUTION: UP TO 24 BIT
- BIG PERMANENT FILE UP TO 600 COMPLETE TESTS
- BIG DIMENSIONS GRAPHIC DISPLAY WITH HIGH RESOLUTION: 320 X 240 PIXELS
- TEST SOFTWARE IN CONFORMITY WITH THE NEW STANDARDS EN, UNI, BS, ASTM
- SELECTABLE MEASURING RANGES: kN, Kg, lb, t, Mpa, N/mm2, psi, lb/in2, kg/cm2
- PACE RATE DISPLAY: Mpa/s, N/mm2/s, psi/s, kN/s, kg/cm2/s, kN/s, lb/s, kg/s, t/s
- SELECTABLE LANGUAGES: ITALIAN, ENGLISH, FRENCH, GERMAN, SPANISH, POLISH.
- RS 232 FOR PC CONNECTION AND TWO CENTRONICS FOR PRINTER CONNECTIONS
- SIMPLIFIED FUNCTIONS FOR CALIBRATION THROUGH PC KEYBOARD
- AUTOMATIC LINEARITY GUIDED ALGORITHM WITH VERY HIGH PRECISION (CLASS 0,5 STARTING FROM 10% OF THE MAXIMUM VALUE. ON DEMAND STARTING FROM 1% OF THE MAXIMUM VALUE).





- Acquisition and data processing device piloted by a 32 bit core.
- High resolution Graphic display with big dimensions.
- Operator interface composed by five multi-functions pushbuttons interacting with the different function icons shown on the display near to the relative pushbutton and by one encoder that allows seeing and selecting the different window-menus.
- Big internal memory that can keep more than 600 complete tests.
- Big possibility of use with 3 analogical connection, made to accept sensors, transducers or load cells from 2 mV/V up to 4 mV/V. Cells/strain gages extensometers feeding at 5 V.
- High capacity to treat the analogical signal with A/D converters up to 24 Bits and in some versions up to 524.000 of real resolution points.
- Possibility to print on the incorporated thermal graphic printer (accessory model C127)
- Management of an eventual external laser or inkjet printer (accessory model C128) by means of a parallel port connection (centronics).
- Last generation test firmware in conformity with the last International Standards.
- Simplified calibration function from PC keyboard (with accessory Software UTM2 model C109-10)
- Automatic linearity guided algorithm with very high granted precision not reachable in other ways (Class 0,5) even starting from very low values; starting from 10% and on demand even from 1% of the maximum value.
- Both alphanumerical and graphic visualisation of the test data tracing on the display (picture 8).
- Different programmable safety devices for the machine or the specimen as the possibility to introduce a percentage of the maximum value reached during the text execution, that allows to find the end of the test itself without having to destroy completely the specimen; thermal protection of the motor and different other settable alarms.
- The firmware contains a memory of the mostly used specimens: area, weight, specific weight etc., but can add personalisation for specimens with irregular shapes.
- Expression of the Load Values totally personalised in the following areas: KN, lb, Kg, t
   Mpa, N/mm2, psi, lb/in2, Kg/cm2.
   Mpa/s, N/mm2/s, psi/s, lb/in2/s, Kg/cm2/s, kN/s, lb/s, kg/s, t/s.
- Specimen dimensions in the following measuring ranges: cm, mm, in
- RS232: it allows transferring the data to a PC (by means of MS Hyper-Terminal) or the remote control of Cybertronic digital unit with the complete management of the test data and the processing of graphs and reports by means of the software UTM2. (accessory model C109-10).

Test 24/03/05 09:44	
kn MPa	
-6.6 0.00	
X -25 -20 -15 -10 -5 0 5 10 15 20 25 	
COMPRESSION: TEST RESULTS	
Maximum load : 1880.586 kN	
Strength : 83.582 MPa	V
I 1 1 日本 1000.000	V.005

I • Typical screen of the test with data, icons, function acronyms and indication of the proper application of the pace rate acting on the setting handle of the pressure valve.

Cyber-tronic 24/03/05 09:57	AB
Options Machine File	
kN Test Compression	
Test Flexure	
Test Split Cylin.	
X Specimen Compression	6
-25 -20 -15 Specimen Flexure	
Specimen Split Cylin.	
☑ ि 🕮 🕮 kN 3000.000	
	V.005

2 • Example of the menu selecting the kind of test to be effected following the selected Standard.

Compression	24/03	/05 09:37	65
Options <b>State</b>			
Free space	==		
D1 :	150.00	mm	{颪\
D2 :	150.00	mm	
D3 :	0.00	mm	GT I
D4 :	150.00	mm	
Diameter :	0.00	mm	
Area :	22500.0	mm2	
Weigth :	9.100	kg	
Specific grav.:	2.700	kg/dm3	
			V.005

3 • Test Data Input menu and rapid selections with function icons.

Cyber-tronic 24/03/05 0	9:37
Options Machine File	
Configuration 1	
Configuration 2	00
Configuration 2 0.	00
Calibration 1	1
Calibration 2 15 20 2	5 1 4
Calibration 3	1    💙
Clock	
Language	
🛛 🕅 🕮 kn 3000.000	
	V.005
• Calibration menu up to 3 channels (3 testing frames) with its memo	risation in the file.

.....

### MENU

### Main Menu:

The display shows date and time, currently applied load and single load, latest effected test, controls for the pace rate, controls for rapid commands, status controls showing the configuration in use, analogical channel and eventually activated alarm (picture 1).

### Test execution:

section **C** 

Local Mode : For the setting of a new test, use the controls for rapid commands. The test is effected manually after having entered the necessary parameters (specimen size : mm,in,cm), pace rate (Mpa/s,N/mm2/s,psi/s,lb/in2/s,kg/cm2/s,kN/s,lb/s,kg/s,t/s), test parameters (weight, specific weight, temperature, ageing). (Picture2,3). Once the test is over, the operator can start a new one, can display the graphic load/time (max. applied load and max. single load : Mpa,N/mm2,psi,lb/in2,kg/cm2) or return to the Main Menu.

Remote Mode : thanks to the program UTM2 (Accessory C109-10), the operator can activate from a remote PC, all the functions and controls available on the local unit also including the switching on and off of the machine, test acquisition, automatic data storing and other interesting functions.

### Calibration / Configuration:

The transducer calibration can be carried out either in LOCAL or REMOTE mode :

- setting of the transducer data : min. values, measuring unit: kN, kg, lb, t,
- steps lining : 1/10 to 10/10 of the min. value, check date.
- Print out for machine setting
- Print out for calibration.

In the LOCAL calibration, the operator will check the ram by a direct control of the pump. The step saving operation is manual.

In the REMOTE calibration, the testing machine is controlled by the software UTM2 (accessory C109-10) (picture 5,6,9).

Transducer checking in LOCAL or REMOTE operating mode.

Setting of the measuring unit to be displayed (this unit may be different from the calibration one); setting of the alarm value, activation or deactivation of the alarm.

Complete setting of the machine configuration, starting value for load processing, starting automatic/semiautomatic, specimen touching the upper plate, test stop when reaching a given load value, setting of the dimension parameters. (picture 7).

### Test storing

Weites

The operator can store a max of 600 tests; for every test it is possible to print out the results, to transfer the data by RS232 or to cancel it from the Archive. Furthermore it is also possible to transfer the entire memory or to print the whole content of the archive by RS232.

Calibration	1	24/03	3/0	5 09:33	Cath
Options					
Steps:	Pts. :	Step		1	
0.000	32768	Pts.		32776	
300.000	35225	P.S.		0	
600.000	37682				(m)
900.000	40139				
1200.000	42596				
1500.000	45053				
1800.000	47510				
2100.000	49967				(Ra)
2400.000	52424				
2700.000	54881				
3000.000	57338				
0:10					V.005
Screen showing a calibratio	n with confirmat	ion of the re	ading	lining boints and fi	le saving.

Compression	24/03/05 09:36
Options	300 / 2
24/03/05 08:38	20 °C Days : 28 🚬 🎽
D1 :	150.00 mm (문)
D2 :	150.00 mm 🛛 💙
D3 :	0.00 mm
D4 :	150.00 mm
Diameter :	0.00 mm 🔀 🚬
Area :	22500.0 mm2  { 🕨 🔪
Weigth :	9.100 kg 🛛 🤜
Specific grav.:	2.700 kg/dm3
Pace rate :	0.500 MPa/s
Maximum load :	2199.756 kN
Strength :	97.767 MPa

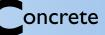
7 • Configuration of the test profile on channel 1 with calibration 1



8 • Graphic representation of the load/time behaviour on the test effected.

Configuration 1	24/03/05	08:45	
	51.01		
Analog channel :			A L
	24/03/05		$\{L_{x}\}$
Capacity :	3000.000		
Calibration unit:	kN		
Display unit :	kN		
	10		
Alarm 🗹:	3030.000	kN	
	0.0		
Start processing:	60.000	kN	(RA)
Touch points :			(4) A
Stop machine at :			
System unit :	MPa-MPa/s		
			V.005

when the compression machine will automatically stop and release the oil pressure interrupting the test.





### erial communication

The serial port RS232 allows transferring of data at the end of every day, managing the file and the remote control from a PC thanks to the program UTM2 (accessory C109-10).

Power supply : 220-240V IF 50Hz 70W Dimensions: 240x160x380 mm Weight: 8 kg.

11/11/2003		RAPPOR	TO DI PROV	/A			UNI 6135	
Dati			Provetta					
Data :	11/11/2003		Tipo :		Cilindro			
Richiesta n° ;	2003		Diametro		150	mm		
Certificato nº :	111103		Sezione :		17662,5	mm <sup>a</sup>		
Committente :	Matest s.r.I. Treviolo (BG)							
Impresa :	Matest s.r.l.	Treviolo (BG)						
Descrizione opera :	Matest s.r.l.	Treviolo (BG)						
Direzione lavori :	Matest s r.l.	Treviolo (BG)						
Luogo del prelievo :	Matest s.r.l.	Trevialo (BG)						
Campione :	Matest s.r.l. Treviolo (BG)		Matest s.r.I. Treviolo (BG)					
Pisultati								
Dimensione nominale :		đ	150	mm				
Lunghezza della linea d	i contatto :	L	300	mm				
Sezione di carico :		5	17682,5	mm <sup>2</sup>				
Carico di rottura :		F	63,24	kN				
Resistenza a trazione i	diraits :	fct	0,895	Mener	a			

C109-12 Example of test report of a tensile splitting test on a concrete cylinder 150x300 mm.

### ACCESSORIES:



C109-10 SOFTWARE UTM2 (Universal Testing Machine 2). Developed for the managing and the remote control of the MATEST Testing machines from a PC. License for COMPRESSION tests on concrete. Standards: EN 12390-3, EN 679, UNI 6686, 6132, BS 1881, UNE 83304, DIN 51220, ASTM C39, NF P18-411, etc.



**C109-II** SOFTWARE UTM2 (Universal Testing Machine 2). Developed for the managing and the remote control of the MATEST Testing machines from a PC. License for FLEXURE tests on concrete. Standards: EN 12390-5, UNI 6133, BS 1881, NF P18-407, ASTM C78, C293

C109-12 SOFTWARE UTM2 (Universal Testing Machine 2).




Developed for the managing and the remote control of the MATEST Testing machines from a PC. License for TENSILE SPLITTING on cylinders and cubes. Standards : EN 12390-6, EN 1338, UNI 6135.

For more info about features and general applications of UTM2 read page 14

- C127 Graphic printer on thermo paper on board
- **C127-II** Thermo paper roll for C127 printer. Pack of 10 rolls.
- H009-01 Personal Computer complete of LCD 17" display, keyboard, mouse, connection cables. The supply also including the installation of purchased Software.





C109-10 Example of a compression test report on a concrete cube specimen 150 mm. side.

C128

### H009-02

Software for on line technical support. It allows the technical support to the customer without physical intervention of an After Sale specialist, and to use the machine

on line for calibrations or other support activities.

C128

Table printer- size A4.

### **PRESSURE TRANSDUCER**

To be used with the Cybertronic mod. C 109, it is supplied complete of connection cable and calibration certificate. Available models: see page 132



93

C116

### C109-03

### "HYDROTRONIC"

Stand alone control console. Connected to a load frame, it provides tests throughout all phases: data acquisition, display, processing, saving of the test dates, software for the print out of results and certificate.

To upgrade or complete your concrete or mortar compression and flexure testing machine (even not manufactured by Matest).

The "Hydrotronic" control console if formed by:



Cybertronic, digital computerised multi-channel instrument (technical data: see pag. 90) Hydraulic motorized pumping unit with speed selector

(technical data: see pag. 100 and 132)

Holding frame, complete with hydraulic flexible hose, connector, accessories.

### C109-04

### "HYDROTRONIC" for TWO FRAMES

Similar to mod. C109-03, but provided with an hydraulic valve, to control alternatively TWO FRAMES of testing machines.

C109-03



### ACCESSORIES:

**C127** Graphic printer on thermo paper, on board.

SOFTWARE UTM NET (Universal Testing Machine Network)



JEV

For the managing and the remote control through PC of the testing machine.

### Models:

- C109-10 License for Compression tests on concrete. Standards: EN 12390-3, EN 679 / BS 1881 / ASTM C39 UNE 83304 / NF P18-411
- C109-11 License for Flexure tests on concrete. Standards: EN 12390-5 / ASTM C78, C293 / BS 1881 NF P18-407
- C109-12 License for Tensile Splitting tests on cylinders, cubes and concrete blocks. Standards: EN 12390-6, EN 1338 / UNI 6135
- E163 License for Compression tests on mortar. Standards: EN 196-1 / ASTM C109
- EI64 License for Flexure tests on mortar. Standards: EN 196-1 / ASTM C348



### C104

"Servotronic" Servo-controlled control unit to provide fully automatic tests throughout all phases : data acquisition, display, processing, included the pace rate adjustment and software for the print out of results and certificate.

**To Upgrade or complete your Compression or Flexure Testing Machine** (even not manufactured by **Matest**).

SERVOTRONIC CAN PERFORM AUTOMATICALLY AND IN ACCORDANCE WITH THE NEW EN STANDARDS AND WITH THE VARIOUS INTERNATIONAL STANDARDS (BS, ASTM, UNI, DIN, NF, UNE) THE FOLLOWING TESTS:



For each one of the above listed tests, the unit will automatically perform the complete test cycle :

- RAPID APPROACHING, TOUCHING ON AND BREAKING OF THE SPECIMEN UNDER DIRECT PUMP CONTROL.
- TARE
- CHECKING OF THE PACE RATE BY A CONTROLLING DEVICE THAT CAN BE PID PROGRAMMED ON THE STEP ACTUATOR. THE DEVICE ALSO ALLOWS TO EXECUTE THE TEST MANUALLY BY ACTING ON THE CONTROL BUTTON FOR THE DIRECT CONTROL OF THE STEP MOTOR
- CONTINUE LOAD DISPLAY
- BREAKING LOAD DETECTION
- ELABORATION OF THE SPECIFIC RESISTANCE VALUE.
- GRAPHIC ELABORATION DIRECTLY ON THE DISPLAY.

At the end of the test, the appliance gets ready for a new one.

### SERVOTRONIC general features:

The control unit includes :

- motor
- hydraulic unit,
- multi-channel computerised digital device "CYBERTRONIC" (mod. C109 technical info. : see previous pages).

Fully automatic test performance; the whole process is subdivided in various menu to grant an user friendly software.

### Hydraulic Unit

Composed of a multi-piston electric pump with variable output and controlled by a micro-processor.

A quiet and reliable system also for continuous and consistent testing.

All parts easily accessible for servicing.

Power supply : 220-240V IF50Hz 750W Dimensions : 470x530x h 1260 mm Weight 60 kg.

### C104-01

### « SERVOTRONIC FOR TWO FRAMES »


Servo-controlled control unit, similar to mod. C104, but provided with an hydraulic three ways valve, in order to control, alternatively, TWO FRAMES of testing machines.



### C104-02

« SERVOTRONIC THREE FRAMES »

Servo-controlled control unit, similar to mod. C104, but provided with an hydraulic four ways valve, in order to control, alternatively, THREE FRAMES of testing machines.



Personalisation of the working parameters of the machine in the advanced configuration menu protected by a password and restricted to the service engineers. 95

FLESSIONE	
Gruppo. 20 Codice. 2 Data.23/10/2002 17:27Temperatura D1. 100.0mm D2. 100.0mm D3. 700.0mm D4. 0.0mm Diametro. 0.0mm Area. 10000.	
Peso. 8,3kg Peso specifico. 0.0kg/dm3 Giorni. 28 Gradiente. 0.500MPa/s Car. max. 354.100kN Res. 247.86MPa	A Print
Res. 247.86MPa 🛛 🔍	>>> -/

Screen showing the data of a flexure test.

BRASILIANA
Gruppo. 30 Codice. 1 Data.23/10/2002 17:14Temperatura.20°C D1. 0.0mm D2. 100.0mm D3. 600.0mm D4. 0.0mm Diametro. 160.0mm Area. 20106.2mm2 Peso. 8.3kg Peso specifico. 0.0kg/dm3 Giorni. 28 Gradiente. 0.300MPa/s Car. max. 300.010kN Res. 0.00MPa
Conferma -

Screen showing the data of a tensile splitting test following the Standards UNI 6135.



Menu of a test starting with automatic execution.

### ACCESSORIES:



SOFTWARE UTM2 (Universal Testing Machine 2). "SERVONET" license developed for the managing and the remote control of the Testing machines from a PC. The Software for COMPRESSION and FLEXURE tests on concrete and mortar specimens are also included in this license. Standards: EN 12390, EN 196, EN 679, UNI 6686,6132,6133,BS,ASTM, DIN, NF, UNE, etc.



C109-12 SOFTWARE UTM2 (Universal Testing Machine 2). License for TENSILE SPLITTING tests on concrete cylinders and cubes. Standards: EN 12390-6, EN 1338, UNI 6135.



SOFTWARE UTM2 (Universal Testing Machine 2). License for the SECANT COMPRESSION ELASTIC MODULUS ON CONCRETE complete with Hardware implementation. Standards : UNI 6556, ASTM C469, ISO 6784, DIN 1048.

For more info abt. features and general applications of UTM2 read page 14

- C109-08 Expansion board 4 channels (total of 7 channels)
- CI27 Graphic printer on thermo paper on board
- C127-11 Thermo paper roll for C127 printer. Pack of 10 rolls.
- **H009-01** Personal Computer complete of LCD 17" display, keyboard, mouse, connection cables. The supply also including the installation of purchased Software.

### H009-02

Software for on line technical support . It allows the technical support to the customer without physical intervention of an After Sale specialist, and to use the machine on line for calibrations and other support activities.

C128 Table printer- size A4 for test graphic or certificate print out .

To be used with the Servotronic mod. C 104, it

is supplied complete of connection cable

and calibration certificate.

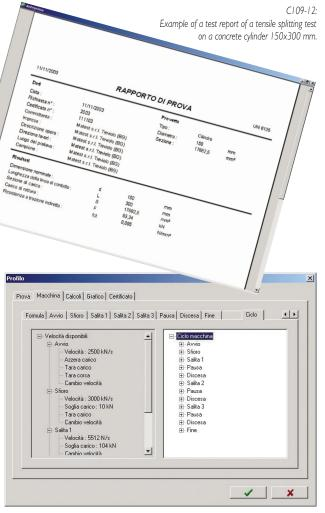
Available models: see page 132



C116



Servotronic C104 connected to a PC H009-01 with "Servonet" Licence C123 for the managing and the remote control of the test throughout all the phases.



C125: Personalisation and composition of a test profile.

280.0

CARITEST

C125 + C087-01 + H009-01

JEV

### Determination of the secant compression ELASTIC MODULUS on concrete System:Automatic with pace rate control also when releasing the load

STANDARDS: UNI 6556 - ASTM C469 - ISO 6784 - DIN 1048

It can be used with a MATEST testing machine to be selected among the Servotronic models (ref. C104).

The appliance includes:

### • Hydraulic system

C125

It is an hydraulic installation and has a high performance valve directly controlled by the digital unit that grants the automatic control of the pace rate increasing the load, keeps a certain load and than **controls the pace rate decreasing the load**.

The setting of the pace rate is made by a very sensitive valve controlled by a step by step motor and it allows a micrometric action on the pace rate granting excellent results.

A laser position detector allows a rapid positioning of the piston. This grants a touching sensitivity of test starting of about 0,1 per thousand of the maximum capacity.

### • Electronic measuring system

The high performance control and data processing unit controlled by a 32 bit microprocessor, can manage up to 4 high resolution channels for the control of load cells or transducers with strain gages bridge and other 4 channels for the management of the signals coming from single use extensometers (strain gauges). The unit contains two Analogical/Digital last generation converters with 24 bits resolution. The system processes the signals coming from the load cells and from the extensometers giving all

material testing solutions



Screen during a test and marker indicating any change.

LUGU · DI

Load - Di Formula -

Formula -

oad - St oad - Di

ormula · rmula ·

reshold :

Load - St

pinter :

the results required for a further processing on the Personal Computer following the most updated International Standards for this application.

The single use extensometers

available in different dimensions must be interfaced using a specific module that makes the automatic calibration of the zero and of the measuring range after a special thermal compensation. This grants a five times better precision than the one required by the Standards.

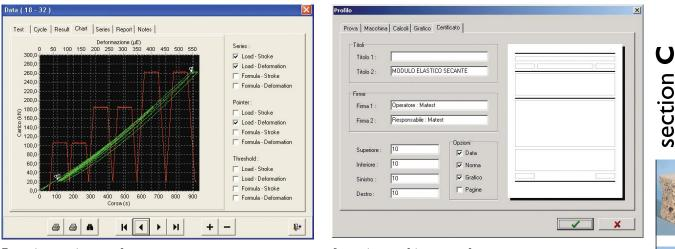
HIN

• Data acquisition and processing software UTM2 (for feature and general applications of the UTM2 see page 14) with License for Elastic Modulus on Concrete.

The software has been developed on the working line of the already known software UTM-2 (windows menu). It contains the profiles of the main Standards used, but the user can modify as he likes and personalise the test profile, that will be effected in a completely automatic way by the testing machine.



The user can introduce a list of data concerning the specimen that will be tested and the kind of test that he wants to make: shape of the specimen (cylinder-cube-block), dimensions, age of the specimen, average expected breaking value, etc... The appliance allows verifying the proper reading of the extensometers and, if everything is within the expected tolerances, it manages the average deformation value read by the transducers and processed by the digital unit, than it transmits by means of the serial communication port (RS232) to a Personal Computer, that can be already by the end user or supplied separately all the data of the test. These data will be processed by the software and transformed in a graph load/deformation and load/time, following the International Standards.



Test with two cycles as confirmation.

Personalisation of the test certificate.

The software gives the possibility to print on a standard printer a test certificate reporting all the data concerning the test and the specimen and the graph of the test.

- Extensometer-Digital unit kit, suitable to make tests on prisms and cylinders.
- Package of 10 extensometers (strain gages) single use (to be chosen among models from C125-10 to C125-13)
- Kit for the applications of extensometers composed by glue, welder, solder, cleaning liquid, accessories, everything in its transportable case.

### ACCESSORIES:

C125-01 Software to make Elastic Modulus tests on rocks. Standards: ASTM D3148, D2938, D5407, D2264, UNI 9724-8 – ISRM.

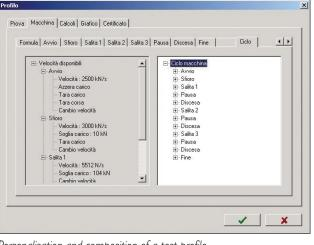
### SPARE PARTS:

Electric single use extensometers, pack of 10 pieces. Available models:

- C125-10 Electric extensometer, base length 10 mm.
- C125-II Electric extensometer, base length 20 mm.
- C125-12 Electric extensometer, base length 30 mm.
- C125-13 Electric extensometer, base length 60 mm.

CI25-I6	Welder
CI25-I7	Glue
C125-18	Cleaning liquid
C125-19	Solder

Prova Macchina Calcoli Grafico Certificato UNI EN ISO 604 CNR 10009 ASTM D 1833 ISO 10113 ISO 10275 CNR N.134 UNI 6556 ISO 67 4 + Calcola Simbolo Unità Rapporto Unità Parametro 🔽 Deformazione unitaria base ε0 Deformazione unitaria superiore ei kN/mm² 1000 ✓ Tensione base 0 MPa ✓ Tensione superiore kN/mm² 1000 MPa loi G Modulo elastico a compre kN/mm² 1000 MPa -× × Selection of a test profile (UNI 6556)



Personalisation and composition of a test profile.

oncrete

### **COMPRESSION TESTING MACHINES**

Two basic desing are available:

 MACHINES WITH FOUR COLUMNS PRESTRESSED FRAME STANDARDS: UNI 6686, 1, 2 - ASTM C39 - BS 1610 NF P18-411

Models described at pag.  $102 \div 112$ 





 MACHINES WITH FOUR COLUMNS HIGH STABILITY AND STIFFNESS FRAME

STANDARDS: EN 12390 - BS 1881 - DIN 51220 - UNI 6686/3 Models described at pag. 113 ÷ 119



### GENERAL DESCRIPTION

The load frame is extremely strong and oversized to grant high rigidity and stability.

The upper head holds the precision lapped ball-seating and the compression platen.

Compression platens are surface hardened HRC 60 and ground.

Design emphasis has been placed on simplicity both of construction and operation so that our machines are rugged, easy to use and maintain, and designed for heavy continue use.

They are designed to conform to International Specifications as: EN, ASTM, AASHTO, BS, NF, DIN, UNI, UNE.

They are available in 1200 kN, 1500 kN, 2000 kN, 3000 kN, 5000 kN capacity, both hand-operated and motorized, at one or two gauges, with electronic digital display measuring system, and with automatic servocontrolled console with microprocessor.

The different versions give the possibility to test cubes, cylinders, blocks. All the machines can be equipped of safety guards.

### Hydraulic system

Piston has large diameter: this allows the hydraulic circuit to work at low pressure with longer life of working components and higher precision in the results.

Piston is ground and lapped, and a packing high quality set of three elements is utilized.

Motorized models foresee a dial device to visualize, pre-select and control the flow allowing an uniform load rate as requested by Standards.

A fast approach ram action device is foreseen to avoid dead times during stroke of the ram.

The manual pump is two stage for fast approach ram action and automatic change for test pressure.



Power pump is multipiston, assuring continuity of delivery. A movement indicator visualizes instant by instant the piston's excursion during the compression test.

A hopper is foreseen avoiding the powder of the broken specimen to enter into the cylinder of the press damaging the packing set. E' prevista inoltre una tramoggia che evita alle scorie e alla polvere del provino rotto di infilarsi nel cilindro della pressa e causare danni alle guarnizioni.

material testing solutions



section

10


### LOAD MEASUREMENT SYSTEMS

### A) GAUGES

The gauges are Bourdon tube type. They are foreseen of max. load pointer, zero adjustment and mirror face to avoid parallax errors.

Low pressure gauge is fully protected from overload by a pressure control device.





- B) "DIGITRONIC", 2 CHANNELS MICROPROCESSOR DIGITAL DISPLAY WITH PRINTER. Alphanumerical LCD display, analogical channels port, RS232 port, CPU card (mod. C108 - technical details: see pag. 97)
- \* C) "CYBERTRONIC", MULTICHANNEL COMPUERIZED DIGITAL DISPLAY UNIT.

Large graphic display with high resolution, digital data acquisition and processing system with "core" 32 bit, over 500.000 points resolution, memory for more than 450 complete tests, Class 0,5.

(mod. C109 - technical details: see pag. 90)



### **Calibration and precision**

All the compression machines are calibrated with high accuracy electronic instruments and they are guaranted in GRADE "A" (max. error  $\leq$  than  $\pm$  1%).

A Calibration Certificate is supplied along with the machine.

# NEW (D)

\* D) "SERVOTRONIC", AUTOMATIC SERVO-CONTROLLED SYSTEM, provides a fully automatic testing through all the phases, including control of load rate, printout results and certificates with software menus. Built in for the automatic Elastic Modulus of concrete to ASTM, ISO, UNI, DIN Standards (mod. C104 - technical details: see pag. 94)

### \* NOTE:

Cybertronic and Servotronic systems can have PC remote control through Software UTM2 (Licences mod. C109-10, C109-11 and CI23. Technical details: see pag. 14)



### TECHNICAL FEATURES OF THE FOUR COLUMNS PRESTRESSED FRAME

(Models described at pag. 103÷112) STANDARDS: UNI 6686, 1 2 - ASTM C39 - BS 1610 - NF P18-411

- Compression platens are hardened 60 HRC and rectified.
- Device to check piston's excursion during test.
- The columns are prestressed to provide a very high rigidity.
- Piston having 50 mm stroke and cylinder are coupled with high quality packing set.
- The tank is foreseen of oil level and oil discharge.
- Dial speed selector to visualize, pre-select and control the oil flow.
- Power pump is multipiston assuring continuity of delivery.
- Fast approach ram device to avoid dead times.
- Ball seating is accurately machined.



102

section **C** 

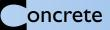


### LOAD MEASURING SYSTEMS:

 a) Dial Gauges dia. 250 mm have mirror face avoiding parallax errors Gauges are fitted with max. load pointer, zero adjustment, damping system

Low pressure gauge is protected from overloads

- b) "DIGITRONIC", two channels microprocessor digital display unit (see pag. 97)
- c) "CYBERTRONIC", multichannel computerized digital display unit (see pag. 90)
- d) "SERVOTRONIC", automatic servo-controlled system (see pag. 94)



section (

103

### COMPRESSION TESTER 1200 KN CAPACITY

To test cylinders up to dia. 160x320 mm and cubes up to 100 mm side

STANDARDS: ASTM C39, C1231 - AASHTO T22 - NF P18-411 - UNE 83304, 7242

### TECHNICAL SPECIFICATIONS:

- Max. vertical daylight: 336 mm
- Compression platens dia. 165 mm
- Gauges dia. 250 mm with specific resistance scales for cylinders dia. 100 150 160 mm
- Gauges divisions: 1200 kN div. 4 kN 600 kN div. 2 kN
- Calibration accuracy: Grade 1.0
- Max. ram travel 55 mm approx.
- Power supply (motorized models): 220-240 V | ph 50 Hz 750 W
- Dimensions: 600x340x1150 mm
- Weight: 350÷400 Kg



Checking screen of channel one calibration status (available on Cybertronic and Servotronic models)





Model Hand Motorized 2 Servotronic L Digitronic Cybertronic Operated Gauge Gauge mod. C108 mod. C109 mod. C104 C011 C012 C013 C014 C015 C016 C017



### ACCESSORIES: (technical details at pag. 128÷133)

- **CIII-02** Distance piece 226 mm high to test cubes 100 mm side
- CIII-03 Distance piece 100 mm high to test cylinders dia. 100x200 and 110x220 mm
- C127 Graphic printer on thermal paper for Cybertronic and Servotronic models
- C109-10 Compression tests Software for Cybertronic model (see pag. 14)
- C123 "Servonet" Software for remote control through PC of Servotronic model (see pag. 14)
- C125 Automatic Elastic Modulus for Servotronic model (see pag. 98)
- **CII9** Fragment guard to CE Directive, polycarbonate sheet
- C121 Safety guards to CE Directive, polycarbonate made, complete with hinges and lock

Additional accessories for specific tests listed at pag. 129÷133

### COMPRESSION TESTER 1500 kN CAPACITY

To test cubes up to 150 mm side and cylinders up to dia. 160x320 mm

STANDARDS: ASTM C39 - AASHTO T22 - UNI 6686, I, 2 - NF P18-411 - BS 1610 - UNE 83304, 7242

### TECHNICAL SPECIFICATIONS:

- Max. vertical daylight: 336 mm
- Compression platens dia. 216 mm
- Gauges dia. 250 mm with specific resistance scales for cubes 150 mm and cylinders dia. 150 and 160 mm
- Gauges divisions: 1500 kN div. 5 kN 600 kN div. 2 kN
  - Hydraulic device to stop the piston's stroke at its max excursion
  - Calibration accuracy: Grade 1.0
  - Max. ram travel 55 mm approx.
  - Power supply (motorized models):
  - 220-240 V | ph 50 Hz 750 W - Dimensions: 630x350x1260 mm
  - Weight: 540÷580 Kg



C040 + C127 + C111

ACCESSORIES: (technical details at pag. 128÷133)

- CIII Distance piece 176 mm high for 150 mm cubes
- CIII-0I Distance pieces 176+50 mm high for 150+100 mm cubes
- CIII-03 Distance piece 100 mm high for cylinders dia. 100x200 and 110x220 mm
- CIII-2I Distance piece 50 mm high
- C127 Graphic printer on thermal paper for Cybertronic and Servotronic models
- C109-10 Compression tests Software for Cybertronic model (see pag. 14)
- C123 "Servonet" Software for remote control through PC of Servotronic model (see pag. 14)
- C125 Automatic Elastic Modulus for Servotronic model (see pag. 98)
- **CI19** Fragment guard to CE Directive, polycarbonate sheet
- C121 Safety guards to CE Directive, polycarbonate made, complete with hinges and lock

Additional accessories for specific tests listed at pag.  $129 \div 133$ 



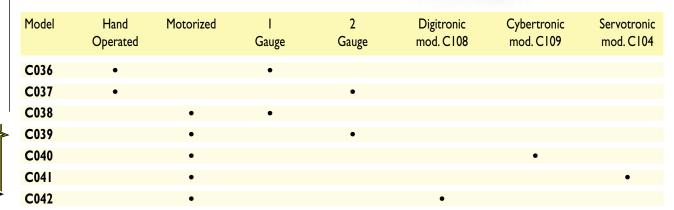
C042 + CIII





C036 + C121

C039 + CIII



section

### COMPRESSION TESTER 2000 KN CAPACITY

To test cubes up to 200 mm side and cylinders up to 280 mm height

STANDARDS: ASTM C39 - AASHTO T22 - UNI 6686, I, 2 - NF P18-411 - BS 1610 - UNE 83304, 7242

Model	Hand Operated	Motorized	l Gauge	2 Gauge	Cybertronic mod. C109	Servotronic mod. C104
C058	•		•			
C058-01	•			•		
C058-02		•	•			
C058-03		•		•		
C058-04		•			•	
C058-05		•				•

section **C** 



TECHNICAL SPECIFICATIONS:

- Max. vertical daylight: 282 mm
- Compression platens dia. 283 mm
- Gauges dia. 250 mm with specific resistance scales for cubes 150 mm and cylinders dia. 150 and 160 mm
- Gauges divisions: 2000 kN div. 5 kN  $\,$  600 kN div. 2 kN
- Hydraulic device to stop the piston's stroke at its max excursion
- Calibration accuracy: Grade 1.0
- Max. ram travel 55 mm approx.
- Power supply (motor models): 220-240 V  $\,$  I ph  $\,$  50 Hz  $\,$  750 W  $\,$
- Dimensions: 690x400x1320 mm
- Weight: 670÷720 Kg

ACCESSORIES: (technical details at pag. 128÷133)

- CIII-26 Distance piece 76 mm high for 200 mm cubes
- CIII-22 Distance pieces 50 mm high

NOTE:

For cubes 200 and 150 mm: C111-26 + C111-22

For cubes 200, 150 and 100 mm: C111-26 + two C111-22

- **C127** Graphic printer on thermal paper for Cybertronic and Servotronic models
- C109-10 Compression tests Software for Cybertronic model (see pag. 14)
- C123 "Servonet" Software for remote control through PC of Servotronic model (see pag. 14)
- CI19 Fragment guard to CE Directive, polycarbonate sheet
- C121 Safety guards to CE Directive, polycarbonate made, complete with hinges and lock

Additional accessories for specific tests listed at pag. 129÷133



C058-04 + C111-26 + C111-22



material testing solutions

### COMPRESSION TESTER 2000 KN CAPACITY

### To test cubes up to 150 mm side and cylinders up to dia. 160x320 mm

STANDARDS: ASTM C39 - AASHTO T22 - UNI 6686, I, 2 - NF P18-411 - BS 1610 - UNE 83304, 7242

	Model	Hand Operated	Motorized	l Gauge	2 Gauge	Digitronic mod. C108	Cybertronic mod. C109	Servotronic mod. C104
	C051	•		•				
	C052	•			•			
)	C053		•	•				
-	C054		•		•			
)	C055		•				•	
j	C056		•					•
)	C057		•			•		

section C



TECHNICAL SPECIFICATIONS:

- Max. vertical daylight: 336 mm
- Compression platens dia. 216 mm
- Gauges dia. 250 mm with specific resistance scales for cubes 150 mm and cylinders dia. 150 and 160 mm
- Gauges divisions: 2000 kN div. 5 kN 600 kN div. 2 kN
- Hydraulic device to stop the piston's stroke at its max excursion
- Calibration accuracy: Grade 1.0
- Max. ram travel 55 mm approx.
- Power supply (motor models): 220-240 V  $\,$  I ph  $\,$  50 Hz  $\,$  750 W  $\,$

15/09/2003 11:09

35.96

3000.000 kN

.....

MPa

- Dimensions: 690x400x1320 mm
- Weight: 650÷700 Kg

809.2

kΝ

e%

🖪 🕲 i 🕥 🖬

ACCESSORIES: (technical details at pag. 128÷133)

- **CIII** Distance piece 176 mm high for 150 mm cubes
- CIII-0I Distance pieces 176+50 mm high for 150+100 mm cubes
- CIII-03 Distance piece 100 mm high for cylinders dia. 100x200 and 110x220 mm
- CIII-21 Distance piece 50 mm high

C055 + C127 + C121

- CII2 Upper and lower compression platens 245x510 mm to test also blocks and cubes 200 mm side
- C127 Graphic printer on thermal paper for Cybertronic and Servotronic models
- C109-10 Compression tests Software for Cybertronic model (see pag. 14)
- C123 "Servonet" Software for remote control through PC of Servotronic model (see pag. 14)
- C125 Automatic Elastic Modulus for Servotronic model (see pag. 98)
- **CI19** Fragment guard to CE Directive, polycarbonate sheet
- C121 Safety guards to CE Directive, polycarbonate made, complete with hinges and lock

Additional accessories for specific tests listed at pag. 129÷133





material testing solutions

C057+ CIII





### COMPRESSION TESTER 3000 KN CAPACITY

### To test cubes up to 200 mm side and cylinders up to dia. 160x320 mm

STANDARDS: ASTM C39 - AASHTO T22 - UNI 6686, I, 2 - NF P18-411 - BS 1610 - UNE 83304, 7242

### TECHNICAL SPECIFICATIONS:

- Max. vertical daylight: 336 mm
- Compression platens dia. 287 mm
- Gauges dia. 250 mm with specific resistance scales for cubes 150 mm and cylinders dia. 150 and 160 mm
- Gauges divisions: 3000 kN div. 10 kN 600 kN div. 2 kN
  - Hydraulic device to stop the piston's stroke at its max excursion
  - Calibration accuracy: Grade 1.0
  - Max. ram travel 55 mm approx.
  - Power supply (motorized models): 220-240 V | ph 50 Hz 750 W
  - Dimensions: 860x470x1450 mm
  - Weight: 1050÷1120 Kg



C070 + C111-05 + C127 + H009-01 + C109-10

- ACCESSORIES: (technical details at pag. 128÷133)
- **CIII-04** Distance piece 126 mm high for 200 mm cubes
- CIII-05 Distance pieces 126+50 mm high for 150+200 mm cubes
- **CIII-06** Distance pieces 126+50+50 mm high for 100+150+200 mm cubes
- CIII-07 Distance pieces 50+50 mm high for cylinders dia. 100x200 and 110x220 mm
- CIII-22 Distance piece 50 mm high
- CII2 Upper and lower compression platens 245x510 mm to test also blocks
- C127 Graphic printer on thermal paper for Cybertronic and Servotronic models
- C109-10 Compression tests Software for Cybertronic model (see pag. 14)
- C123 "Servonet" Software for remote control through PC of Servotronic model (see pag. 14)
- C125 Automatic Elastic Modulus for Servotronic model (see pag. 98)
- **CI19** Fragment guard to CE Directive, polycarbonate sheet
- C121 Safety guards to CE Directive, polycarbonate made, complete with hinges and lock


Additional accessories for specific tests listed at pag. 129÷133



C072 + CIII-05

Model	Hand Operated	Motorized	l Gauge	2 Gauge	Digitronic mod. C108	Cybertronic mod. C109	Servotronic mod. C104
C066	•		•				
C067	•			•			
C068		•	•				
C069		•		•			
C070		•				•	
C071		•					•
C072		•			•		





### COMPRESSION TESTER 2000 KN CAPACITY

112-123 B

### To test blocks max. 500x300 mm, cubes up to 300 mm side and cylinders up to dia. 160x320 mm

STANDARDS: ASTM C39, E447 - AASHTO T22 - UNI 6686, I, 2 - NF P18-411 - BS 1610, 6073 - UNE 83304, 7242 - EN 771/3

### TECHNICAL SPECIFICATIONS:

- Max. vertical daylight: 336 mm
- Compression platens 510x310x76 mm
- Gauges dia. 250 mm with specific resistance scales for cubes 150 mm and cylinders dia. 150 and 160 mm
- Gauges divisions: 2000 kN div. 5 kN 600 kN div. 2 kN
- Hydraulic device to stop the piston's stroke at its max excursion
- Calibration accuracy: Grade 1.0
- Max. ram travel 55 mm approx.
- Power supply (motorized models): 220-240 V | ph 50 Hz 750 W
- Dimensions: 870x600x1400 mm

C077 + C127 + C105 + C111-09


- Weight: 850÷900 Kg

- ACCESSORIES: (technical details at pag. 128÷133)
- CIII-04 Distance piece 126 mm high for 200 mm cubes
- CIII-05 Distance pieces 126+50 mm high for 150+200 mm cubes
- **CIII-06** Distance pieces 126+50+50 mm high for 100+150+200 mm cubes
- CIII-07 Distance pieces 50+50 mm high for cylinders dia. 100x200 and 110x220 mm
- **CIII-22** Distance piece 50 mm high
- **C105** Device with central screw for adjusting the light between the compression platens (see pag. 128)
- C127 Graphic printer on thermal paper for Cybertronic and Servotronic models
- C109-10 Compression tests Software for Cybertronic model (see pag. 14)
- C123 "Servonet" Software for remote control through PC of Servotronic model (see pag. 14)
- C125 Automatic Elastic Modulus for Servotronic model (see pag. 98)
  - C121-01 Safety guards to CE Directive, polycarbonate made, complete with hinges and lock

Additional accessories for specific tests listed at pag.  $129 \div 133$ 



C078 + C105 + C111-09



C079 + C111-09



### COMPRESSION TESTER 3000 KN CAPACITY

To test blocks max. 500x300 mm, cubes up to 300 mm side and cylinders up to dia. 160x320 mm

STANDARDS: ASTM C39, E447 - AASHTO T22 - UNI 6686, I, 2 - NF P18-411 - BS 1610, 6073 - UNE 83304, 7242 - EN 771/3

Model	Hand Operated	Motorized	l Gauge	2 Gauge	Cybertronic mod. C109	Servotronic mod. C104
C079-01	•		•			
C079-02	•			•		
C079-03		•	•			
C079-04		•		•		
C079-05		•			•	
C079-06		•				•

section **C** 

110

TECHNICAL SPECIFICATIONS:

- Max. vertical daylight between platens: 336 mm
- Compression platens: 510 x 310 xh 76 mm
- Gauges dia. 250 mm with specific resistance scales for cubes 150 mm and cylinders dia. 150 and 160 mm
- Gauges divisions: 3000 kN div. 10 kN 600 kN div. 2 kN
- Hydraulic device to stop the piston's stroke at its max excursion
- Calibration accuracy: Grade 1.0
- Max. ram travel 55 mm approx.
- Power supply (motor models): 220-240 V | ph 50 Hz 750 W
- Dimensions: 900x600x1500 mm
- Weight : | 150÷1220 Kg

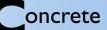


### C079-06 + C111-22

ACCESSORIES: (technical details at pag. 128÷133)

- **CIII-04** Distance piece 126 mm high for 200 mm cubes
- **CIII-05** Distance pieces 126+50 mm high for 150+200 mm cubes
- **C111-06** Distance pieces 126+50+50 mm high for 100+150+200 mm cubes
- CIII-07 Distance pieces 50+50 mm high for cylinders dia. 100x200 and 110x220 mm
- CIII-22 Distance piece 50 mm high
- CIII-29 Distance piece 25 mm high
- CIIO-I3 Lower compression platen dia. 287 xh 51 mm for an easier test on cubes and cylinders
- **C105** Device with central screw for adjusting the light between the compression platens. It requieres slotted distance pieces (see pag. 128 and 133)
- C127 Graphic printer on thermal paper for Cybertronic and Servotronic models
- C109-10 Compression tests Software for Cybertronic model (see pag. 14)
- C123 "Servonet" Software for remote control through PC of Servotronic model (see pag. 14)
- **C121-01** Safety guards to CE Directive, polycarbonate made, complete with hinges and lock

Additional accessories for specific tests listed at pag. 129÷133





### COMPRESSION TESTER 5000 KN CAPACITY

To test cubes up to 300 mm side and cylinders up to dia. 250x500 mm

STANDARDS: BS 1610, 6073 - UNI 6686, 1, 2 - NF P18-411 - ASTM C39, E447 - AASHTO T22 - UNE 83304, 7242

TECHNICAL SPECIFICATIONS:

- Max. vertical daylight: 530 mm
- Compression platens 310x310 mm
- Gauges dia. 250 mm with specific resistance scales for cubes 150 mm and cylinders dia. 150 and 160 mm
- Gauges divisions: 5000 kN div. 15 kN 600 kN div. 2 kN

MATEST

C086-03

4000ms

25

1500

0ms

valvola.

zione min. step.

ione max. step.20000

Personalisation of the working parameters of the machine in the advanced configuration menu, protected by a password and restricted to the service engineers (for Cybertronic and Servotronic models)

do

onferm

- Calibration accuracy: Grade 1.0
- Max. ram travel 60 mm approx.
- Power supply: 220-240 V | ph 50 Hz 750 W
- Dimensions: 1200x900X1900 mm
- Weight: 2800÷2900 Kg

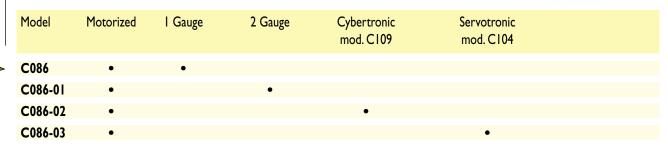
ACCESSORIES: (technical details at pag. 128÷133)

- **C086-10** Distance piece 50 mm high
- C117 Sliding rail carriage for an easy removal of block platen
- **CI12-0I** Upper and lower compression platens 510x310x76 mm to test also blocks
- C127 Graphic printer on thermal paper for Cybertronic and Servotronic models
- C109-10 Compression tests Software for Cybertronic model (see pag. 14)
- C123 "Servonet" Software for remote control through PC of Servotronic model (see pag. 14)
- C125 Automatic Elastic Modulus for Servotronic model (see pag. 98)
- C121-04 Safety guards to CE Directive, polycarbonate made, complete with hinges and lock

Additional accessories for specific tests listed at pag. 129÷133



C086-02 + C086-10



112

section

### TECHNICAL FEATURES OF THE FOUR COLUMNS HIGH STABILITY FRAMES

(Models described at pag. 114÷119) STANDARDS: EN 12390/4, 12350/7 - BS 1881 - UNI 6686,1,2,3 - DIN 51220,51302

- Compression platens are hardened 60 HRC and rectified.
- Device to check piston's excursion during test.
- Hydraulic device to stop automatically the piston's stroke at its max excursion.
- Piston and cylinder are coupled with high quality packing set.
- Dial speed selector to visualize, pre-select and control the oil flow.
- Power pump is multipiston assuring continuity of delivery.
- Fast approach ram device to avoid dead times.
- The ball seating, in oil bath with null end float, is studied and manufactured to grant, during the starting phase of the test, an accurate self-alignment without frictions of the upper compression platen to the specimen. By applying the load, the ball seating assembly locks and keeps the position until the specimen's failure.
- The four columns frame is prestressed on 8 ring nuts and the clamping is obtained and checked by a dynamometric spanner, allowing to get a very high stiffness and stability on all load range and to keep these features in the time.



### LOAD MEASURING SYSTEMS:

 a) Dial Gauges dia. 250 mm have mirror face avoiding parallax errors. Gauges are fitted with max. load pointer, zero adjustment, damping system.

Low pressure gauge is protected from overloads.

- b) "DIGITRONIC", two channels microprocessor digital display unit (see pag. 97)
- c) "CYBERTRONIC", multichannel computerized digital display unit (see pag. 90)
- d) "SERVOTRONIC", automatic servo-controlled system (see pag. 94)



oncrete



### COMPRESSION TESTER 2000 KN CAPACITY HIGH STABILITY FRAME To test cubes up to 200 mm side and cylinders up to dia. 160x320 mm

STANDARDS: EN 12390;4, 12350;7 - BS 1881;115, 1610 - UNI 6686, 1, 2, 3 - NF P18-411 - DIN 51220, 51302 - ASTM C39 AASHTO T22 - UNE 83304, 7242

**TECHNICAL SPECIFICATIONS:** 

- Max. vertical daylight: 336 mm
- Compression platens dia. 287x60 mm
- Gauges dia. 250 mm with specific resistance scales for cubes 150 mm and cylinders dia. 150 and 160 mm
- Gauges divisions: 2000 kN div. 5 kN 600 kN div. 2 kN
- Calibration accuracy: Grade 1.0
- Max. ram travel 60 mm approx.
- Power supply: 220-240 V | ph 50 Hz 750 W
- Dimensions: 690x400x1400 mm
- Weight: 850÷920 Kg



**CIII-I3** Distance pieces 76+50+50 mm high for 150+200 mm cubes

**CIII-I4** Distance pieces 76+3x50 mm high for 100+150+200

CIIO-20 Lower compression platen, hardened and rectified, dia.

C109-10 Compression tests Software for Cybertronic model

the distance piece 50 mm high)

Servotronic model (see pag. 14)

165x50 mm to test cubes 100 mm (as an alternative to

Graphic printer on thermal paper for Cybertronic and

"Servonet" Software for remote control through PC of

mm cubes

CIII-24 Distance piece 50 mm high CIII-25 Distance piece 76 mm high

Servotronic models

(see pag. 14)

C089-04 + C111-13 + H009-01 + C123



C089-02 + C127 + C111-13

Model	Motorized	I Gauge	2 Gauge	Digitronic mod. C108	•	Servotronic mod. C104	
C089	•	•					
C089-01	•		•				
C089-02	•				•		
C089-03	•			•			
C089-04	•					•	
ACCESSOR	ES: (technical de	tails at pag. 128÷	-133)	C125	Automatic Elastic Modulus for Serv	votronic model (see pag. 98)	
CIII-12 [	Distance pieces 7	'6+50 mm high f	for 200 mm cubes	CII9	Fragment guard to CE Directive, polycarbonate sheet		

C121 Safety guards to CE Directive, polycarbonate made, complete with hinges and lock

Additional accessories for specific tests listed at pag. 129÷133





C089-03 + C111-13

C127

C123

section

114

material testing solutions

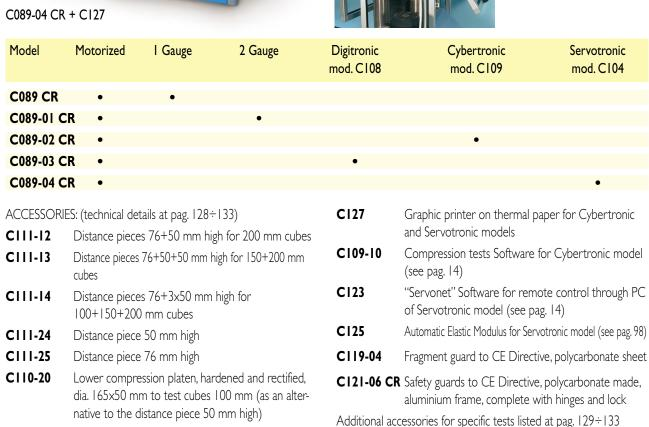
### COMPRESSION TESTING MACHINE 2000 kN CAPACITY HIGH STIFFNESS/STABILITY FRAME "CHROMED COLUMNS" To test cubes up to 200 mm side and cylinders up to dia. 160x320 mm

STANDARDS: EN 12390:4, 12350:7 - BS 1881:115, 1610 - UNI 6686, 1, 2, 3 - NF P18-411 - DIN 51220, 51302 - ASTM C39 AASHTO T22 - UNE 83304, 7242

### TECHNICAL SPECIFICATIONS:

- Chromed columns with chromed nuts
- Max. vertical daylight: 336 mm
- Compression platens dia. 287x60 mm
- Gauges dia. 250 mm with specific resistance scales for cubes
- 150 mm and cylinders dia. 150 and 160 mm
- Gauges divisions: 2000 kN div. 5 kN 600 kN div. 2 kN
- Calibration accuracy: Grade 1.0
- Max. ram travel 60 mm approx.
- Power supply: 220-240 V | ph 50 Hz 750 W
- Dimensions: 690x400x1400 mm
- Weight: 850÷920 Kg





C089-02 CR + C121-06 CR + C111-13

C121-06 CR

DETAIL OF SAFETY GUARDS

-

section

### COMPRESSION TESTER 3000 kN CAPACITY HIGH STABILITY FRAME To test cubes up to 200 mm side and cylinders up to dia. 160x320 mm

STANDARDS: EN 12390:4, 12350:7 - BS 1881:115, 1610 - UNI 6686, 1, 2, 3 - NF P18-411 - DIN 51220, 51302 - ASTM C39 AASHTO T22 - UNE 83304, 7242

TECHNICAL SPECIFICATIONS:

- Max. vertical daylight 336 mm
- Compression platens dia. 287x60 mm
- Gauges dia. 250 mm with specific resistance scales for cubes 150 mm and cylinders dia. 150 and 160 mm
- Gauges divisions: 3000 kN div. 10 kN 600 kN div. 2 kN
- Calibration accuracy: Grade 1.0
- Max. ram travel 60 mm approx.
- Power supply: 220-240 V | ph 50 Hz 750 W
- Dimensions: 750x450x1500 mm
- Weight: 1200÷1250 Kg



Model	Motorized	I Gauge	2 Gauge	Digitronic mod. C108	Cybertronic mod. C109	Servotronic mod. C104
C089-06	•	•				
C089-07	•		•			
C089-08	•				•	
C089-09	•			•		
C089-10	•					•



ACCESSORIES: (technical details at pag. 128÷133)

- **CIII-12** Distance pieces 76+50 mm high for 200 mm cubes
- CIII-I3 Distance pieces 76+50+50 mm high for 150+200 mm cubes
- CIII-I4 Distance pieces 76+3x50 mm high for 100+150+200 mm cubes
- CIII-24 Distance piece 50 mm high
- CIII-25 Distance piece 76 mm high
- CIIO-20 Lower compression platen, hardened and rectified, dia. 165x50 mm to test cubes 100 mm (as an alternative to the distance piece 50 mm high)
- C127 Graphic printer on thermal paper for Cybertronic and Servotronic models
- C109-10 Compression tests Software for Cybertronic model (see pag. 14)
- C123 "Servonet" Software for remote control through PC of Servotronic model (see pag. 14)
- C125 Automatic Elastic Modulus for Servotronic model (see pag. 98)
- **CI19** Fragment guard to CE Directive, polycarbonate sheet
- C121 Safety guards to CE Directive, polycarbonate made, complete with hinges and lock

Additional accessories for specific tests listed at pag. 129÷133

115

section (

oncrete

### COMPRESSION TESTING MACHINE 3000 kN CAPACITY HIGH STIFFNESS/STABILITY FRAME "CHROMED COLUMNS" To test cubes up to 200 mm side and cylinders up to dia. 160x320 mm

STANDARDS: EN 12390:4, 12350:7 - BS 1881:115, 1610 - UNI 6686, 1, 2, 3 - NF P18-411 - DIN 51220, 51302 - ASTM C39 AASHTO T22 - UNE 83304, 7242

TECHNICAL SPECIFICATIONS:

- Chromed columns with chromed nuts
- Max. vertical daylight 336 mm
- Compression platens dia. 287x60 mm
- Gauges dia. 250 mm with specific resistance scales for cubes 150 mm and cylinders dia. 150 and 160 mm
- Gauges divisions: 3000 kN div. 10 kN - 600 kN div. 2 kN
- Calibration accuracy: Grade 1.0
- Max. ram travel 60 mm approx.
- Power supply: 220-240 V | ph 50 Hz 750 W
- Dimensions: 750x450x1500 mm
- Weight: 1200÷1250 Kg



C089-10 CR + C111-13

Model	Motorized	I Gauge	2 Gauge	Digitronic mod. C108	Cybertronic mod. C109	Servotronic mod. C104
C089-06	CR •	•				
C089-07	CR •		•			
C089-08	CR •				•	
C089-09	CR •			•		
C089-10	CR •					•



C089-08 CR + C111-13 + H009-01 + C109-10

ACCESSORIES: (technical details at pag. 128÷133) CIII-12 Distance pieces 76+50 mm high for 200 mm cubes CIII-13 Distance pieces 76+50+50 mm high for 150+200 mm cubes CIII-14 Distance pieces 76+3x50 mm high for 100+150+200 mm cubes CIII-24 Distance piece 50 mm high CIII-25 Distance piece 76 mm high CI10-20 Lower compression platen, hardened and rectified, dia. 165x50 mm to test cubes 100 mm (as an alternative to the distance piece 50 mm high) C127 Graphic printer on thermal paper for Cybertronic and Servotronic models C109-10 Compression tests Software for Cybertronic model (see pag. 14) C123 "Servonet" Software for remote control through PC of Servotronic model (see pag. 14) C125 Automatic Elastic Modulus for Servotronic model (see pag. 98) C119-05 Fragment guard to CE Directive, polycarbonate sheet **C12I-07CR** Safety guards to CE Directive, polycarbonate made, aluminium frame, complete with hinges and lock

Additional accessories for specific tests listed at pag. 129÷133

section

oncrete



### COMPRESSION TESTER 3000 kN CAPACITY HIGH STABILITY FRAME To test blocks max. 500x300 mm, cubes up to 200 mm side and cylinders up to dia. 160x320 mm

STANDARDS: EN 12390:4, 12350:7, 771:3 - BS 1881:115, 1610, 6073 - UNI 6686, 1, 2, 3 - NF P18-411 - DIN 51220, 51302 ASTM C39, E447 - AASHTO T22 - UNE 83304, 7242

### TECHNICAL SPECIFICATIONS:

- Max. vertical daylight to test blocks: 244 mm
- Compression platens for blocks: 510x310x76 mm
- Max. vertical daylight to test cubes and cylinders: 336 mm
- Compression platens to test cubes and cylinders: dia. 287x60 mm
- Gauges dia. 250 mm with specific resistance scales for cubes 150
- mm and cylinders dia. 150 and 160 mm
- Gauges divisions: 3000 kN div. 10 kN 600 kN div. 2 kN
- Calibration accuracy: Grade 1.0
- Max. ram travel 60 mm approx.
- Power supply: 220-240 V | ph 50 Hz 750 W
- Dimensions: 750x520x1500 mm
- Weight: 1350÷1400 Kg



. 000 kN

C117

Start test menu with automatic processing



ACCESSORIES: (technical details at pag. 128÷133)

- **CI17** Sliding rail carriage for an easy removal of block platen
- CIII-12 Distance pieces 76+50 mm high for 200 mm cubes
- **CIII-I3** Distance pieces 76+50+50 mm high for 150+200 mm cubes
- CIII-I4 Distance pieces 76+3x50 mm high for 100+150+200 mm cubes
- CIII-24 Distance piece 50 mm high
- CIII-25 Distance piece 76 mm high
- C127 Graphic printer on thermal paper for Cybertronic and Servotronic models
- C109-10 Compression tests Software for Cybertronic model (see pag. 14)
- C123 "Servonet" Software for remote control through PC of Servotronic model (see pag. 14)
- C125 Automatic Elastic Modulus for Servotronic model (see pag. 98)
- **C121-01** Safety guards to CE Directive, polycarbonate made, complete with hinges and lock

Additional accessories for specific tests listed at pag. 129÷133

Model	Motorized	l Gauge	2 Gauge	Digitronic mod. C108	Cybertronic mod. C109	Servotronic mod. C104
C089-15	•	•				
C089-16	•		•			
C089-17	•				•	
C089-18	•			•		
C089-19	•					•



### COMPRESSION TESTING MACHINE 3000 kN CAPACITY HIGH STIFFNESS/STABILITY FRAME "CHROMED COLUMNS"

### To test blocks max. 500x300 mm, cubes up to 200 mm side and cylinders up to dia. 160x320 mm

STANDARDS: EN 12390:4, 12350:7, 771:3 - BS 1881:115, 1610, 6073 - UNI 6686, 1, 2, 3 - NF P18-411 - DIN 51220, 51302 ASTM C39, E447 - AASHTO T22 - UNE 83304, 7242


### TECHNICAL SPECIFICATIONS:

- Chromed columns with chromed nuts
- Max. vertical daylight to test blocks: 244 mm
- Compression platens for blocks: 510x310x76 mm
- Max. vertical daylight to test cubes and cylinders: 336 mm
- Compression platens to test cubes and cylinders: dia. 287x60 mm
- Gauges dia. 250 mm with specific resistance scales for cubes 150 mm and cylinders dia. 150 and 160 mm
- Gauges divisions: 3000 kN div. 10 kN - 600 kN div. 2 kN
- Calibration accuracy: Grade 1.0
- Max. ram travel 60 mm approx.
- Power supply: 220-240 V I ph 50 Hz 750 W
- Dimensions: 750x520x1500 mm
- Weight: 1350÷1400 Kg

# T22 - UNE 83304, 7242

### ACCESSORIES: (technical details at pag. 128÷133)

- CII7 Sliding rail carriage for an easy removal of block platen
- CIII-12 Distance pieces 76+50 mm high for 200 mm cubes CIII-13 Distance pieces 76+50+50 mm high for 150+200 mm
- cubes



C111-14	Distance pieces 76+3x50 mm high for 100+150+200 mm cubes
CIII-24	Distance piece 50 mm high
C111-25	Distance piece 76 mm high
C127	Graphic printer on thermal paper for Cybertronic and Servotronic models
C109-10	Compression tests Software for Cybertronic model (see pag. 14)
C123	"Servonet" Software for remote control through PC of Servotronic model (see pag. 14)
C125	Automatic Elastic Modulus for Servotronic model (see pag. 98)
C121-09 CR	Safety guards to CE Directive, polycarbonate made, aluminium frame, complete with hinges and lock
Additional acc	essories for specific tests listed at pag. 129÷133

ModelMotorizedI Gauge2 GaugeDigitronic<br/>mod. C108Cybertronic<br/>mod. C109Servotronic<br/>mod. C104C089-15 CR•C089-16 CR•C089-17 CR•C089-18 CR•C089-19 CR•



section

News 4

- Calib



section **C** 



117

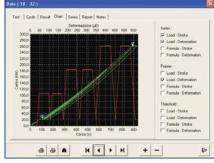
### COMPRESSION TESTER 3000 kN AND 5000 kN CAPACITY

This oversized isostatic high stability stiffness frame grants extreme performances and is the ideal for central and research laboratories for tests on high strength specimens, explosive samples, rock and ceramic samples, etc.

STANDARDS: EN 12390, 12394 – BS 1881 – NF P18-411 – DIN 51220, 51223

TECHNICAL SPECIFICATIONS:

- High stiffness frame: 0,3mm at max. load
- Four chromed columns dia. 150 mm
- (dia. 180 mm for 5000 kN version)
- Compression platens dia. 316  $\times$  60 mm
- Platens hardness : 60 HRC
- Max. vertical daylight: 411 mm
- Light between columns: 321 mm
- Max. ram travel: 100 mm
- Hydraulic pressure: 360Bar at 3000kN (or 5000 kN)
- Ball seating in oil bath with null end float and up to 3° inclination
- Safety guards to CE Directive polycarbonate and aluminium made
- Grade of accuracy "1"
- Frame size 3000 kN: 725 x 710 x h 1570 mm
- Frame size 5000 kN: 750 x 750 x h 1700 mm
- Power supply: 220/240V 1ph 50Hz 750W
- Weight frame 3000 kN: 2500 kg
- Weight frame 5000 kN: 4000 kg



CI 25: Test with two cycles as confirmation





Model	Code	Motorized	Cybertronic mod. C109	Servotronic mod. C104
3000 kN	C087	•	•	
3000 kN	C087-01	•		•
5000 kN	C088	•	•	
5000 kN	C088-01	•		•

ACCESSORIES: (technical details at pag. 128÷133)

- **C087-II** Distance piece 50 mm high
- CI27 Graphic printer on thermal paper for Cybertronic and Servotronic models
- C109-10 Compression tests Software for Cybertronic model (see pag. 14)
- C123 "Servonet" Software for remote control through PC of Servotronic model (see pag. 14)
- C125 Automatic Elastic Modulus for Servotronic model (see pag. 98)

Additional accessories for specific tests listed at pag. 129÷133



section





### FLEXURAL TESTING MACHINES 150 kN CAPACITY

Three basic design are available:

C090 Serie to perform flexural tests on concrete beam specimens having max. dimensions of 150x150x750 mm conforming to the Specifications: EN 12390/5 - UNI 6133 - ASTM C78, C293 AASHTO T97 - BS 1881:118 - UNE 83305 - NF P18-407



120

NEW

C090 SERIE

C091 SERIE

- **C091** Serie with "**open sided frame**" to perform flexural tests on concrete beam specimens having max. dimensions of 200x200x800 mm conforming to the a.m. Specifications, and in addition to perform tests on:
  - Flat blocks (max. width 500 mm) conforming to the BS 6073/I
  - Flagstones and Kerbs conforming to the BS 7263
  - Kerbs conforming to the NF P98-302
  - Any type of beam having max. size 550xh250 mm (lower rollers max. length 1325 mm)
- C093 Serie to perform flexural tests on concrete beam specimens having max. dimensions 200x200x800 mm and to perform tests on any kind of other product with max. dimensions 550xh550 mm (adjustable distance between lower rollers up to max. I 325 mm)

C093 SERIE

All series are proposed in the models: Hand Operated, Motor Operated, Digitronic, Cybertronic, Servotronic. It is also possible, by using suitable accessories, to perform the following tests:

- Compression test on portions of 40.1x40x160 mm mortar prisms broken in flexure conforming to EN 196, DIN 1164 Specifications (compression devices mod. E170, E170-01 see pag. 130)
- Compression tests on 50 mm mortar cubes, conforming to ASTM C109 (Compression device mod. E171 see pag. 130)
- Compression tests on 70 mm mortar cubes, conforming to BS 4550 (Compression device mod. E171-01 see pag. 130)
- Splitting tensile test on cylindrical specimens dia. 100, 150, 160 mm conforming to EN 12390/6 NF P18-408 BS 1881:117 ASTM C496 - UNI 6135 (Device mod. C101-01 - see pag. 129)
- Splitting tensile test on concrete cubes and concrete block pavers, conforming to EN 12390/6, 1338 (Device mod. C103 see pag. 129)



section

12

# FLEXURAL TESTING MACHINE 150 KN CAPACITY

#### To perform flexural tests on concerte beam specimens max. dimensions | 50x | 50x 600 (750) mm

STANDARDS: EN 12390/5 - ASTM C78, C293 - AASHTO T97 - BS 1881:118 - NF P18-407 - UNE 83305 - UNI 6133

Model	Hand Operated	Motorized	Gauge	Digitronic mod. C108	Cybertronic mod. C109	Servotronic mod. C104
C090	•		•			
C090-01		•	•			
C090-02		•			•	
C090-03		•				•
C090-04		•		•		







#### TECHNICAL SPECIFICATIONS:

- Max. vertical daylight between upper/lower rollers: 160 mm
- Rollers dimensions: dia. 40x160 mm
- Complete with 4 adjustable and articulated rollers for two point loading
- Distance between lower rollers adjustable from 100 to 455 mm
- Distance between upper rollers adjustable from 40 to 155 mm
- Possibility to easily place in the centre one upper roller for centre point loading
- Rollers are hardened, casehardened and rectified
- Graduated scales are foreseen to get easy roller's adjustment
- Gauge diameter 250 mm and div. 0.5 kN
- Max. ram travel 50 mm approx.
- Power supply (motorized models): 220-240 V | ph 50 Hz 750 W
- Dimensions: 540x460x960 mm
- Weight: 180÷240 Kg.

- C090-01 ACCESSORIES: (technical details at pag. 128-133)
- CIII-16 Distance piece 50 mm high to test beams 100x100x400 (500) mm
- **CI27** Graphic printer on thermal paper for Cybertronic and Servotronic models
- C109-11 Flexure test Software for Cybertronic model (see pag. 14)
- C123 "Servonet" Software for remote control through PC of Servotronic model (see pag. 14)
- Additional accessories for specific tests listed at pag. 129÷133

Note: Digital models are available (upon request) with lower capacity range (for ex. 0-50 kN) to improve measurements accuracy, or they can be equipped with an additional low capacity range.

# FLEXURAL TESTING MACHINE 150kN CAPACITY "OPEN SIDED FRAME"

NEW To perform flexural tests on concrete beam specimens max. dimensions 200x200x800mm, flat blocks, flagstones, kerbs, tiles, slabs, masonry units, and any type of material having max. size 550x250 mm (lower rollers max. length 1325 mm)

STANDARDS: EN 12390-5, ASTM C78, C293, AASHTO T97, BS1881:118, UNE 83305, NF P18-497, P98-302, UNI 6133

#### **TECHNICAL SPECIFICATIONS:**

- "Open sided frame" for an easy and fast positioning of the specimen between the rollers
- Max. vertical daylight between upper/lower rollers: 260 mm, with possibility to select intermediate daylights positions of 210 and 160 mm
- Rollers dimensions: dia. 30 x 550 mm
- Possibility to easily place in the centre one upper roller for centre point loading
- Graduated scales are foreseen to get easy roller's adjustment
- Gauge diameter 250 mm and div. 0,5 kN
- Ram travel 110mm approx.
- Simple action piston with counterweights to optimise frictions
- Power supply (motorized models): 220-240V |ph 50Hz 750W
- Dimensions: 1400 x 1200 xh 1430 mm
- Weight: 350 kg

THE MACHINE IS SUPPLIED "WITHOUT" UPPER/LOWER ROLLERS GROUP, TO BE ORDERED SEPARATELY (Possibility to choose between two types of rollers-group. See accessories).



C09|-03 + C09|-12 + H009-0| + C123



C091-02 + C127 + C091-12

ACCESSORIES (Technical details at pag 128 - 133)

- **C091-11** ROLLERS GROUP: lower adjustable from 75 to 525 mm and upper adjustable from 75 to 180 mm
- **C091-12** ROLLERS GROUP: lower adjustable from 75 to 1325 mm and upper adjustable from 75 to 575 mm
- **C093-II** Device for flexural tests on clay blocks for flooring. Standard: UNI 9730-3 It consists of two lower bearers dia. 20x300mm and upper square wooden pressure punch.
- C127 Graphic printer on thermal paper for Cybertronic and Servotronic models
- **C109-11** Flexure tests Software for Cybertronic model (see pag. 14)
- C123 "Servonet" software for PC remote control for Servotronic model (see pag. 14)

Additional accessories for specific tests listed at pag. 129 - 133

Note: Digital models are available (upon request) with lower capacity range (for ex. 0-50kN) to improve measurements accuracy, or they can be equipped with an additional low capacity range.

Model	Hand Operated	Motorized	Gauge	Digitronic mod. C108	Cybertronic mod. C109	Servotronic mod. C104
C091	•		•			
C091-01		•	•			
C091-02		•			•	
C091-03		•				•
C091-04		•		•		

section

122

material testing solutions

# UNIVERSAL FLEXURAL AND TRANSVERSE MACHINE 150 KN CAPACITY

To perform flexural tests on concerte beam specimens max. size 200x200x800 mm, flat blocks, flagstones, kerbs, tiles, slabs, masonry units, pipes, and any type of material having max. size 550xh550 mm (lower rollers max. length 1300 mm)

STANDARDS: EN 12390/5 - ASTM C78, C293 - AASHTO T97 BS 1881:118, 6073/1, 7263 - NF P18-407, P98-302 UNE 83305 - UNI 6133

#### **TECHNICAL SPECIFICATIONS:**

- Vertical daylight between upper/lower rollers: max. 825 min. 65 mm adjustable each 76 mm by hand winch with counterweights
- Rollers dimensions: dia. 30x550 mm
- Complete with 4 adjustable and articulated rollers for two point loading
- Distance between lower rollers adjustable from 75 to 1325 mm
- Distance between upper rollers adjustable from 75 to 575 mm
- Possibility to easily place in the centre one upper roller for centre point loading
- Graduated scales are foreseen to get easy roller's adjustment
- Gauge diameter 250 mm and div. 0.5 kN
- Ram travel 110 mm approx.
- Simple action piston with counterweights to optimize frictions
- Power supply (motorized models): 220-240 V | ph 50 Hz 750 W
- Dimensions: 970x1400x2000 mm
- Weight: 800÷850 Kg



oncrete

section

123



ACCESSORIES (Technical details at pag | 28 - | 33)

**C093-II** Device for flexural test on clay blocks for flooring. Standard: UNI 9730-3. It consists of two lower bearers dia. 20x300 mm and

upper square wooden pressure punch

- C127 Graphic printer on thermal paper for Cybertronic and Servotronic models
- **C109-11** Flexure tests Software for Cybertronic model (see pag. 14)
- C123 "Servonet" software for PC remote control for Servotronic model (see pag. 14)


Additional accessories for specific tests listed at pag. 129 - 133

Model	Hand Operated	Motorized	Gauge	Digitronic mod. C108	Cybertronic mod. C109	Servotronic mod. C104
C093	•		•			
C093-01		•	•			
C093-02		•			•	
C093-03		•				•
C093-04		•		•		





124



71,1 kN

74,1 s

C109-11 Flexure: outline of

DRM | ASTMD 1

the Standard calculations

mm²

VAY F T



#### COMBINED TWO FRAMES GROUP FOR:

- COMPRESSION TESTS ON CONCRETE SPECIMENS AND BLOCKS
- FLEXURAL TESTS ON CONCRETE BEAMS
- COMPRESSION TESTS ON MORTAR SPECIMENS
- SLITTING CYLINDER TESTS

Supplied complete with a three-way hydraulic valve, pipes, connectors, accessories.

An hydraulic valve activates alternatively the compression or the flexural frame, by utilizing only one hydraulic pumping unit.

The group is combined according to the specific exigences (technical and economic) of the customer, by choosing the compression unit among our different available models from 1200 kN to 5000 kN capacity. (see pag.  $103 \div 108$ )

The composition of the Universal Group is obtained by:

#### C092

#### Flexural frame 150 kN capacity, (technical

details at pag. 121) complete with dial gauge, used in conjunction with an existing compression testing machine dial gauge reading.

#### C092-01

**Flexural frame 150 kN capacity**, (technical details at pag. 121) complete with pressure transducer, used in conjunction with an existing Digitronic (C108) or Cybertronic (C109) compression machine.

#### C092-02

**Flexural frame 150 kN capacity**, (technical details at pag. 121) used in conjunction with an existing automatic servocontrolled Servotronic (C104) compression machine.









125

section



C05

C092-01



C092-02

This two frames Group offers the considerable advantage to perform compression tests on concrete cube, cylinder and block specimens; flexural tests on concrete beams, and by using suitable accessories, to perform also the following tests:

- Compression on portions of 40.1x40x160 mm mortar broken in flexure conforming to EN 196, DIN 1164 Specifications (Devices mod. E170, E170-01 see pag. 130)
- Compression on 50 mm mortar cubes, conforming to ASTM C109 (Device mod. E171- see pag. 130)
- Compression on 70 mm mortar cubes, conforming to BS 4550 (Device mod. E171-01 see pag. 130)
- Splitting tensile on cylindrical specimens dia. 100, 150, 160 mm conforming to EN 12390/6 NF P18:408 ASTM C496 UNI 6135 BS 1881:117 (Device mod. C101-01 see pag. 129)
- Splitting tensile on concrete cubes and concrete block pavers, conforming to EN 12390/6, 1338 (Device mod. C103 see pag. 129)

#### COMBINED TWO FRAMES GROUP FOR:

- COMPRESSION TESTS ON CONCRETE SPECIMENS AND BLOCKS
- COMPRESSION TEST ON MORTAR SPECIMENS

Supplied complete with a three-way hydraulic valve, pipes, connectors, accessories.

The group is combined according to the specific exigences (technical and economic) of the customer, by choosing the compression

unit among our different available models from 1200 kN to 5000 kN capacity. (see pag.  $103 \div 108$ )

The composition of this group is obtained by:

# capacity. (sr The composition C092-05

#### Compression frame on mortar specimens,

250 kN or 500 kN capacity, (mod. E159 - technical details at pag. 202) complete with pressure transducer used in conjunction with the electronic digital display Digitronic (C108) or Cybertronic (C109) concrete compression machine.

#### C092-06

126

# Compression/Flexural frame on mortar specimens, dual range:

0-250 kN (or 500 kN) for compression tests

0-15 kN for flexure tests (mod. E160 - technical details at pag. 203) complete with two pressure transducers used in conjunction with an electronic digital display Cybertronic (C109) concrete compression machine.

#### C092-07

#### Compression frame on mortar specimens,

250 kN or 500 kN capacity, (mod. E161 - technical details at pag. 203) used in conjunction with an automatic Servotronic (C104) concrete compression machine.



C092-05



C092-07

In addition to the proposed groups, it is possible to compose many other alternative testing groups, with Cybertronic (C109) digital display measuring system or with automatic Servotronic (C104) system; like for ex:

- Group formed by two concrete compression frames with Servotronic system (C104)  $\,$ 



- Group formed by one concrete flexural frame and one mortar compression frame with Cybertronic system (C109)



ų

II

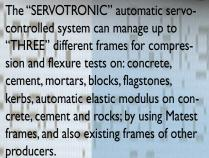
A SOULS BOOK SAU SOULS SOULS SAU SOULS SOULS SAU SOULS SOULS SOULS SAU

antina antin Antina antin Antina anti

10

0.

A BURNESS BURNESS



Test | Cycle | Result Chart | Series | Report | Notes |

-100

-200

280.0 260,0

240,0

220,0 200,0

180,0

MATEST

Deformazione (µE) 100 200 300

400 500 600

+ H

+ \_ 🔽 Loa

▼ Load Г

Г Form Pointer

Form


🔽 Load - Stre I Load • Defc Formula - Stru

Threshold

✓ Load - Stroke Load · Deform Formula - Stroke Formula - Defor Г Г

DULDELASTICOSECA

Our technical department is at your disposal to solve any specific exigence.





127

#### ACCESSORIES AND SPARE PARTS TO COMPRESSION AND FLEXURAL TESTING MACHINES

#### C097\*

**Dual low capacity digital range** (normally 1/3 of the nominal range), fitted on testing machines equipped with digital display measuring unit Digitronic (C104), Cybertronic (C109), or with automatic Servotronic (C104) system.

The operator, in addition to the nominal scale, will have available also a second low range scale, particularly suitable for accurate measurements on specimens of low strength.

#### C097-01\*

section

**Dual low capacity digital range** (recommended range 0-250 kN), complete with **"Appropriate pressure transducer"**, hydraulic installation and cock, fitted on testing machines equipped with digital display measuring unit Digitronic (C108), Cybertronic (C109), or with automatic Servotronic (C104) system.

This solution offers very high accuracy also for measurements of low strength, which is necessary to perform compresson tests on mortar specimens, flexural tests on concrete beams, split cylinder test on cylinder and cube specimens, by utilizing a concrete compression machine.

#### C097-02\*

#### Dual low capacity digital range 0-300 kN,

complete with **"strain gage load cell"**, distance piece, cables, fitted on concrete compression testing machines equipped with digital display measuring system Digitronic (C108), Cybertronic (C109), or with automatic Servotronic (C104) system. This solution eliminates the weights of the piston and lower compression platen, paking set frictions etc., granting very high accuracy (Class 1; max. error within  $\pm$  0,5%) in the measuring range 30÷300 kN.

#### \* NOTE:

The machines with Cybertronic (C109) or Servotronic (C104) system can be equipped of a third measuring scale at the same cost of the second range.






C097-01

C097-02

H009-01 PERSONAL COMPUTER, complete with LCD monitor 17", keyboard, mouse, connection cables.
 It is applicable with all the Matest testing machines with Cybertronic (C109) or Servotronic (C104) system. The PC supply includes the installation and the setting up of the purchased UTM2 Software (see pag. 14)



#### C128

Bench printer, A4 format, for the graphic and test certificate printing, applicable on all Matest testing machines with Cybertronic (C109) or Servotronic (C104) system.



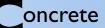
#### C105 Device with central screw

Very practical to adjust the light between the compression platens of a machine, according to the height of the specimen to be tested. Recommended solution for machines equipped with big sized platens.

This device can be foreseen on all models of concrete compression machines.









#### C100\*

Splitting tensile test device, for cylindrical specimens dia. 150x300 mm, 160x320 mm, 6" x 12" STANDARDS: ASTM C496 - NF P18-408 - EN 12390/6 UNI 6135 - BS 1881:117 Weight: 30 Kg

#### C101\*

Splitting tensile test device, same to mod. C100 but to perform tests on cylindrical specimens dia. 100x200 mm, 110x220 mm, 4" x 8" Weight: 15 Kg

#### CI0I-01\*

Splitting tensile test device, for cylindrical specimens from dia. 100x200 mm (4"x8") to dia. 160x320 mm (6"x12"). STANDARDS: ASTM C496 - NF P18-408 - EN 12390/6

UNI 6135 - BS 1881:117

The base is equipped with flat springs centering and keeping in position the specimen.

Two columns with adjustable height sustain the upper plate by two springs.

This item is an alternative solution to mod. CI00 + CI01 Weight: 26 Kg



#### C102\*

Splitting tensile test device, to perform tests on cylindrical specimens dia. 40x80 mm

Weight: | Kg

#### C103\* Splitting tensile test device to perform tests on concrete cube specimens 100 and 150 mm

and on concrete block pavers. STANDARDS: EN 12390/6 - EN 1338 Weight: 26 Kg

\* NOTE: To perform the test, these devices have to be used with a concrete compression machine equipped with a low capacity measuring range (see dual low range, page 128), or with a flexural frame.







#### ACCESSORIES:

#### C100-01

STANDARD: EN 12390-6

Packing strips, hard board made, dimensions 4x10x350 mm to be used for splitting tensile tests with mod. C100, C101, C101-01, C103. Pack of 100 pieces.

#### C100-02

STANDARD: EN 1338 - BS 1881

Packing strips, hard board made, dimensions 4x15x350 mm to be used for splitting tensile tests with mod. C103. Pack of 100 pieces.

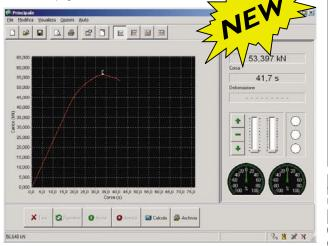
**C109-12** SOFTWARE UTM2 (Universal Testing Machine 2)

Developed for the management and the remote control through PC of Matest testing machines.

Licence for TENSILE SPLITTING TESTS on cylinders, cubes and concrete blocks.

STANDARDS: EN 12390/6, EN 1338 - UNI 6135 Applicable with all the Matest testing machines with Cybertronic (C109) or Servotronic (C104) system.

General description and technical details: see UTM2 page 14



C109-12 Graphic example on Tensile Splitting Test.

#### ACCESSORIES TO COMPRESSION AND FLEXURAL TESTING MACHINES

#### C091-13 Concrete kerbs units

Flexural strength measurements

#### STANDARD: EN 1340:2004

The equipment consists of a steel tamper mounted on a rotating coupling which is fixed to the upper part of the flexural testing machine (to be selected from serie mod. C091 and C093) to apply a flexural strength on three points on the concrete kerb, without any torsional stress.




#### C103-01

**Splitting tensile test device**, to perform tests on concrete blocks having max. dimensions 300 × 500 mm, and for tests on concrete cube specimens 100, 150, 200 mm, concrete block pavers and any type of block and prismatic specimens.

#### STANDARDS: EN 1338, 12390-6

This splitting device is directly fixed on the compression platens of the block testers having 2000kN or 3000kN capacity, as described at pag. 109, 110, 116 of the catalogue.

The compression machine has to be equipped with a dual low capacity measuring range (see dual low range, pag. 128). Weight: 15 kg



#### ACCESSORIES:

#### C100-03

PACKING STRIPS, hard board made, dimensions  $4 \times 15 \times 540$  mm, to be used for splitting tensile tests with the device mod. C103-01. Pack of 100 pieces

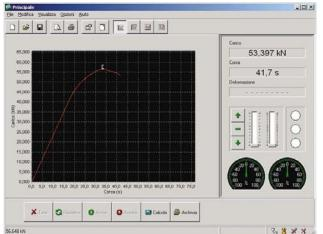
#### **C109-12** SOFTWARE UTM2 (Universal Testing Machine 2)



Developed for the management and the remote control through PC of Matest testing machines. Licence for TENSILE SPLITTING TESTS on cylinders, cubes and concrete blocks.

STANDARDS: EN 12390/6, EN 1338 – UNI 6135 Applicable with all the Matest testing machines with Cybertronic (C109) or Servotronic (C104) system.

General description and technical details: see UTM2 page 14



C109-12 Graphic example on Tensile Splitting Test.

#### CI2I-5I Door stop safety switch

This door locking electric switch if fixed on the front and rear doors of the compression machine as safety device. It cuts off mains and stops the machine when one of the two doors is open. This locking switch can be installed only on compression machines with Cybertronic or Servotronic and equipped with safety guards with hinges and lock to CE Directive (see accessories pag. 131)



section

News 5

#### C106

#### Flexural device for two point and centre point tests on concrete beams | 00x | 00x400 (500) and 150x150x600 (750) mm

STANDARDS: EN 12390/5 - UNI 6133 - NF P18-407 - UNE 83305 ASTM C78, C293 - AASHTO T97 - BS 1881:118 Equipped with two lower rollers, one of them articulated, and two upper rollers for third point tests.

It is possible to place in the centre only one upper roller for centre point tests.

To perform the flexural test, this device has to be used with a

To per concre range EI70 concrete compression machine foreseen of low capacity measuring range (mod. C097-01 - suggested range 0-100 kN) Weight 27 Kg

Weight: Kg. 12

130

U

#### **Compression device to test mortar** prisms 40,1x40x160 mm broken in flexure

STANDARDS: EN 196/1- ASTM C349 - NF P15-451 To be used with a concrete compression machine foreseen of low capacity measuring range (mod. C097-01) or with a flexural frame. Dimensions: dia. 153xh182 mm



#### E170-01

#### **Compression device to test mortar** prisms 40,1x40x160 mm broken in flexure STANDARD: DIN 1164

Identical to mod. E170, except the platens having 40x62,5 mm size (instead of 40x40 mm) as requested by DIN.





#### E171 **Compression device to test mortar cube** specimens 50 mm (2")

STANDARD: ASTM C109

It is possible to test also cylindrical specimens dia. 50xh50 mm. To be used with a concrete compression machine foreseen of low capacity measuring range (mod. C097-01) or with a flexural frame. Weight: 12 Kg



#### E171-01

#### Compression device to test mortar cube specimens 70,7 mm

STANDARD: BS 4550

It is possible to test also cylindrical specimens dia. 70x70 mm. To be used with a concrete compression machine foreseen of low capacity measuring range (mod. C097-01) or with a flexural frame. Weight: 12 Kg





#### Auto-centering device

For cubes 100 and 150 mm side and cylinders dia. 100 and 150 mm. The lower compression platen of the testing machine is marked with a serie of concentric circles to facilitate the correct centering of the specimens. However to grant a rapid and accurate centering of concrete cube and cylinder specimens, this "Auto-Centering" device is recommended.

#### MODELS:

#### C107

Auto-Centering Device, to be used with compression machine having platen dia. 216 mm (1500 and 2000 kN)

#### C107-01

Auto-Centering Device, to be used with compression machine having platen dia. 287 mm (3000 kN and high stability machines)



#### Safety guards to CEE/89/392 Directive, manufactured from

highly resistant transparent polycarbonate material, complete with hinges and lock.

The guards are both on front back and lateral side.

#### MODELS:

**C121** For "four columns" machine

#### C121-01

For "four columns" machine equipped with large sized platens for blocks

#### CI2I-02

For "enbloc frame" machine 2000 kN



- section
- C121-03 For "enbloc frame" machine 2000 kN equipped with large sized platens for blocks
- C121-04 For the 5000 kN capacity machine

**Fragment guards** to 89/392/CEE Directive, manufactured from highly resistant transparent polycarbonate material. The guards are both on front, back and lateral side and are easily/quickly fixed to the machine with hooks.

MODELS:

**CI19** For "four columns" machine

**CII9-02** For "enbloc" machine



#### C126

**Bench**, used to hold the compression (or flexural) testing frame, to set the machine at a proper height for its utilization. Alternative solution to a concrete holding base.

Made from heavy welded steel.

When ordering, please specify the model of testing machine the bench is to be designed.

Weight: 55 Kg. approx.



**Packing set**, at three elements, for piston/cylinder coupling MODELS:

CII9

- C122 For compression machine 1200 kN capacity
- **C122-01** For compression machine 1500 kN capacity
- **C122-02** For compression machine 2000 kN capacity
- C122-03 For compression machine 3000 kN capacity
- C122-04 For flexure machine 150 kN capacity
- C122-05 Packing set for the hand-operated pump of testing machines.





# 132

accessories and connectors. Spare part for compression and flexure machines. Weight: 20 Kg

#### C114

**Pumping unit, motorized**, complete with tank, speed selector, hydraulic cock, accessories and connectors. Spare part for compression and flexure machines. Hydraulic pressure: 0 ÷ 700 Bar Oil supply from 0,05 to 0,7 litre/min. Power supply: 220-240V Iph 50 Hz 750 W Weight: 40 Kg

Pumping unit, hand operated, complete with tank,

#### C114-01

**Pumping unit, motorized**, identical to mod. CI14, but equipped also of a three way hydraulic valve to activate, alternatively, two testing frames. Supplied complete.

#### C118

**Gauge**, dia. 250 mm foreseen for max. load pointer, zero adjustment and mirror face. Spare part for compression and flexure machines.

Supplied pre-calibrated with calibration certificate.

When ordering please specify machine type and gauge range.



# **NEIG**

#### C115

**Three-way hydraulic valve** to activate two testing frames by using the same pumping unit.

#### Pressure transducer

Used in conjunction with Digitronic (C108), or Cybertronic (C109) or Servotronic (C104). Supplied pre-calibrated with calibration certificate. Nominal sensitivity: 2 mV/V. Accuracy:  $\pm$  0,5%

#### AVAILABLE MODELS:

- CII6-01 Pressure Transducer range: 0 10 bar
- CII6-02 Pressure Transducer range: 0 20 bar
- CII6-03 Pressure Transducer range: 0 35 bar
- CII6-04 Pressure Transducer range: 0 50 bar
- CII6-05 Pressure Transducer range: 0 100 bar
- CII6-06 Pressure Transducer range: 0 200 bar
- CII6-07 Pressure Transducer range: 0 350 bar
- **CII6-08** Pressure Transducer range: 0 500 bar
- CII6-09 Pressure Transducer range: 0 700 bar



#### **Compression platens**

Surface hardened HRC 60 and ground.

MODELS:

- CIIO Upper compression platen dia. 165 mm for 1200 kN machine
- CIIO-II Lower compression platen dia. 165 mm for 1200 kN machine
- CIIO-OI Upper compression platen dia. 216 mm for 1500 kN and 2000 kN machine
- C110-12 Lower compression platen dia. 216 mm for 1500 kN and 2000 kN machine
- CIIO-02 Upper compression platen dia. 287 mm for 3000 kN machine
- CIIO-I3 Lower compression platen dia. 287 mm for 3000 kN machine
- CIIO-03 Upper compression platen dia. 287x60 mm complete with ball seating for 2000 kN and 3000 kN high stability machines
- C110-14 Lower compression platen dia. 287x60 mm for 2000 kN and 3000 kN high stability machines
- CII2 Set of upper and lower compression platens 245x510x55 mm for tests on blocks
- CII2-0I Set of upper and lower compression platens 310x510x76 mm for test on blocks

#### **Distance pieces**

Used to reduce the vertical clearance between the compression platens, according to the height of the specimen to be tested, so to avoid the ram to make its max. excursion (approx. 50-55 mm) without having compressed the specimen.

The distance pieces are placed between the ram and the lower compression platen.

#### MODELS:

Distance piece dia. 140 mm for 1200-1500-2000kN machines (mod. C011 to C065):

- CIII 176mm high for 150 mm cubes (only for 1500kN and 2000kN machines)
- CIII-02 226 mm high for 100 mm cubes
- CIII-03 100 mm high for cylinders dia. 100x200 and 110x220 mm
- CIII-20 126 mm high
- CIII-2I 50 mm high
- **CIII-0I** Two 176+50 mm high (CIII + CIII-21) for 100, 150 mm cubes

Distance piece dia. 200 mm for 2000kN blocks and 3000kN machines:

- CIII-04 126 mm high for 200 mm cubes
- CIII-22 50 mm high
- **CIII-05** Two 126+50 mm high (CIII-04 + CIII-22) for 100, 150 mm cubes
- **CIII-06** Three 126+50+50 mm high (CIII-04 + 2xCIII-22 ) for 100, 150, 200 mm cubes
- **CIII-07** Two 50+50 mm high (2 x CIII-22) for cyl. dia. 100x200 and 110x220 mm

Distance piece dia. 200mm, Slotted, for central screw machines:

- CIII-08 126 mm high for 200 mm cubes
- **CIII-23** 50 mm high
- **CIII-09** Two 126+50 mm high (CIII-08 + CIII-23) for 150, 200 mm cubes
- **CIII-I0** Three 126+50+50 mm high (CIII-08 + 2xCIII-23) for 100, 150, 200 mm cubes
- CIII-II Two 50+50 mm high (2 x CIII-23) for cyl. dia. 100x200 and 110x220 mm

Distance piece dia. 210mm for high stability frames:

- CIII-24 50mm high
- CIII-25 76mm high
- CIII-12 Two 76+50mm high (CIII-24+CIII-25) for 200mm cubes
- CIII-I3 Three 76+50+50mm high (CIII-25 + 2xCIII-24) for 150, 200mm cubes
- **CIII-I4** Four 76 + 3x50mm high (CIII-25 + 3xCIII-24) for 100, 150, 200mm cubes
- **CIII-I5** Two 50+50mm high (2 x CIII-24) for cyl. dia. 100x200 and 110x220mm
- NOTE: to test cylinders dia. 150x300 mm and 160x320 mm no distance piece is necessary
- CIII-16 Distance piece 50 mm high for flexure machine mod. C090 ÷ C090-04 to test beams 100x100x400 (500) mm







#### C094

#### Portable digital press 56 kN capacity

Used for compression tests on small cylinder specimens and core samples up to dia.  $60 \times 100$  mm.

The load is applied by a hand pump, and is measured by a precision digital display range 0-56 kN, accuracy  $\pm$  1%, resolution 65000 points.

The compression platens have dia. 65 mm., the upper one has a spherical seat and the vertical daylight is 110 mm.

Complete with wooden carrying case, accessories. Dimensions 370x320x710 mm. Weight 25 Kg

# section (

#### C095

Flexural testing machine, 50 kN capacity designed to test: paving slabs, flat blocks, roof tiles, floor tiles, terrazzo tiles, ceramics, bricks, masonry units, etc.

STANDARDS: EN 538, 491 - UNI 9730/3, 2107 - BS 6073/1

The machine consists of steel frame, one upper bearer and two lower adjustable bearers, a mechanical hand-operated screw jack and a 10 kN capacity proving ring to measure the applied load.



#### ACCESSORY:

#### A125-01

Set of two hardened conical points, to modify the press mod. C094 into the "Point load tester" (see section aggregates mod. A125), for the rock strength index test.



#### TECHNICAL DETAILS:

- Proving ring 10 kN capacity, complete with calibration certificate (proving rings with larger capacities up to 50 kN on request - see pag. 284)

C095

- Vertical clearance between the bearers, adjustable from 50 to 300 mm.
- Distance between lower bearers, adjustable from 50 to 500 mm.
- Bearers dimensions: dia. 25x500 mm
- Accuracy: 1% of the applied load
- Dimensions: 710x610x1520 mm
- Weight: 120 Kg


ACCESSORY:

#### C093-11

DEVICE for flexural tests on clay blocks for flooring STANDARD: UNI 9730-3

It consists of two lower bearers dia. 20x300 mm and upper square wooden pressure punch.

material testing solutions



#### C096 Impact failure test on tiles and paving materials

STANDARD: Art. 3 n° 2234 - 1939

Utilized to verify the quality of paving materials like tiles, ceramics, bricks, floor tiles etc. by the impact method.

The specimen under test is placed on the base of the device which has been previously filled with sand. Then a spherical ball of approx. 1000 gr. is dropped on the tile from a known height, to measure the height under which the specimen will break.

Dimensions: 900x900x1300 mm Weight: 70 Kg

#### Compressometer Static modulus of elasticity

STANDARDS: ASTM C469 - UNI 6556

Used to determine the strain and deformation characteristics of concrete specimens. It comprises two steel rings for clamping to the specimen, two gauge length bars, dial gauge divisions 0,001 mm and spherically-seated lever unit.

#### MODELS:

- C130 Compressometer for cylinders dia. 150x300, 160x320 mm. and 6''x12''. Dial 0,001 mm sens.
- CI3I Compressometer for cylinders dia. 100x200, 110x220 mm and 4''x8''. Dial 0,001 mm sens.
- CI32 Compressometer for cubes 150x150 mm side. Dial 0,001 mm sens.





135





#### CI35 Simrup apparatus

Designed to measure the tensile strength of concrete beam specimens size70x70x280 mm by means of the costant moment bending test method. Power supply: 220-240 V |ph 50 Hz 100 W Dimensions: 1050x250x510 mm Weight: 45 Kg

CI35



#### **ABRASION MEASURING BASED ON BÖHME**

#### C129

#### **Abrasion Test Böhme**

STANDARDS: EN 1338 :2004 / EN 1339, 1340, 13892-3 / DIN 52108



section **C** 



The instrument measures a volume loss in a specimen under abrasion test and it's used in tests such as:

- paving stones
- concrete slabs
- slabs made of natural rocks
- natural stone slabs

The test is performed by positioning a specimen to be verified in a abrasion tester Böhme apparatus on the test track on which has been spread normalized abrasive; the grinding wheel it's made rotate and the specimen submitted to the abrasive load of 294 N for a certain number of cycles.

Before doing a test, establish the specimen's bulk density by measuring weight and thickness.

Perform the test for 16 cycles composed of 22 turn each, calculating at the end a worn as a average loss in volume and weight.

The apparatus is basically composed of:

- cast iron horizontal disc with a speed of 30 rpm and a diameter of 750mm furnished of a 200mm test track to position a specimen.
- Separate control panel with digital revolutions counter with automatic stop after preset revolutions
- Specimen's holder
- Adjustable charger used to produce a force of 294 N  $\pm$  3 N on a specimen

# ACCESSORIES:

#### C129-01

Abrasive material composed of fused alumina (artificial corundum) Pack of 25Kg.

#### C129-02

Measurer thicker reduction, composed of dial gauge with anular contact face with a diameter of 8-5 mm and measuring board.





Power supply: 230V 50Hz IPH 800 W Dimension: 1500 x 1000 xh 850 mm Weight: 250 Kg



#### C138 UNIVERSAL DIGITAL TESTER WITH MICROPROCESSOR FOR LOAD CELLS

STANDARDS: EN 12390/4 - UNI 6326 - DIN 51220 - NF P18-411 ASTM E4 - BS 1610

This digital display connected to load cells (mod. CI40 to CI40-09 and mod. CI42 to CI42-07) allows to perform an accuracy's verification of the loads measured from machines under control and it allows to produce the relative certificate.

The instrument foresees three memorized cycle verification program composed of ten measurement each.

At the end of the test the unit automatically elaborates the stored value and displays:

- Effective applied load
- Measured load (over three verification cycles)
- Average measured load
- Accuracy in %
- Repeatability
- Relative readability
- Max error

The tester's accuracy is  $\pm 0.1\%$  of the indicated load.

#### **TECHNICAL SPECIFICATIONS:**

Wide hardware graphic display with high resolution: 320x240 Pixel Computerized gauge with core Motorola 32 bit converter A/D burr/brown with very high resolution till 19 bits (525000 reading points).

Seven pin female military connector. Excitation: 5V.

Standard signals: feed + feed - (OV) signal + signal - e shield. Serial output RS232 for PC.

Remote push-button to facilitate the readings' confirmation during a calibration procedure.

#### FIRMWARE:

Administration of a maximum of ten cells. For each cell the user will be able to introduce the following data:

- cell's description and serial number
- unit measure kN, t, lb, Kg, etc.
- date of test and/or calibration
- number of decimal
- calibration' step from one to ten
- PGA profit input from 20 mV to  $\pm$  2,5 V
- Offset dac from 10 mV to 1.25 V
- High quality digital filter

Execution up to 30 verification tests. For each test the operator will be able to introduce:

- description
- date
- temperature
- verification code
- verification steps
- verification procedure according to the standard EN 12390-4 for example for compression machine...maximum three cycles
- calculation of the fundamental parameter required such as: repeatability, accuracy, relative resolution, etc.
- sending the report to the serial port



137

- administration of verification by "Matcal" software ( accessory )
- large permanent memory of tests and relative certificates.

#### Main page:

- visualization of all data.... load and information of the selected cell
- time
- languages options: Italian, English, French, Spanish, German The user will be allowed to select only one cell at time

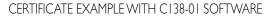
#### SOFTWARE:

Matcal compatible or by Hyper terminal excel or word compatible as well.

The apparatus, and all the accessories, is contained in a strong and practical suitcase, immersion resistant with a depressurisation valve.

Power supply: 230 V | ph 50 Hz Dimensions: 360x300x200 mm Weight: 5 kg

								UNI 6686/2
tor			3	Equipment				
;	MVD 2630A			Name :		9P129		
	17/02/05							
						С		
on :								
	3000							
						-		
Fi	Fr	F 2	Fr	Ē	as	rs	bs	Q≪ max
0.00	0.00	0.00	0.00	0.00		0.00	0.00	0.00
								0.09
	399.96				0.03			0.04
800.00	799.59	799.38		799.54	0.06	0.01	0.03	0.08
1200.00								0.06
1600.00	1600.34	1599.26	1599.93	1599.84	0.01	0.01	0.07	0.05
2000.00	2000.13	1999.37	1999.78	1999.76	0.01	0.01	0.04	0.03
Steps	Points							
0.00	32887							
200.00	35038							
400.00	37183							
600.00	39328							
800.00	41467							
1000.00	43620							
1200.00	45765							
1400.00								
2000.00	54337							
	on : nce on : on : Fi 0.00 200.00 400.00 1200.00 1200.00 200.00 1200.00 200.00 000 000 000 000 000	on: 17/02/05 mee CPA AXG on: 17/02/05 N 19/02/05 N 19/02/05 N 19/02/05 N 10/02/05 N 10/02/05 N 10/02/05 N 10/02/05 N 17/02/05 N 10/02/05 N 10/02/05 N 10/02/05 N 10/02/05 N 10/02/05 N 10/02/05 N 10/02/05 N 17/02/05 N 10/02/05 N 10/02/05 N 17/02/05 N 10/02/05 N	on: 17/02/05 nee  (PA AXG) (O)  (PA AXG) (PA AXG	on: 17/02/05 nce (PA AXG) on: 17/02/05 kN 3000 FI FF FF FF FF 0.00 0.00 0.00 0.00 200.00 199.82 199.97 199.91 400.00 399.90 399.41 399.88 800.00 799.59 799.38 799.65 1200.00 1200.01 1199.32 1199.78 1500.00 1200.01 1199.32 1199.78 1500.00 1200.01 139.22 1199.78 1500.00 1200.01 139.22 1199.78 500.00 1400.34 1599.28 1599.63 200.00 2000.13 1999.37 1999.78 500.00 35/18 600.00 35/18 600.00 35/18 600.00 35/18 600.00 47575 1200.00 47575 1200.00 47575 1200.00 47575 1200.00 47575 1200.00 47575 1200.00 47575 1200.00 47575 1200.00 50577 1200.00 50577 1200.00 50577 1200.00 50577	on: 17/02/05 Series CPA AXG CPA AXG Series CPA AXG	on: 17/02/05 Set 2017 mee 2017 COPA AXG Set 2017 17/02/05 Set 2017	Fi         Fr         Fr         Fr         Fr         Fr         Fr         Fr         Satial no (1)         C089/129/106           0000         17/02/05         Increment:         0.1         Increment:         0.1           3000         Resolution:         0.1         Resolution:         0.1           3000         Pressure frame/second         C25F         Full range:         C25F           Full range:         000         0.00         0.00         0.00         0.00           0.00         0.01 <td< td=""><td>Fi         Fr         Fr         Fr         Gr         C25           0,00</td></td<>	Fi         Fr         Fr         Fr         Gr         C25           0,00



#### ACCESSORIES:

#### C138-01

"MATCAL" software For data acquisition and processing of calibration values with certificate printing.

Supplied on CD Rom for PC installation

#### C033

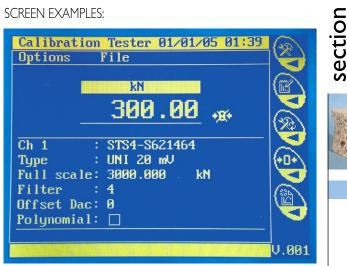
RS232 serial connecting cable between instrument and PC, in order to:

- Download on PC the test data stored for eventual further elaboration
- Communication between PC and instrument by software "Matcal"

#### C128

A4 size printer, to print automatically test's result, used as calibration certificate as well.

#### SCREEN EXAMPLES:



#### Main Window

Test		01/01/09	5 01:53	
Cycle	: 2	Ster	p : 11	
		0 00		Y
		0.06	* <b>E</b> (*	
FiØr:	0.000	kN Step	os: 5	
FØ :	0.02	F6 :	0.00	(+O+)
F1 :	600.00	F7 :	0.00	
F2 :	1199.98	F8 :	0.00	
F3 :	1800.58	F9 :	0.00	Atta J
F4 :	2400.14	F10:	0.00	
F5 :	3001.06	FØr :	0.23	
				V.001

#### Check test: cycle n° 2

Calibrations	01/01/05 01:35	
Options		
Steps: kN	Pts. : Ch 1 :	<b>-</b>
0.000	2884 UNI 20 mV 🛛 🛛 🕯	
300.000	14903 Steps: 10 🛛 🗎	
600.000		
900.000	41306 Step : 5 🛛 🕌	
1200.000	54112 Pts. :54111	~
1500.000	0	
1800.000	0	
2100.000	0	
2400.000	0	
2700.000	0	<b>U</b>
3000.000	0	
-131071 : 262	143 V.	001

Cell's calibration

# Standard load cells to be used with the C138 digital indicator for calibration of testing machines

STANDARDS: EN 10002/3, Class 2 - ASTM E74, Class A

These load cells are suitable for the calibration of compression testing machines. They consist of a high quality steel block, named sensitive element, where some strains have been fitted: the whole is housed in a sheathing. While the load is applied, strains are transmitted to an amplifier (mod C138) which gives a load digital reading. Further advantages of these cells are thermal stability during the time, possibility to equip different load cells on the same measuring tester and therefore to check all load capacities.

Supplied complete with calibration certificate.

#### TECHNICAL SPECIFICATIONS

- Full Scale nominal output: 2 mV/V
- Linearity + Hysteresis: +/- 0,1% of full scale
- Repeatability: +/- 0,03% of full scale
- CLASS: A

section

138

Model	Capacity kN	Dimensions dia. x height mm.
C140	25	82×59
C140-01	50	82×59
C140-02	75	82×59
C140-03	100	82×59
C140-04	300	135×200
C140-05	600	135×200
C140-06	1000	135×200
C140-07	2000	135×200
C140-08	3000	135×200
C140-09	5000	180×200

#### Strain load cells "high performance" to be used with the CI38 digital indicator for calibration of testing machines

STANDARDS: EN 10002-3, Class | - ASTM E74, Class AA

These electrical strain gauge load cells of high accuracy and stability, are proposed as an alternative to the standard load cells, for verification and calibrations of high precision, repeatability, and are recommended for a professional use, Metrologic Laboratories, SIT centres.

To be used with the Digital Indicator mod. C138. Each cell is supplied complete with calibration certificate.

Capacity kN	Dimensions dia.x height mm.
30	100×127
100	105×164
300	140×160
600	140×170
1000	150×180
2000	135×200
3000	135×200
5000	158×258
	KN 30 100 300 600 1000 2000 3000

#### TECHNICAL SPECIFICATIONS

- Full Scale nominal output: 2 mV/V

- Linearity + Hysteresis: +/- 0,1% of full scale
- Repeatability: +/- 0,03% of full scale
- CLASS: AA



# Compression load frames stability verification tester (Footemeter test)

STANDARDS: EN 12390/4 - UNI 6686/3 - BS 1881:115 DIN 51302

The equipment to carry out this test is composed by:

#### C154

#### Electric strain load cell 3000 kN capacity

Consisting of a strain steel cylinder where four balanced strain gauge bridges are centered to measure the deformation on 4 generatrix in relation with two diameters, orthogonal between them, so

that both axial and circumferential deformations can be measured. The cell incorporates a fifth strain gauge utilized for load measurement calibration tests.

Supplied complete with connectors, cables, calibration certificate. Dimensions: dia. 140 by 200 mm high

Weight: 18 Kg

#### CI54-0I

**Positioning device**, manufactured with special steel, hardened and rectified.

It allows to correctly position the load cell on the lower platen of the compression frame, to carry out the footemeter test as described by the Standards.

#### CI55 Digital measuring tester with microprocessor

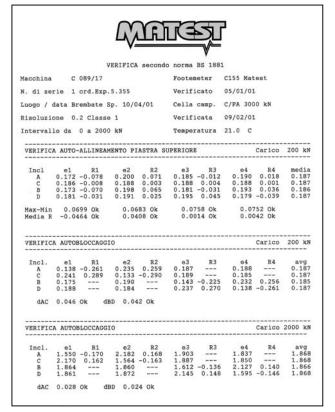
This unit reads simultaneously the four values supplied by the electric strain load cell. The values are memorized, automatically elaborated, visualized and printed (by optional printer), to directly supply the various coefficients resulting by the calculations. The unit, through the wide display, shows to the utilizer the different test procedures, as requested by previously selected specification (BS, EN, DIN, UNI).

At the end of the test, the display automatically visualizes the test results, by informing also if the frame under test is conforming to the requirements of the selected specification as regards the stabi-

lity (axial transmission of the loads, self-alignment of the seat ball etc.). The digital readout unit is also foreseen of a fifth digital reading channel allowing to carry out load calibration tests on compression machines up to 3000 kN capacity. Supplied complete with accessories, carrying case. Power supply: 220-240 ∨ I ph 50 Hz Dimensions: 450x350x160 mm Weight: 8 Kg ACCESSORY:

#### C128

PRINTER, A4 format to automatically print the test results, utilized also as on official stability certificate.



#### CERTIFICATE EXAMPLE









#### **CONCRETE MIXERS**

STANDARD: EN 12390-2

#### MODELS:

#### Cl60 Drum type mixer

Suitable for field mixes of low/medium strength concrete. Drum volume: 140 litres Yield: 90 litres of concrete Power supply: 220-240V 1ph 50 Hz - 0,3 HP Dimensions: 720x1320x1280 mm Weight: 84 Kg

#### C161

Drum type mixer, same as mod. C160 but having: Drum volume 125 litres Yield: 65 litres of concrete Weight: 60 Kg



# C163

## Pan type mixer 130 litres capacity

Pan volume of 200 litres with a mixing capacity of 130 litres of concrete.

It is provided of an opening at the bottom for the outcoming of the mixed concrete.

The mixing paddles and blades are made of special resistant steel. Power supply: 400 V 3ph 50 Hz - 5 Hp Weight: 250 Kg

#### C164

#### Pan type mixer 220 litres capacity

Basically similar to mod. C163, but having. Pan volume 300 litres. Mixing capacity: 220 litres of concrete Power supply: 400 V 3ph 50 Hz 7 Hp Weight: 420 Kg

#### C165

#### Pan type mixer 100 litres capacity

Basically similar to mod. C163, but having: Pan volume: 140 litres Mixing capacity: 100 litres of concrete Power supply: 220-240 V 1ph 50 Hz 2 Hp Weight: 130 Kg

#### C162

#### Pan type mixer 56 litres capacity

This multiflow mixer absorbs fewer air during mixing, requires shorter mixing time and grants a perfect homogeneity in mixtures having a low water cement ratio. The pan is easily removable by means of a trolley (accessory). The blades are hardened against wear. Mixing pan: 640 mm. dia. x 330 mm deep Power supply: 220-240 V Tph 50 Hz 2 Hp Weight: 250 Kg



#### ACCESSORIES FOR MOD. C162:

#### C162-01

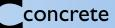
TROLLEY for fast and easy removal of the mixing pan of the multi-flow mixer

#### C162-02

Safety guards to 89/392/CEE Directives.







section **C** 

#### CONCRETE MIXERS, PAN TYPE, FORCED SPEED

#### STANDARD: EN 12390-2

Used to prepare concrete specimens or mixtures, these pan type mixers ensure an uniform efficient fast mixture action.

They are of esay and practical utilisation; suitable for laboratory and field purposes.

The mixers are equipped with a manually controlled discharge opening situated on the bottom part of the pan, for direct unloading of the mixture into a wheelbarrow or suitable container.

The mixing blades and paddle can be adjusted in height; they are manufactured from special quality hardened steel to resist wear. The pan and the mixing gears have big thickness ratio, the gears are from hardened and rectified steel, the motor reducer is in oil-bath with Gleason conical coupling.

Controls through magneto-thermic switch and release automatic coil contained in IP67 box.

#### MODELS:

#### C166

#### Pan type mixer 200 litres

Pan diameter: 960 mm Pan volume: 350 litres Mixing capacity: 200 litres of concrete Power supply: 400V 3ph 50Hz 7,5Hp Dimensions: 1400 x 1000 x 1500 mm Net weight: 350 Kg

#### C166-01

#### Pan type mixer 110 litres

Pan diameter: 800 mm Pan volume: 200 litres Mixing capacity: 110 litres of concrete Power supply: 400V 3ph 50Hz 4Hp Dimensions: 1200 x 1000 x 1300 mm Net weight: 260 Kg

C166

#### C166-02 Pan type mixer 60 litres

Pan diameter : 550 mm Pan volume : 100 litres Mixing capacity : 60 litres of concrete Supplied complete with two wheels and drawbar. Power supply: 230V I ph 50H2 2Hp Dimensions: 900 x 700 x 900 mm Net weight: 140 kg



#### ACCESSORY:

#### C166-10

C166-01

Set of two wheels with drawbar for the mixer 200 litres mod. C166 and 110 litres mod. C166-01



#### TESTING FRESH SELF COMPACTING CONCRETE

STANDARDS: EN 11040, 11041, 11042, 11043, 11044, 11045

#### Determination of free flow and time flow "Spray-Test"

STANDARD: EN 11041

- CI70 CONE MOULD, galvanized steel, conforming to EN 12350-2 Spec.
- **C170-01** Square base plate, galvanized steel, dimensions 800 × 800 mm, with engraved two circles having dia. 200 and 500 mm

#### Determination of flow time in "V-Funnel"

STANDARD: EN 11042

- C171 V-FUNNEL, "stainless steel" made, having 10 litres capacity, stand mounted. The upper edge of the funnel is smooth and reinforced, and the outflow orifice is equipped of an openable seal valve. Dimensions: 510x400x1000 mm Weight: 40 kg approx.
- C171-01 Rectangular bar, 900 mm long, galvanized steel, to level the concrete after its filling into the funnel.
- V127 Box, polythene made, to collect the concrete discharged from the funnel







#### Determination of confined flowability in "L-Shape Box"

STANDARD: EN 11043

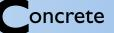
- C172 L-BOX, "stainless steel" made, consisting of:
   container with inside rigid surfaces,
   obstacle formed by 3 vertical bars having 16 mm dia. with free light of 38 mm,
  - gate in guillotine form.
  Two marks far 200 and 400 mm are engraved on the horizontal bottom position.
  Dimensions: 700 x 300 x 650 mm
  Weight : 40 kg approx.
- **S200-11** Straight edge, galvanized steel, 300 mm long, to level the





U

section



# Determination of confined flowability in "U-Shape Box"

STANDARD: EN 11044

- C173 U-BOX, "stainless steel" made, with inside smooth walls, foreseen of a flow obstacle, formed by vertical reinforcement bars. The bar's diameter and their distance can be modified as requested by Standards. A gate in guillotine form splits the vertical portion of the box from the horizontal one.
   Dimensions: 280 x 200 x 680 mm Weight : 20 kg approx.
- **S200-11** Straight edge, galvanized steel, 300 mm long, to level the concrete.





section **C** 

# Determination of confined flowability in "J-Ring"

STANDARD: EN 11045

- C174 J-RING, galvanized steel, having rectangular section 30 x 25 mm and median diameter of 300 mm. The medium circumference of the ring is drilled , and different cylindrical bars dia. 10 x 100 mm are fixed into the holes. The bars have distance of 48 mm between them.
- C170 CONE MOULD, galvanized steel, conforming to EN 12350 Spec.
- **C170-01** Square base plate, galvanized steel, dimensions 800 × 800 mm, with engraved two circles to easily center the mould and the ring.

C170

C174

A RITE OU

CI70-01



#### **SLUMP CONETEST**

STANDARDS: EN 12350/2 - BS 1881:102 - AASHTOT119 ASTM C143 - NF P18-305, P18-451 UNI 7163, 9418 - UNE 7103, 83313 For the determination of the consistency, the medium and high workability of fresh concrete.

#### C180

section

SLUMP CONE COMPLETE SET including: **"stainless steel cone"**, metal pan, tamping rod, slump scale with measuring device, cone funnel, all completely protected against corrosion, aluminium scoop. Weight: 10 Kg



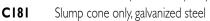
#### C182

SLUMP CONE SET, including: galvanized slump cone, base plate, tamping rod, aluminium scoop, steel rule 300 mm long.



#### SPARE PARTS:

C180-01 Slump cone only, "stainless steel"
C180-02 Tamping rod, galvanized dia. 16x600 mm
C180-03 Cone funnel, galvanized steel
C180-04 Base plate for C182 set
V176-01 Steel rule 300 mm long for C182 set
V184 Aluminium scoop, 500 cc capacity



#### V185-03 Scoop, stainless steel

STANDARDS: EN 12350/1 - UNI 9416 - BS 1881:101 Used to sample fresh concrete Capacity: 5 Kg of concrete Dimensions: dia. 125x250 mm



#### CI83 Vebe' consistometer

V185-03

#### STANDARDS: EN 12350/3 - BS 1881:104 - UNI 9419 The Vebè consistometer method is based on the same principle of the simple slump cone test method, for the determination of the workability of concrete, but it has the advantage of a mechanized action. After removing the slump cone, the concrete undergoes a vibration to determine its slump. Supplied complete. Power supply: 220-240 V Iph 50 Hz 250 W Dimensions: 260x380x700 mm. Weight: 90 Kg



#### C184 Vibrating table

(Vebè consistometer)

STANDARD: ASTM C1170-91 For determining the consistency and density of rollercompacted concrete. Similar to mod. C183, but conforming to ASTM Spec. Dimensions: 280x400x900mm Weight: 110 kg





#### SLUMP CONETEST SETS

STANDARDS: EN 12350-2 / ASTM C143 / BS 1881:102 / AASHTOT119 / NF P18-305, P18-451 / UNE 7103, 83313 / UNI 9418

#### C180-01

**Slump Cone** only, manufactured from **"stainless steel"**, diameter 100/200mm, height 300mm, thickness 1,5 mm. Weight: 2 kg approx.

#### C181

**Slump Cone** only, galvanized steel, diameter 100/200mm, height 300mm, thickness 1,5 mm. Weight: 2 kg approx.

#### SLUMP CONE COMPLETE TEST SETS.

Matest proposes different versions:



section C



News

- **C178-KIT** Portable slump cone test set, including:
- CI8I Slump Cone, "galvanized steel"
- C179-02 "Graduated" steel tamping rod, galvanized, dia. 16 x 600 mm
- **C179-01** Base, manufactured from heavy duty galvanized steel, complete with clamps and measuring bridge which is also used as carrying handle.

The slump is measured using the tamping rod having a graduated scale engraved in  ${\sf I}$  cm increments.

The components of the set are fitted together for easy carrying. Very practical, robust, ideal for site use.

Weight: 8 Kg approx.





CI79-KIT	Portable	slump	cone te	est set, incl	uding:

- C180-01 Slump Cone, "stainless steel" made
- C179-02 "Graduated" steel tamping rod, galvanized, dia. 16 × 600 mm
- **C179-01** Base, galvanized steel, complete with clamps and measuring bridge, as described above.

Weight: 8 Kg approx.



С180-КІТ	Slump Cone, complete set, including:
C180-01	Slump Cone, "stainless steel" made
C180-02	Tamping rod, galvanized steel, dia. 16 x 600 mm
C180-03	Slump Cone funnel, galvanized steel
C180-06	Graduated slump scale <b>"engraved in 0,5 cm"</b> incre- ments with sliding measuring rod
C180-07	Base, galvanized steel, complete
V184	Aluminium scoop, 500 cc capacity
V178	Fine wire brush
The set is id Weight: 10 I	leal for laboratory tests. Kg approx.



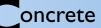


CI82-KIT	Slump Cone, complete set, including:
C181	Slump Cone, "galvanized steel"
C180-02	Tamping rod, galvanized steel, dia. 16 x 600 mm
C180-04	Base plate, galvanized steel
V176-01	Stainless steel rule, 300 mm long
V184	Aluminium scoop, 500 cc capacity
VI78	Fine wire brush
Weight: 5 K	g approx.

#### NOTE:

Each component of the kits can be ordered separately. The user can personalize the kit composition for the Slump Cone test.

**MARITE** 



#### C185 Compacting factor apparatus

STANDARDS: BS 1881:103 BS 5075

Designed to undertake a more precise and sensitive test procedure than the simple slump test. The apparatus consists of two conical hoppers mounted on a cylinder. Each hopper has a hinged flange with quick release mechanism and everything is mounted on a rigid steel stand.

The compacting factor is the ratio between the weight of the partially compacted concrete and the weight of the fully compacted concrete. Supplied complete with tamping rod dia. mm 16x600 long. Dimensions: mm 500x400x1510. Weight: 55 Kg

# 

00

#### C192

#### Flow table

STANDARDS: EN 12350/5 - BS 1881:105 - DIN 1048 - UNI 8020

The apparatus comprises a galvanized steel conical mould, dia. I 30/200 xh 200 mm, double wooden flow table with galvanized steel top plane, guide device, wooden tamper.

Used to determine the workability of concrete. The top table has a square surface of 700x700 mm, hinged on one side. Weight: 30 Kg

#### SPARES:

- C192-01 Conical mould, galvanized steel made, dia. I 30/200 xh 200 mm
- CI92-02 Wooden tamper



#### CI87 K-slump tester

C187

STANDARD: ASTM C1362

To determine the degree of compaction and the workability of fresh concrete. Used for in-situ measurements or inside test moulds. Test results can be correlated against the slump values. Weight: 500 g



C188

section

143

#### CI88 Walz consisto

#### Walz consistometer

STANDARDS: EN 12350/4 - DIN 1048 - UNI 9420

To measure the consistency of fresh concrete. It consists of a metal box with handles 200x200 mm by height 400 mm, painted for rust protection. Weight: 6 Kg

#### CI86 Kelly ball apparatus

STANDARD: ASTM C360

Consisting of a hemispherically ended cylinder with guiding frame and a handle graduated in inch, it is used to determine the workability of fresh concrete. The ball is lowered into the concrete and the penetration measured.

It can be used on site or in laboratory. Cadmium plated for rust protection. Weight: 15 Kg



#### C189

#### **Concrete workability meter**

STANDARD: NF P18-452

The concrete workability meter (also known as plastometer) is designed to test concrete for dynamic workability. It is suitable for field and laboratory tests to check:

- concrete mix for consistency, expecially water content
- optimum proportioning of concrete constituents (sand, gravel, water, cement)
- possible improvment when admixing a plastifier
- comparing two concrete types
- The unit consists of a prismatic receiver divided into two unequal
- volumes by a removable partition, and an electric vibrator.
- The fresh concrete is poured into the large volume space, the separating partition is removed, and the vibrator starts automatically. The test consists in measuring the time required for the concrete to reach an uniform distribution in the receivers Power supply: 220-240 V Iph 50 Hz 300 W Dimensions: 820x420x410 mm Weight: 80 Kg

#### C194

#### **Concrete pocket penetrometer**

STANDARDS: UNI 7123 - ASTM C403 - AASHTO T197

Used for the evaluation of the initial set of the concrete mortar. The penetration plunger has a tip area of 32 sq/mm. It is plunged into the mortar to a depth of 25,4 mm. indicated on the plunger. The resistance expressed in Kpa and Lbf/sq.in. is shown on the marked direct-reading scale.

Dimensions: dia. 25x210 mm Weight 400 g

C194



section



#### CI90 Plasticity meter

Used for quick and easy measurements of the plasticity of mixtures, especially concrete, and so to detect rapidly any excess of water. The measuring system is related to the shear strength applied by a three blade head to the mixture under test.

It is possible to measure the plasticity at several different points, and directly in the mixture, with multiple checking, and obtained values can be easily compared with the values got by the slump Abrams cone test.

Dimensions: dia. 130x180 mm Weight: 2 Kg

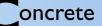


#### C2I3 Concrete penetrometer

STANDARDS: ASTM C 403 - AASHTO T197 - UNI 7123, 7927 Used to determine the setting time of the mortar fraction in concrete mixes with slump greater than zero, by testing mortar sieved from mix. The apparatus consists of a spring penetrometer (capacity 100 Kgf, precision 1 Kgf) and six interchangeable stainless steel needle pointers of 16-32-65-160-325-650 mm2 area. A sliding ring indicates the reached load on the handle of the penetrometer. Supplied complete with carrying case.

Dimensions: 450x160x70 mm. Weight: 5 Kg





#### C195 Air entrainment meter 5 litres capacity

STANDARDS: EN 12350/7 - BS 1881:106 - UNI 6395 ASTM C231 type A - NF P18-353 - UNE 7141

Made from cast aluminium alloy. It records directly the percentage of air enclosed in freshly mixed concrete by operating according to the air pressure principle.

The instrument is supplied complete with pressure gauge tamping rod and hand pump.

Air content range 0÷8% - div. 0,1% Dimensions: dia. 250x700 mm. Weight: 13 Kg

#### ACCESSORY:

C195-01 Calibration cylinder to check and calibrate the air meter mod. C195



#### **Density of** hardened concrete

STANDARDS: EN 12390/7 - UNI 6394/2 BS 812, 1881:114 SPECIFIC GRAVITY FRAME, mod. V084 See Section "V" General Equipment.



V084

#### C196

percentage.

0.5% over

Dimensions: dia. 250x450 mm

Air content range:

#### Air entrainment meter 8 litres capacity

STANDARD: DIN 1048 - ASTM C231 type B



145

#### C197

#### Air entrainment meter 8 litres capacity

STANDARD: DIN 1048 - ASTM C231 type B

Identical to mod. C196 but with built in automatic electric air compressor giving air pressure, and keeping it constant all along the test. Power supply: 220-240 V | ph 50 Hz Dimensions: dia. mm. 250x450 Weight: 14 Kg



ACCESSORY: C197-01 Filling hopper for the air entrainment meters C196 and C197



#### C198

#### Air entrainment meter, 7 litres capacity, pressure gauge type

#### STANDARDS: EN 12350-7 / ASTM C231 / AASHTO T152

It consists of an aluminium cylindrical vessel with airtight cover assembly incorporating an air pump, a precision pressure gauge 90 mm dia. and valves.

Capacity: 7 litres.

Air content range: 0 - 100%

Gauge graduations: 0,1% up to 6% of the scale; 0,2% from 6% to

Consider a state of the state, of the state,

for unit weight measures of fresh concrete and aggregates.

Supplied complete with calibration kit, accessories, robust plastic carrying case.

Dimensions: dia. 250 by 500 mm approx. Weight: 10 kg





#### Admixtures for concrete, mortar and grout. **Determination of bleeding of concrete** STANDARD: EN 480-4

#### C199-10

CONTANIER, having 250 mm dia. by 280 mm height, complete with cover.

Stainless steel manufactured, it is used for the determination of the relative bleeding of a fresh concrete sample, using aggregates having max. size of 50 mm.

Weight: 5 kg aprox.

ACCESSORY:

C199-11 Tamper, stainless steel made, dia. 100 mm



STANDARD: EN 12390-2

Suitable for site use, where no electric supply is available. Lightweight and small sized, it can be handled by one person and easily stored in the car trunk. Table dimensions: 280 x 400 mm; height 360 mm Voltage: 12 V DC Supplied complete with On/Off switch and connector for the vehicle cigar lighter Weight: 25 Kg approx.





#### Cl99 Unit weight measure, 10 litres capacity

STANDARDS: EN 12350/6 BS 1881:107 - EN 1097/3

Used to determine the weight per cubic metre of freshly mixed and compacted concrete.

Made from steel, 4 mm thick, protected against corrosion, with

inside radius between wall and base of 20 mm, with machined rim and base.

Inside diameter 200 by height 320 mm Weight 9 Kg



section

#### Unit weight measures

STANDARDS: ASTM C29, C138 - AASHTOT19 - UNI 6394 UNE 7286 - BS 812, 1881 - EN 1097/3

Made from heavy steel sheet, protected against corrosion, they are used to determine the weight per cubic metre of freshly mixed and compacted concrete, and as per ASTM Standards also the air content of fresh concrete.

Used also for the determination of loose bulk density and voids of aggregates.



C199

#### C211 Joisel apparatus

Diameter 140x220 mm high. STANDARD: French LCPC method

Used to separate the various elements of the fresh concrete such as cement, sand, aggregates. All made from stainless steel. Weight: 2 Kg



C200 ÷ C205-01

#### **Models** Capacity Inside Useful Sheet Weight Litres thick diameter height Kg mm mm mm C200 108.3 3 2 L 108.6 C201 2 108,3 3 3 217,1 **C201-01** 3 160 149,2 3 3.5 3 C202 187,7 180,7 5 4 C202-01 7 187,7 253 3 5 C203 265 181,3 4 7 10 4 9 C204 14 265 253,8 C204-01 15 265 272 4 12 5 C205 28 345,6 298,5 14 C205-01 30 345,6 319,8 5 15

#### C220

#### Water test set for concrete mixing

STANDARDS: DIN 4030 - EN 206, 1008

This kit, utilized to test the water mixing concrete, is composed by different dropping bottles, water-proof colors scales, test strips. It is suitable, to carry out more than 50 analysis of: total or momentaneous pH, magnesium, ammonium, chloride, odour, sulphate, lime dissolving CO2, carbonate hardness, total hardness. Contained in carryng case. Weight: 2 Kg





STANDARD: ASTM C124 - also conforming to UNI 8020 - AASHTO T120 - UNE 7102 Used to determine the flow of concrete. The apparatus consists of a flow table, stainless steel flow mould, tamping bar.



#### MODELS:

#### C208

FLOW TABLE Hand-operated by crack handle. Table diameter 762 mm.Weight: 100 Kg

#### C209

FLOW TABLE Motorised, complete with automatic digital drops-counter. Table diameter 762 mm Power supply: 220-240 V Iph 50 Hz 750 W Weight : I I 5 Kg

ACCESSORY: **C210-02** Flow mould, cast bronze made to UNI 8020.





#### C215 RAM - rapid analysis machine STANDARD: BS 1881:128

Used for the determination of cement content in fresh concrete, coarse and fine aggregate, fly ash and GGBF slag content can also be determined. Fully automatic procedure with quick and accurate test results (max. errors within 5 Kg./cubicmetre). The complete test takes approx. 10 minutes. The connection to water net for approx. 80 litres each test is required. The weight of the test sample is 8 Kg. Supplied complete. Power supply: 220-240 V Tph 50 Hz Dimensions: 780x660x1500 mm Weight: 150 Kg



oncrete



#### PLASTIC CUBE AND CYLINDER MOULDS

These one-piece moulds, made from hard plastic, strong, light, underformable; resistant to vibration shocks and wear, do not require mounting and dismounting operations, thus saving time and labour.

The specimen is expelled from the mould by compressed air or water. They just require a simple clean and demould oiling before being ready for use again for many times.

Nominal moulds dimensions meet to EN 12390/1, EN 12390/2 Standard requirements.



#### MODELS:

148

- C228 Cylinder mould dia. I 50x300 mm. Weight 2560 g
- C229 Cylinder mould dia. I 60x320 mm. Weight 2560 g
- C232 Cube mould 100 mm. side, "two gangs" Weight 1040 g
- C234 Cube mould 150 mm side, reinforced corners Weight 1300 g
- C230 Cube mould 150 mm. side with reinforced corners and minimum flatness tolerances Weight 1300 g
- **C233** Cube mould 150 mm side, "high density" similar to mod. C230, but obtained from more dense and compact plastic material, and therefore more resistant to blows and to abrasion, so to grant low wear and longer life. Weight: 1550 g

#### ACCESSORIES:

- **C230-01** Funnel (filling hopper) for an easier filling of fresh concrete into mould mod. C230, C233, C234. Stainless steel sheet made.
- C230-02 Plastic cover; for mod. C230, C233, C234 cube mould, useful for transportation. Pack of 10 pcs.
- **C230-03** Grasping pliers for mod. C230, C233, C234 to get easier the carriage
- C230-04 Plastic stopper to plug the hole of the mould. Pack of 10 pcs.
- **C234-01** Funnel (filling hopper) "two gangs" for an easier filling of two moulds C230, C233, C234 simultaneously.

#### POLYSTYRENE CUBE MOULDS

This cube mould, polystyrene made, is utilized for only one test, because it must be broken when the specimen is demoulded. It gives different advantages:

- it is provided of a top cover keeping inside heat and humidity constant and acting as a curing room
- it protects the specimen as a packing during trasnsport of the same
- it is extremely light
- any trouble concerning the cleaning, demoulding and maintenance of the mould are eliminated.
- C231 Polystyrene cube mould, 150 mm side, one gang. Pack of 40 pieces.
- **C231-01** Polystyrene cube mould, 200 mm side, one gang. Pack of 20 pieces.
- C231-02 Polystyrene cube mould, 100 mm side, four gang. Pack of 52 pieces.



#### STEEL CUBE, CYLINDER AND BEAM MOULDS

Nominal moulds dimensions meet to requirements of

STANDARDS: EN 12390/1, EN 12390/2 - BS 1881:108, 109, 110 - ASTM C192, C31 - AASHTO T23 - NF P18-400 - UNI 6130 - UNE 7240



#### Steel cube and beam moulds

These models of steel cube and beams moulds are extremely sturdy and the inside surfaces are accurately machined.

#### MODELS:

TIODLLOI	
C247	Cube mould, 100 mm. side, one gang. Weight: 6 Kg
C247-01	Cube mould, 150 mm. side, one gang. Weight: 13 Kg
C247-02	Cube mould, 200 mm. side, one gang. Weight: 25 Kg
C247-03	Cube mould, 300 mm. side, one gang. Weight: 90 Kg
C248	Cube mould, 100 mm. side, two gang. Weight: 11 Kg
C248-01	Cube mould, 150 mm. side, two gang. Weight: 30 Kg
C248-02	Cube mould, 200 mm. side, two gang. Weight: 53 Kg
C248-03	Cube mould, 100 mm. side, three gang. Weight: 17 Kg
C248-04	Cube mould, 140 mm. side, three gang. Weight: 30 Kg
C248-05	Cube mould, 150 mm. side, three gang. Weight: 38 Kg
C249	Cube mould, 100 mm. side, four gang. Weight: 20 Kg
C249-01	Cube mould, 150 mm. side, four gang. Weight: 45 Kg

C254	Beam mould 100x100x400 mm.	Weight: 20 Kg
C254-01	Beam mould 100x100x500 mm.	Weight: 23 Kg
C254-02	Beam mould 150x150x600 mm.	Weight: 44 Kg
C254-03	Beam mould 150x150x750 mm.	Weight: 47 Kg
C254-04	Beam mould 200x200x800 mm.	Weight: 86 Kg
C254-05	Beam mould 140x140x560 mm.	Weight: 38 Kg

#### C255

#### Cast iron 150 mm side cube mould, one gang

STANDARDS: EN 12390-1 - BS 1881:108 - UNI 6127

Four part design plus baseplate, this mould has nominal dimensions as requested by Standards.Weight: 17 Kg





# C256

#### Cast iron 150 mm side cube mould, one gang

STANDARDS: EN 12390-1 - BS 1881:108 - DIN 51229 - UNI 6127

Four part design plus baseplate, this mould has been checked in shape, dimensions and tolerances with SIT (NAMAS or equivalent) certified measuring instruments.

Each mould is numbered for identification and supplied with Certificate of Conformity to EN, BS Standards. Weight: 17 Kg

#### C230-01

Funnel (filling hopper) for an easier filling of fresh concrete into the cube moulds C247-01, C255, C256. Stainless steel sheet made.

#### Steel cylinder moulds

The internal finishing is accurately machined. Supplied complete with base.

Models	Dimensions Ø x height	Weight Kg
C258 C258-01 C258-02 C258-03 C258-04 C258-05 C258-06	100x200 mm 112,8x220 mm 150x300 mm 6'' x 12'' 160x320 mm 250x500 mm 150x150 mm	8 15 15 17 80 10

#### ACCESSORIES:

- C180-02 Tamping rod, 16 mm dia. x 610 mm. long.
- C261 Tamping bar, 25 mm. square area x 380 mm long.
- C262 Straight edge, 460 mm long.
- **V178-01** Wire brush, used to clean moulds.
- C265 Demoulding oil. Can of 30 Kg



## POKER VIBRATORS

oncrete

STANDARDS: EN 12390/2 - ASTM C31, C192 AASHTO T23, T126 - BS 1881:108 - UNI 6137

Suitable for the internal compaction of concrete specimens both in laboratory and in site.

The diameter of the needle must not exceed the 25% of the smallest dimension of the specimen.

#### MODELS: C270

# section **C**

POKER VIBRATOR, HEAVY DUTY, portable, electric. Tip dimensions: dia. 25 by 290 mm long. Flexible shaft 2 metres long. Frequency: 12000 vibr./minute. Amplitude: 0,65 mm Centrifugal force: 0,8 kN (80 kg) Power supply: 230V Iph 50/60Hz 2300W Dimensions: 200 x 300 x 350 mm approx. Weight : 10 kg approx.

#### C273

POKER VIBRATOR, portable, electric Tip dimensions: 22 mm dia. x 250 mm long Flexible shaft 2 metres long Frequency: 12000 vibrations/min. Power supply: 230 V 1ph 50 Hz 500 W Dimensions: 200x300x350 mm Weight: 7 Kg approx.



## 150



C271

#### C271


POKER VIBRATOR, portable, petrol operated 0,75 HP Tip dimensions: 22 mm dia. x 250 mm long Flexible shaft 2 metres long Frequency: 12000 vibrations/min. Dimensions: 300x300x400 mm Weight: 9 Kg approx.

#### C274

POKER VIBRATOR, portable, 12 V DC battery operated Complete with connector for car lighter. Tip dimensions: 22 mm dia. x 250 mm long Flexible shaft 2 metres long Frequency: 12000 vibrations/min. Weight: 10 Kg approx.







#### **VIBRATING TABLES**

STANDARDS: EN 12390/2, EN 12350/4 -BS 1881:108 - UNI 6127

Used for the compaction of concrete specimens in laboratory, they are manufactured from rugged steel sheet.

Equipped with motor-vibrator having 3000 vibrations-minute, it is possible to vary the vibration intensity by acting on the excentric masses.

The height of the table is 410 mm. Power supply: 220-240 V I ph 50 Hz

Models	Table dimensions	Weight Kg	*Clamping device
C278	600x400 mm	60	C281-01
C278-01	800x400 mm	85	C281-02
C278-02	800×800 mm	115	C281-03
C279	1100x550 mm	145	C281-04

#### C278-02



#### C280

VIBRATING TABLE, expressly manufactured to compact the plastic cube moulds 150 mm mod. C230, C233, C234 and also steel cube moulds 150 mm one gang mod. C255, C256, C247-01 Complete with On/Off switch. Power supply: 220-240V 1ph 50 Hz 300 W Dimensions: 320x320x300 mm Weight: 20 Kg



section **C** 



151

#### ACCESSORIES:

#### C279-01

Additional motor-vibrator (only for C279 model) so as to obtain an unidirectional vibration and a vibrating power of 300 Kg of mass.

#### C279-02

Separate control panel, complete with On/Off switch and timer, getting also the tables to CE Safety Directive.

#### C279-04

Pedal switch, water tight,

#### C306-03

Separate control panel, complete with switch and electric protections to get the tables to CE Safety Directive.

\*The clamping device is used to fix the moulds to the table during the vibrating action.



C279



#### CYLINDER CAPPING EQUIPMENT Sulphur method

STANDARDS: EN 12390/2 - ASTM C617, C31, C192 - AASHTO T23, T126 - NF P18-416 - UNI 6132 - UNE 7240, 83303

The above mentioned Specifications require that the two faces of the concrete core or cylinder specimen must be made perfectly flat and parallel, by using sulphur capping equipment.



The equipment is composed by:

- Vertical cylinder capper to obtain plane end surfaces perpendicular to the axis of the cylinder
- Cylinder carrier for an easier handling of the specimens
- Electric pot, to melt the capping compound, capacity 3 litres, complete with thermostat.
- Power supply: 220-240 V 50/60 Hz | ph | 200 W
- Capping compound of sulphur and mineral mixture, with minimum strength of 55 MPa. Pack of 25 Kg
- Stainless steel ladle
- Weight: 50 Kg

#### MODELS:

- C290 Capping set for cylinders dia. 150x300 mm and 6"x12"
- C291 Capping set for cylinders dia. 160x320 mm
- C292 Capping set for cylinders dia. 100x200 mm
- C293 Capping set for cylinders dia. 112,8x220 mm

#### SPARES:

- C290-01 Vertical cylinder capper for dia. I 50x300 mm and 6"x12"
- C291-01 Vertical cylinder capper for dia. 160x320 mm
- **C292-01** Vertical cylinder capper for dia. 100x200 mm
- C293-01 Vertical cylinder capper for dia. 112,8x220 mm
- **C290-02** Cylinder carrier for dia. I 50x300 mm
- **C291-02** Cylinder carrier for dia. 160x320 mm
- C292-02 Cylinder carrier for dia. 100x200 mm
- C293-02 Cylinder carrier for dia. 112,8x220 mm

- **C290-03** Electric melting pot, 3 litres capacity. 220-240V lph 50-60 Hz 1200W
- C290-05 Capping compound, pack of 25 kg.
- VI86-01 Stainless steel ladle

#### OTHER MODELS:

- A106 Melting Pot, 5 litre capacity Temp. range: +30 +150°C. Alternative model to C290-03 one 220-240V lph 50/60Hz 1000W
- **C294-01** Vertical cylinder capper for dia. 250x500 mm
- C294-02 Cylinder carrier for dia. 250x500 mm
- C294-05 Vertical cylinder capper for dia. 60x120 mm




C296

Steel capping plate, used for capping concrete blocks

C294-05

up to 500x300 mm The plate surface is accurately machined. Dimensions: 500x300x20 mm. Weight: 30 Kg



## UNBONDED CAPPING PADS AND RETAINERS

#### STANDARD: ASTM CI231

Used for compression tests on concrete cylinder specimens, as an alternative method to the sulphur capping and grinding machine. Two steel capping retainers are applied on the two flat surfaces of the cylinder.

Two neoprene pads are put between them, for a better load distribution.

The neoprene pads are available in two models:

- 60 shore hardness pads for expected strength from 10 to 48 MPa
- 70 shore hardness pads for expected strength over 48 MPa
- The system is not applicable for expected strength lower than 10 Mpa

#### Models:

- C107-10 Capping retainers (couple) for dia. 150x300mm and 6x12" cylinders.
- C107-12 Capping retainers (couple) for dia. 160x320 mm cylinders
- C107-20 Neoprene pads (couple) 60 shore for dia. I 50x300mm and 6"x12" cylinders
- C107-21 Neoprene pads (couple) 70 shore for dia. 150x300mm and 6"x12" cylinders
- C107-25 Neoprene pads (couple) 60 shore for dia. I 60x320mm cylinders
- C107-26 Neoprene pads (couple) 70 shore for dia. I 60x320mm cylinders



# C290-06

#### Ultra strong flake capping compound

This compound is a mixture of sulphur and mineral filler; the compressive strength of 8000 - 9000 Psi is granted (at two hours) on a 2" cube specimen, as requested by ASTM C617 Standards. On a 150 mm dia. cylinder the compressive strength is 16000 Psi Melting point is 115 to 143°C. (ideal: 130°C.) Bag of 50 lbs (22,5 Kg)



Used in conjunction with the Grinding Machine mod. C300, it prepares parallel and flat core faces of rock samples. The device accepts up to 4 core samples from 20 to 55 mm dia. and can be mounted on most grinding machines. Weight: 7 kg approx.

C300-08



oncrete



CI07-12



#### C300 SPECIMEN GRINDING MACHINE

STANDARDS: EN 12390/2 - UNI 6132

Designed to grind and polish cubic and cylindrical specimens of concrete, rocks, natural stones etc. having 370 mm. as max height. This machine can grind at a time:

or

- 3 cube specimens 100 mm. side, or
- 2 cube specimens 150 mm. side,
- 2 cube specimens 200 mm. side, or
- 2 cylinder specimens dia. 100x200 mm, 110x220 mm, 150x300 mm, 160x320 mm.

The specimens are fixed to the table by proper bolts, ensuring perfect coupling and blocking. The two-speed revolving abrasive head moves in the two directions. The column is completely protected against the abrasive dust.

The vertical mouvement of the grinding head has an accuracy of 0,05 mm.

The machine base, from rugged plate, comprises a large room for the tools with key locking. The grinding machine is supplied complete with a collecting and water decantation tank (50 litres capacity), a motorpump, a large protection waterproof carter, eight abrasive charges, set of locking stirrups for cube specimens 100-110-150-200 mm side.










- Working base surface: 680x300 mm
- Grinding wheel: 330 mm. dia.
- Vertical span width: min. 90 mm max. 370 mm
- Power supply: 400V 3ph 50 Hz 1500 W
- Dimensions: 1300x1040x1500 mm
- Weight: 430 Kg

#### ACCESSORIES:

- **C300-01** Spare abrasive grinding sectors (set of 8 pieces)
- **C300-02** Diamond grinding sector (required quantity: 8 pieces), particularly suitable because of their long duration and good grinding action.
- C300-03 Set of locking stirrups for cylinder specimens dia. 100, 110, 150 and 160 mm
- **C300-04** Set of special locking stirrups to grind at a time three cube specimens 150 mm. side.
- **C300-05** Device for the automatic radial mouvement in both directions of the grinding head, so to get the grinding machine fully automatic.





#### CURING TANKS FOR CONCRETE SPECIMENS

STANDARDS: **EN 12390-2**, ASTM C31, C192, C511, AASHTO T23, UNE 7240, NF P18-404, UNI 6127, 6128, 6129, BS 1881:111

#### C302

#### Curing tank 650 litres capacity, heavy plastic

Made from extremely robust and stable polyethylene, complete with base rack.

Supplied "without" thermostat heating system, to be ordered separately (see accessories).

- Inside dimensions: 1040x1040x605 mm
- Inside dimensions: 1040x1040x605

Weight: 60 kg

section



#### C302-10

#### **Curing tank, 550 litres capacity, heavy plastic** Same to mod C302 but having:

"Water discharge cock incorporated into the tank" Inside dimensions: 1100 x 710 xh 690 mm Overall dimensions: 1200 x 800 xh 850 mm Weight: 55 Kg



"NEEDED" ACCESSORY for the C302 and C302-10 tanks Available in two versions:

#### C302-01 THERMOSTAT ANALOGIC HEATING

SYSTEM. 230V Iph 50/60Hz 2000W

## C304-2

THERMOSTAT DIGI-TAL HEATING SYSTEM, ensuring better temperature accuracy. 230V Iph 50/60Hz 2000W

C302-01



#### ACCESSORIES

- **C305-01** Plastic cover for the C302 tank
- C302-11 Plastic cover for the C302-10 tank
- C306-02 Submersible water circulating pump, also used for an easy water discharge from the tank. 230V Iph 50/60Hz

#### C306-03

Separate control panel, complete with switch and electric protections, to get the tanks to CE safety Directive





C306-02

C306-05

## C306-05

Analogic thermostat, complete with heating element. Used to thermostatise any type of tank from 300 to 1000 litres capacity. Power supply: 220-240V 1ph 50/60Hz 2000W

WATER REFRIGERATOR See Section "E" Cement, mod. E141



#### C307

#### Accelerated concrete curing tank

STANDARDS: ASTM C684 - BS 1881

This tank has been designed for accelerated concrete strength curing.

It comprises a fully insulated double wall tank with cover, inside all from stainless steel, outside from steel painted sheet with an intermediate layer of insulating mineral wool.

This tank can hold up to 16 cubic 150 mm. side specimens; or 16 cylindrical dia. 150 mm. specimens; or 8 cubic 200 mm. side specimens.

The test consists essentially in curing the concrete specimens with water heated by 3 electric elements of 1500W each.

Temperature range: from ambient to 100 °C. The separate control panel is provided with a thermoregulator, timer, pilot lights, main switch. Inside dimensions: 910x660x680 mm Overall dimensions: 970x720x900 mm

Power supply: 220-240V | ph 50/60 Hz 4500W Weight: 130 Kg

#### C308

#### Accelerated concrete curing tank with automatic curing cycles

The tank is identical to mod. C307, but equipped with digital control panel with microprocessor enabling the operator to program an accelerated curing test in a fully automatic system, where it is possible to adjust and program:

- the heating time
- the heating temperature
- the curing time
- the cooling time

- the cooling temperature by automatic calling of cold water. Ideal for concrete precast industries, cement factories, research laboratories.

Supplied complete with strip printer, to automatically record the numeric values of time and temperature on paper with programmable printing time intervals.

#### C303

#### Thermocouple printing thermometer

four channels, for measuring and printing automatically temperatures of precast units and determining the maturity of the concrete. The thermometer can measure and record simultaneously up to 4 different points at selectable intervals of: 1, 2, 5, 10, 30, 60, 120, 180 minutes. Range -200 +999,9 °C with resolution 0,1 °C. Battery operated. Supplied complete with 50 mt coil K-type thermocouple, 5 paper rolls, ink cartridge, carrying case. Dimensions: 220x82x66 mm

#### SPARES:

C303-01 K-type thermocouple, 50 mt coil

C303-02 Paper rolls, pack of 10

C303-03 Ink cartridge, pack of 2







C303

section



#### THERMOMETER, FOUR CHANNEL LOGGING AND PRINTING

Used to automatically measure, store and print the temperature at different positions in precast units to determine the maturity of the concrete.

The thermometer can measure and store up to 4 simultaneous different points at selectable intervals of: 1, 2, 5, 10, 30, 60, 120, 180 minutes.

Possibility to store up to 16000 temperature readings.

Battery operated, 500 hours autonomy, power socket for 12V DC supply, auto shut-off.

Supplied complete with 5 paper rolls, ink cartridge, carrying case.

Dimensions:  $220 \times 82 \times 66$  mm Weight : 600 g approx.

Available models:

#### C303

## Four Channel K-type Thermocouple Thermometer

Recommended when the distance between the concrete precast and the thermometer is few meters. Measuring range: -200,0 to +999,9°C. Resolution: 0,1°C. **Supplied complete with 50 meters coil K-type thermocouple, set** 

of 4 male connectors

#### C303-10 Four Channel Thermistor Sensor Thermometer

Preferred when the distance between the concrete precast and the thermometer is longer. Measuring range: -50,0 to +150°C. Resolution: 0,1°C. **Supplied complete with Thermistor Sensor (5 pieces)** 





#### ACCESSORIES for mod. C303-10

- C303-06 Infrared 9-pin transmitter for PC and printer connection
- **C303-05** Windows compatible software for PC connection
- C303-07 Jack with cord to connect the instrument to the sensor or to the extension cord (4 pieces)
- **C303-08** Protective copper sleeve I m long must be introduced into the fresh concrete to house the sensor: (5 pieces)
- C303-09 Convective paste between copper sleeve and thermistor

#### SPARE PARTS:

- C303-01 K-type thermocouple, 50 mt coil, for mod. C303
- C303-II Set of 4 male connectors for mod. C303
- C303-12 Thermistor sensor (5 pieces) for mod. C303-10
- C303-02 Paper rolls, pack of 10
- C303-03 Ink cartridge, pack of 2



oncrete



News

#### **CURING ROOM VAPORISERS**

STANDARD: EN 12390-2

AVAILABLE MODELS:

#### C311

#### Curing room vaporiser up to 150 m<sup>3</sup>

Used to humidify curing rooms for concrete and mortar specimens. Max. room capacity: 150 cubic/metre Power supply: 220-240V 1ph 50 Hz Dimensions: dia. 360x230 mm

Weight: 3,5 Kg





## C312

#### Curing room vaporiser up to 500 m<sup>3</sup>

Same to mod. C311, but more powerful for rooms up to 500 cubic/metre capacity. Power supply: 220-240V 1ph 50 Hz Dimensions: dia. 420x350 mm

Weight: 8 Kg



#### ACCESSORIES FOR MOD. C311, C312:

#### C312-10

HUMIDISTAT to automatically control the room humidity, range 30  $\div$  100 %

#### C312-11

Level regulator; it allows the direct connection to the water net, for a continuous use of the vaporisers. Supplied complete of antioverflow.



## C313 Curing room vaporiser over 500 m<sup>3</sup>

For rooms over 500 cubic/metre Vaporiser capacity: 9 I/h Air circulating capacity: 800 cubic metre/hour Supplied complete with humidistat controller, range: 30-100% The unit is directly connected to the water net. Power supply: 220-240 V Tph 50 Hz 230 W Weight: 25 kg

#### C310

#### Recording thermometer at six channels

This recording thermometer, automatically working, is utilized to measure and record on graphics the temperature inside a concrete mass under relevant curing, to know its reactions during the heat of hydration development.

The thermometer is suitable to record simultaneously up to six readings in different points or masses, through relevant thermo-couples.

- Measuring range: -10 to +110 °C
- Paper graphic width: 110 mm. with roll development of 15 metres at 60 mm/hour speed.
- Supplied complete with 50 metres of thermocouple cable, four rolls of graphic paper, accessories.
- Power supply: 220-240V | ph 50 Hz
- Dimensions: 192x288x256 mm
- Weight: 8 Kg

#### SPARES: **C310-01**

50 metres of thermocouple cable

**C310-02** Rolls of graphic paper. Pack of 10 pcs.





material testing solutions

#### C314

## Climatic chamber for freeze and thaw tests, for accelerated curing tests and for general laboratory hot and cold test.

STANDARDS: EN 196 - EN 1367/1

Designed for all the research and control laboratories where known cold and/or hot temperatures with controlled humidity values are required for any type for freeze / thaw tests, accelerated curing tests, hot and cold tests in general. Used also to check the behaviour of aggregates during freeze and thaw cycle tests according to: EN 1367/1 - ASTM C671 BS 812:124 - CNR N° 80 UNI 8520 STANDARDS Temperature range: -20 °C +60 °C. Accuracy  $\pm$  0,5 °C. Humidity range: 10÷90%, dew point limit +2 °C. Inside and outside frame: totally in stainless steel Digital display of actual and preset temperature Internal ventilation: forced circulation. Inside useful capacity: 520 litres. Inside dimensions: 620x630x1390 mm Overall dimensions: 730x860x2090 mm Complete with 3 adjustable shelves, RS 485 interface Power supply: 220-240 V | ph 50 Hz | 000 W Weight: 150 Kg

#### C315

**Climatic chamber**, same as mod. C314 but having: Inside useful capacity: 1200 litres Double entrance door Inside dimensions: 1240x730x1390 mm Overall dimensions: 1460x860x2090 mm

Complete with 4 adjustable shelves Weight: 230 Kg

#### ACCESSORIES:

C315-01 Two curves graphic recorder

**C315-02** Microprocessor temperature programmer for the automatic execution of the set cycles

#### **Climatic chamber**

Basically similar to mod C314, C315 chambers, but without humidity setting and control.

Designed for general laboratory hot and cold tests.

Temperature range: -20°C to +60°C, with +/- 1°C accuracy Inside and outside frame: totally in stainless steel with highly thermal insulation walls.

Internal ventilation: forced ventilation

Digital display of actual and preset temperature with 0,1°C accuracy Complete with 3 adjustable shelves Power supply: 220-240V 1ph 50Hz 1000VV

#### AVAILABLE MODELS:

C316 CLIMATIC CHAMBER 520 LITRES CAPACITY Overall dimensions: 730 x 860 xh 2090 mm Weight: 130 kg

#### C316-01 CLIMATIC CHAMBER 1200 LITRES CAPACITY Double entrance door Overall dimensions: 1460 x 860 xh 2090 mm Weight: 170 kg





C314



#### **CORE DRILLING MACHINES**

STANDARD: EN 12504-1 Matest proposes two ranges of machines: CORE DRILLING MACHINES "LIGHTWEIGHT PORTABLE" range CORE DRILLING MACHINES "HIGH PERFORMANCE" range

#### CORE DRILLING MACHINES "LIGHTWEIGHT, PORTABLE"

General description

These drilling machines are extremely practical, lightweight, easy to use.

The base if from aluminium alloy, the steel column can be tilted up to 60÷75°, the motor support is fixed on rollers and ball bearings.

The motor incorporates a water swivel to cool the diamond bit.

The machine is supplied complete except: diamond bit, expander coupling and spanner (see accessories at pag. 161) to be ordered separately.



158



## Core drilling machine, air driven

Air motor with consumption of 50 litre/sec air. Air engine power: 3300 W Speeds: 250 - 390 - 580 - 830 rpm The machine accepts bits dia. 50 to 200 mm Dimensions: 525x330x1350 mm Weight: 68 Kg.



ACCESSORIES:

**C318-10** Water collecting ring, confining waste water on the surface, for the mod. C318. It requires a suitable vacuum pump connection (see accessory mod.V203)

#### C318-11

Water collecting ring, confining waste water on the surface, for the mod. C318-01 and C318-02. It requires a suitable vacuum pump connection (see accessory mod.V203)

#### C318-12

Kit attachment for vacuum base connection. It includes the base gasket and the vacuum gauge. It requires a suitable vacuum pump (see accessory mod.V203)

## C318

#### Core drilling machine, electric motor

Electric motor at three speeds: 670, 1140, 1580 rpm, with speed reducer, provided of friction device and switch to 89/392/CEE Safety Directive.

The machine accepts bits dia. 50 to 150 mm Power supply: 220-240 V 1 ph 50 Hz 2200 W Dimensions: 450x290x860 mm Weight: 35 Kg

## C318-01

#### Core drilling machine, petrol driven

WEILER

Petrol engine power 2500 W Speed: 390 to 920 rpm The machine accepts bits dia. 50 to 200 mm Dimensions: 450x290x1060 mm Weight: 40 Kg



#### CORE DRILLING MACHINES "HIGH PERFORMANCE"

General description:

These drilling machines are extremely robust, heavy duty, compact and reliable.

The sliding group is rectified so as to assure a very soft and accurate drilling movement.

The drilling excursion is 550 mm and the machine can drill cores up to 200 mm dia.

The motor is advanced by a rack system with built in a water swivel to cool the diamond bit.

The robust steel base is equipped with wheels for easy site displacements, together with four levelling and stabilizing feet.

All working and moving parts are cadmium plated for rust protection.

The machine is supplied complete except: diamond bit, expander coupling and spanner (see accessories at pag. 161) which have to be ordered separately.

MODELS:

#### C319

#### Core drilling machine petrol driven, 5HP

This rugged, compact and portable machine with vertical screw feed, is used for pavement core sampling where it is not easy to get electrical power.

Petrol engine 5 HP power, 4-cycle Briggs & Stratton model. Dimensions: 850x580x1230 mm Weight: 135 Kg

#### C319-01

## Core drilling machine petrol driven 8,5 HP

Same to mod. C319, but activated by a petrol engine 8,5 HP power 4-cycle Briggs & Stratton model. Weight: 145 Kg





## C322

#### Universal electric core drilling machine

Coring angle: 0 to 360° Electric motor at three speeds: 670, 1140, 1580 rpm with speed reducer, provided of friction device and switch to 89/392/CEE Safety Directive.

The height of the vertical column is 1000 mm and it is pre-built for extension column connection (accessory mod. C322-01). Power supply: 220-240 V 1ph 50 Hz 2200 W Dimensions: 440x750x1300 mm Weight: 85 Kg



#### C321

# Universal core drilling machine, petrol driven

Coring angle: 0 to 360°

Petrol engine, 6 HP at two speeds: 300 and 600 rpm with speed reducer, complete with friction device.

The height of the vertical column is 1000 mm and it is pre-built for extension column connection (accessory mod. C322-01). Dimensions: 750x440x1300 mm

Weight: 90 Kg



160



#### SPARE PARTS:

#### C330

ELECTRIC MOTOR, for C318, C322 and C324 machines Power 2200 Watt, three speeds 670 - 1140 - 1580 rpm complete with friction device, with connection to coolant water supply. Double extremely safe isolation and switch to 89/392/CEE Directive. Connection to hub 1 1/4". Power supply: 220-240 V 1ph 50 Hz 2200 W

Weight: 9 Kg

#### C331

PETROL ENGINE, for C319 machine 5 HP power, 4 cycle Briggs & Stratton model. Supplied complete with tank, accessories Weight: 20 Kg

#### C331-01

PETROL ENGINE, for C319-01 machine 8,5 HP power; 4 cycle Brigss & Stratton model. Supplied complete with tank, accessories. Weight: 25 Kg

VACUUM PUMP for mod. C324 - Power supply: 220-240V | ph 50 Hz

V203

#### C324

# Electric core drilling machine, with vacuum facility

Coring angle: 0 to 360° under the condition that the surface is sufficiently flat to allow the vacuum attachment. Electric motor at three speeds: 670, 1140, 1580 rpm with speed reducer, provided of friction device and switch to 89/392/CEE Safety Directive.

Supplied complete with vacuum pump. Power supply: 220-240 V Tph 50 Hz 2200 W Dimensions: 870x290x1100 mm. Weight: 38 Kg



#### ACCESSORY:

#### C322-01

EXTENSION COLUMN, 1000 mm long, to connect to mod. C321 and C322 for drillings over 1 metre from the ground. Supplied complete with clamping devices. Cadmium plated for rust protection.





Bits to core bitumes	Bits to core concrete	Outside dia. mm	Inside dia. mm
C340-05	C341-05	57	50
C340-06	C341-06	83	75
C340-07	C341-07	108	100
C340-08	C341-08	160	152
C340-09	C341-09	210	200

#### C332

PORTABLE ELECTRIC GENERATOR To use with electrically driven machines where electrical power is not available. The generator is rated at 4000 Watt and it supplies: 230 V Tph 50 Hz. Complete with tank, accessories. Weight: 60 Kg

#### DIAMOND BITS AND ACCESSORIES

Diamond core drill bits are designed for making holes and to get cores from hard materials like concrete, reinforced concrete, rock, stones, bituminous.

The diamond utilized for these bits is quality impregnated sinterized type. All bits are 500 mm. long.

The coupling between the bit and the drilling machine requires a suitable expander coupling (see table).

Two basic models of diamond bits are available:

- to core concrete, rock, stones, hard materials

- to core bituminous materials.

The core extractor allows an easy removal of the core sample from the hole.



C340-05 ÷ C341-09
$(343 \div (343.04))$



Expander	Core	Inside
coupling	extractor	dia. mm
C343	C346	50
C343-01	C346-01	75
C343-02	C346-02	100
C343-03	C346-03	152
C343-04	C346-04	200

#### C344

Strap wrench useful for unblocking the bits

#### C345

Extension rod 300 mm. long (used for deep holes)



#### C348

Dimensions:

Weight: 80 Kg

700x1100x680 mm

C352

**Specimen cutting machine**, sliding supports model The machine accepts blades up to dia. 350 mm Useful cutting height: 110 mm The blade can be oriented for cuts at 45° Dimensions of the sliding table: 500x450 mm Blade rotation speed: 2800 rpm Supplied **"without"** blade (see accessories) Power supply: 220-240 V Iph 50 Hz 3 Hp

section C

162

## C350

#### Specimen cutting machine

Used to cut concrete specimens and any type of construction material like blocks, tiles, pipes, rock cores etc. The machine is equipped of an electro-pump for water cooling, pedal guide for vertical cutting, safety device against breakage of blade.

C348

The machine accepts blades up to dia. 450 mm Supplied **"without"** blade (see accessories) Power supply: 400 V 3F 50 Hz 3 Hp Dimensions: 1220x700x1360 mm Weight: 125 Kg



#### C350-01 Specimen cutting machine

Identical to mod. C350, but with: Power supply: 220-240 V I ph 50 Hz 3 Hp

#### C349

#### Specimen cutting machine.

Basically similar to mod. C350, but it can accept blade having max. dia. 500 mm. Power supply: 400 V 3ph 50 Hz 4 Hp

#### C351

#### Specimen cutting machine, bench type

The machine accepts blades up to dia. 350 mm. Shear capacity: 120 mm. Blade rotation speed: 3900 rpm Supplied **"without"** blade (see accessories) Power supply: 220-240 V 1ph 50 Hz 2000 W Dimensions: 560x460x390 mm Weight: 20 Kg

#### ACCESSORIES:

- C350-10 ABRASIVE BLADE dia. 350 mm
- C350-II ABRASIVE BLADE dia. 400 mm
- **C350-12** DIAMOND BLADE dia. 450 mm., having long life for a faster and more precise cutting operation.
- C350-13 DIAMOND BLADE, dia. 350 mm
- C350-15 DIAMOND BLADE, dia. 500 mm



#### C352

#### DEVICE FOR CYLINDERS AND CORES

To clamp and cut cylinders and cores. The device is fixed to the table of the cutting machines mod. C348, C350, C350-01, C349 Weight 10 Kg

#### C353

#### DEVICE FOR IRREGULAR SHAPES

To clamp and to cut irregular shaped specimens, like rocks, stones etc. The device is fixed to the table of the cutting machine mod. C348, C350, C350-01, C349. Weight: 5 Kg





## **MECHANICAL STRAIN GAUGES**

#### STANDARDS: ASTM C426 - BS 1881:206

Used to determine the strain in concrete specimens and structures, rock strata etc. in remote areas and under adverse conditions using a single instrument. It consists of an extensometer with dial analogic gauge 0,001 mm. sens. calibration bar, 50 datum disks, special adhesive, carrying case.

#### MODELS:

- C360 Strain gauge, 100 mm. measuring length
- C360-01 Strain gauge, 200 mm. measuring length
- C361 Strain gauge, 300 mm. measuring length



**Strain gauges**, identical to above (C360÷C361), but equipped with a "**digital gauge**", battery feeded, with reading values in mm (sens. 0,001 mm) and in inch (sens. 0,0001"). Complete with battery and RS 232 connector to PC.

#### MODELS:

- C363 Strain gauge 300 mm measuring length
- C363-01 Strain gauge 100 mm measuring length
- C363-02 Strain gauge 200 mm measuring length

#### ACCESSORY:

**S383-01** Cable to connect the digital strain gauge to PC

SPARE PARTS:

- C362-01 Datum disks (pack of 50)
- **C362-02** Special adhesive tube



## C376

#### Pull-out test apparatus

STANDARDS: ASTM C900 - BS 1881 part 207 - UNI 9535 EN1542, 12504-3 - UNI 10157

Used to evaluate the concrete resistance as per the strength applied to extract an insert embedded in concrete. Standard equipment comprises hydraulic extraction unit 50 kN capacity with pump, precision manometer, bearing ring, 10 steel inserts 30 mm. dia., carrying case. Weight: 18 Kg

#### SPARE-PART:

C376-01 Pull-out inserts 30 mm. dia. Pack of 25 pieces.



ACCESSORIES FOR "PULL-OUT" mod. C376

DETERMINATION OF POWER EXTRACTION THROUGH INSERTS POST INTRODUCED, WITH FORCED AND GEOMETRICAL EXPANSION STANDARD: UNI 10157

It's used to determine the needed power to extract from a concrete element a metallic insert that is introduced in the element by perforation.

This extraction power it's used:

- a) To investigate on concrete mechanic proprieties in site
- b) To estimate the in site concrete's compression resistance in a case of specific calibration curve

The equipment is composed of:

- **C376-10** Connecting rod furnished with bearing ring, to be used with the pull-out instrument to hook the C376-11 insert.
- C376-11 Geometric expansion pull-out insert dia. 18x80 mm. Pack of 10 inserts.
- **C376-12** Hardened drill beat to perform a hole as required from UNI standard and to put in a insert.
- C376-I3 Drill with SDS mandrin
- C376-14 Striker, to put a insert into the hole
- C376-15 Aspirant pump to clean the hole from detritus and dust

section



#### Hydraulic shrinkage determination

#### STANDARDS: UNI 6555 - ASTM C426

This test covers the determination of the hydraulic axial shrinkage of concrete specimens having 100x100x500 mm, with aggregates up to 30 mm. max diameter. The specimen is prepared by a special mould and after housed in the measuring apparatus that determines the axial shrinkage.

The equipment consists of:



- C365 SHRINKAGE MOULD, 100x100x500 mm complete with inserts. Weight 20 Kg
- C364 MEASURING APPARATUS, for specimens 100x100x500 mm, complete with reference bar, but "without" dial gauge to be ordered separately (see accessories). Weight: 23 Kg

#### ACCESSORIES:

- **S376** Dial gauge 10 mm stroke x 0,01 mm sens.
- **S375** Dial gauge 5 mm stroke x 0,001 mm sens.

#### SPARE PART:

C366-II Stainless steel inserts. Pack of 10



DETERMINATION OF RESTRAINED EXPANSION OF CON-CRETE AND MORTAR CONTAINING THE EXPANSIVE AGENT STANDARDS: UNI 8148, 8147 - EN 1367-4

#### E114

E077

Triple mould 80x80x240 mm

E115 Triple mould 50x50x250 mm



Length comparator See section "E" Cement



#### C367

#### Hydraulic shrinkage determination for concrete made with over 30 mm size aggregates

STANDARD: UNI 7086/72

The specimen sized 200x200x800 mm. is prepared by a standard mould (see mod. C254-04) and measured by the apparatus on six points. Supplied complete with six dial gauges 0,01 mm. sens. and reference bar.



#### C374 **Moisture** meter "Surveymaster"

Used to measure the dampness in concrete and other materials, both on surface and at depth with non-destructive method. Measurement range: 0 - 100% +/- 0,1% Digital reading of values, audible alarm, feeding by two 1,5V batteries. Weight: 200 g C374




#### C375

#### Hygrometer for moisture tests

This portable tester records immediately the moisture percentage content of construction materials such as concrete, walls, plasters, gypsum etc.

The hammer electrode is inserted into the material to be tested and the instrument shows automatically and immediately the moisture percentage of the tested material. The tester is supplied complete with hammer probe, cable, casing and a numerical scale for comparative tests. Dimensions: 200x200x100 mm Weight: 2 Kg





#### Aquameter, universal moisture meter

This pocket electronic instrument measures the quantity of water in various solid materials such as: concrete, masonry, gypsum, brick, woods, mortars etc.

Using a high frequency capacitive sensor, a large volume of material (approx. 50x75x25mm) is sampled instantaneously.

Features and Benefits:

- Direct read-out of moisture content; no charts or tables required
- Resolution: +/- 0,1%
- Accuracy: +/- 0,2% at constant temperature
- Sensing field volume: approx. 90 cm3
- Separate modes for concrete, brick, wood and gypsum
- Measures moisture in most solid materials
- Specific material calibration available for maximum accuracy
- No prongs, probes or holes to be drilled

#### Typical Applications:

- Locate leaking pipes in walls and floors
- Locate seeping water in basements and masonry tanks
- Check moisture level of materials before applying coatings or adhesives

C374-05

- Curing condition of wood, stucco and other construction materials

Powered by: battery 9 V Dimensions: 110x70x50 mm Weight: 250 g approx.

Available Models:

C374-05 Moisture meter, basic model/program for

concrete, masonry, gypsum, brick and most woods

**C374-06** Moisture meter, advanced model for above materials as well as special user calibrated mode and averaging function.

#### C375-0I Chloride field test system

STANDARD: ASTM CI14 (conforms to AASHTO T260)

The determination of the chloride ion concentration in concrete is essential in assessing the need for maintenance on, for example, bridge decks and parking structures. The test can also be used to ensure that materials used in new construction are free from potentially harmful chloride ion levels.

With this method, the concentration of acid soluble chlorides is measured. In most cases this is equivalent to total chloride concentration.

Features and Benefits:

- Fast results within minutes at the site
- Low cost per sample compared to laboratory testing
- Accurate results are comparable to laboratory testing
- Covers wide range from 0,002% to 2% chloride by weight
- Automatic compensation for changes in ambient temperature
- Digital display for direct reading of lbs./cu.yd. and percentage of chloride by weight

The test system includes:

- Electronic meter, high impedance with temperature compensation and microprocessor for direct conversion to percentage of chloride. Battery powered.
- Chloride combination electrode with temperature sensor
- 12 jars each with 20 ml of extraction liquid
- 5 jars of coloured calibration liquid
- Scale for 3 g samples weighing, accessories, carrying case Weight: 5 kg approx.



section

News





C375-02

#### C375-02 **Carbonation test**

STANDARDS: EN ISO 14630 :2005 / pr EN 14630 :1997 The test allows the measurement of the depth of carbonation through the surface of concrete.

The set consists of :

- two washing bottles capacity 500 cc. containing phenolphthalein solution and distilled water,
- depth measuring gauge.

The surface of the concrete specimen under test is sprayed with phenolphthalein solution to detect the loss of alkalinity associated with carbonation.

The risk of carbonation induced corrosion can be measured, if correlated with the concrete cover to reinforcement. Weight: 1,5 kg

## C386

#### **Digital Concrete Rebound Hammer**

STANDARDS: EN 12504: Part 2 / ASTM C805 / BS 1881:202 / NF P18-417 / DIN 1048 / UNI 9189 / UNE 83307

This digital concrete test hammer, microprocessor operated, entirely designed and manufactured by Matest with advanced technology, performs basic concrete testing with continuous automatic recording of all parameters in accordance with EN 12504-2 Specifications, register and process data and then transfer them to a PC During test performing:

- Shows index value
- Shows average index value
- Allows to select measuring system in MpA or Psi
- Shows numbers of performed rebounds
- Shows date and time
- Identifies tested element
- Identifies automatically and shows rebound angle
- Shows battery life
- Main features:
- Possibility to store, display on graphic LCD 64x124 and download data to PC over 20000 tests
- Automatic statistical processing and readings
- Automatic conversion of rebound index to equivalent compression strength in psi, N/mm<sup>2</sup>, kg/cm<sup>2</sup>
- High accuracy and resolution

Technical specifications:

- Impact energy: 2,207 Joule
- Measuring range: 10 120 N/mm<sup>2</sup>
- Interface: RS232

W. Intrative

- Power source: 6 rechargeable batteries AA NiMh 2000mA
- Battery life: 60 hours with automatic shut down
- Operating temperature: -10°C +60°C

Supplied complete with data transfer software, data transfer cable RS232, battery charger, abrasive stone, carrying case Weight: 2 kg



DIGITAL TEST HAMMER



section C

C386



#### **REBOUND CONCRETE TEST HAMMER**

STANDARDS: EN 12504/2 - ASTM C805 - UNI 7997 - DIN 1048 BS 1881:202 - NF P18-417 - UNE 83307 ISO-DIN 8045

Designed to carry out non-destructive tests on concrete structures, it gives an immediate indication of the compressive strength of the concrete using the calibration curve supplied with.

#### MODELS:

#### C380

#### Concrete test hammer, Matest model

Spring impact energy 0,225 mkg. (2,207 Joule) Suitable for finished concrete structures and buildings having strength resistances from 10 to 70 N/sq.mm. This concrete test hammer, entirely produced by Matest, has aluminium frame, and thanks to its very accurate manufacture processing and selected components ensures high precision test results in the time. The top quality test hammer available on the market.

Supplied complete with calibration curve chart in N/mm<sup>2</sup> (Mpa) values, abrasive stone, carrying case.

Dimensions: dia. 80x340 mm Weight: 3 Kg



#### Original "Schmidt" test hammers

- C382 Standard model "N" for normal concrete casting. Impact energy 2,207 joule
- **C383** "NR" model; same as C382 model, but having an automatic incorporated device recording on diagram the impact values
- **C383-01** Spare roll recording paper for C383 (pack of 5)
- **C384** "L" model similar in shape to the "N" model, but having an impact energy of 0,735 joule and ideal for testing small and impact-sensitive materials, and rock samples.





165

#### C380-01

#### Concrete test hammer, Matest model

Exactly the same to mod. C380, but with calibration curve chart in PsI values as requested by ASTM Specifications.

#### C381

#### Concrete test hammer, Matest model

Similar to mod. C380, but with impact energy of 0,735 Joule. Ideal to test small sized, sensitive and thin walled materials. Suitable to test also rock core samples.



C390

ANVIL for verification of calibration of concrete test hammers. Dimensions: dia. 150x230 mm. Weight: 16 Kg



C390



## C385

"DIGI-SCHMIDT 2" concrete test hammer, equipped with a sensor which measures the rebound value of a test impact with high resolution and reproducibility.

Basic settings, measured value, conversion and evaluations are shown on the display unit. Operation is menu guided. Weight 3 Kg



All other models of original Schmidt test hammers (LR, LB, P, PT, M etc.) available on request.



#### ULTRASONIC PULSE VELOCITY TESTER

STANDARDS:: EN 12504 part. 4 - ASTM C597 - BS 1881:203 - UNI 7997, 9524 - NF P18-418 - UNE 83308 - EN/ISO 8047

Used to determine the presence of faults, voids, cracks etc., in in-situ or precast concrete and for longterm monitoring of structures subject to environmental conditions.

It gives data concerning the homogeneity of the concrete, by generating pulses of sound into the concrete and measuring the time the sound to travel from the transmitter probe to the receiver probe through the material. Furthermore it is possible to have indicative data about the modulus of dynamic elasticity, and strength of the concrete.

AVAILABLE MODELS:

#### C C368 C Ultrasonic pulse velocity tester with microprocessor

The instrument is controlled by a microprocessor, and the main characteristics are:

- Measure of the ultrasonic pulse velocity
- Measure of the distance between the two probes
- Measure of the time taken by the ultrasonic pulse to cross the material under test
- Measure of the young modulus
- Calibration of the "zero time value"
- Programmable transmission pulse frequency (1, 2, 3, 4 Hz)
- Programmable pulse amplitude (250, 400, 750, 1000 Volts)
- Memory file size of 200 values for each measurable quantity
- Link to personal computer through a serial port (RS 232). The personal computer program for the link management is supplied with the instrument
- Link to serial printers to print the stored measures
- Automatic store of the measured values
- Programmable time correction factor to keep into account environmental factors like humidity
- Measurable time: 0 to 9999,99 µs res. 0,1 µs
- Feeding: rechargeable battery 12 V D.C.

#### The unit comprises:

- Electronic tester with microprocessor in a portable case
- 2 probes at 55 KHz with connection cables
- 2 outlets for connection to the oscilloscope
- Calibrating cylinder
- Battery charging device + grease coupling tube Dimensions: 300x240x160 mm

Weight: 4 Kg



#### C369

#### Ultrasonic pulse velocity tester

- Measuring range: 0 - 1999,9  $\mu$ s - precision: ± 0,1  $\mu$ s

- Ultrasonic pulse amplitude: 800 Peak Volt

The instrument is supplied complete with two piezoelectric probes 55 KHz, two cables, 2 outlets for connection to the oscilloscope, low battery condition alarm, ON/OFF switch, calibration facility with calibrating cylinder, grease coupling agent, n°4 batteries (rechargeable battery on request: see accessories), carrying case. Dimensions: 170x90x50 mm

0520

A COTTA

ON

Weight: 900 g

C369 with oscilloscope

#### ACCESSORIES:

#### C369-01

Battery charger device + rechargeable battery for mod. C369

#### C370-08

Exponential couple of transmitting and receiving probes, 55 KHz

#### SPARE PARTS:

- C370-02 Couple of transmitting and receiving probes, 55 KHz
- C370-04 Couple of cables (each 3,5 mt. long) to connect the probes to mod. C368
- C370-06 Couple of cables (each 3,5 mt. long) to connect the probes to mod. C369
- **C370-07** Tube of grease to better coupling the probes and the material under test





section



C373

## ULTRASONIC TESTER, PALMER, "HIGH TECHNOLOGY"

STANDARDS : EN 12504 part.4 / ASTM C597 / BS1881:203 / UNI9524 / NFP18-418 / UNE83308



This is an instrument using the most modern technologies; it has a large sized blue negative display with high resolution: 320x240 pixels.

Motorola processor S12, extractable memory SDcard, RS232, RS485.

The appliance allows:

- To measure the ultrasonic impulse speed inside the material (by knowing the distance between the probes).
- To measure the distance between the probes (by knowing the speed of the ultrasonic impulse to go through the tested material).
- To measure the required time by the ultrasonic impulse to go through the tested material.
- Young's modulus is also measured (by knowing the distance between the probes and the density of the tested material).
- Zero calibration with depuration of the time for the impulse to go through the probes.
- Calibration of a defined time value.
- Selection of the transmission frequency of the impulse.
- Selection of the impulse amplitude.
- Infinite capacity of data acquisition, processing and filing of the test dates up to 100.000 readings, on SD card or Compact Flash extractable and expandable.
- RS232 or RS485 or USB interface for PC or printer connection.
- Time measuring from 0 to 9999,9 μS
- Resolution: 0,1 µS

material testing solutions

 Possibility to use the instrument with two exponential probes, or with one standard probe and one exponential probe.

• The use of the appliance is made easy because it is based on the user friendly system.

The standard appliance includes:

- Instrument in basic configuration in a practical and elegant palmer container.
- Two 55 kHz probes with connecting cables.
- Calibrating cylinder and contact paste
- Strong anti shock case holding the instrument and the accessories.
- Battery pack NiMh 14,8V 2000m/A per hour
- External feeder 220V/24V and battery charger Dimensions: 400x300x180 mm. Weight: 3 kg.

# SCREEN EXAMPLES ABS: idão

Main screen



#### ACCESSORIES:

- C370-08 Exponential couple of transmitting and receiving probes, 55 KHz
- C033 RS232 connection cable to unload on PC the memorized test results for further elaborations.

#### SPARE PARTS:

- C370-02 Couple of transmitting and receiving probes, 55 KHz
- C370-04 Couple of cables (each 3,5 mt. long) to connect the probes to the tester
- C370-07 Tube of grease to better coupling the probes and the material under test









Test selection screen



Configurations



Young test screen



C373 with standard kit and case



#### C372 "HIGH PERFORMANCE" Ultrasonic tester

STANDARDS : EN 12504 part.4- ASTM C597-BS 1881:203-UNI9524-NFP 18-418-UNE83308

This is an instrument using the most modern technologies; it has a  $\frac{1}{4}$  VGA colour touch screen, Intel Xscale processor up to 400 MHz up to 64MB Flash Memory, up to 128 MB RAM, Compact Flash interface, SD card, USB, RS232, RS485, possibility of wifi connection, Blutooth, working system Windows CE with the possibility to manage, EXCEL, WORD, PPT files etc.

The appliance allows measuring the ultrasonic impulse speed inside the material (by knowing the distance between the probes). It measures the distance between the probes (by knowing the speed of the ultrasonic impulse to go through the tested material).

It measures the required time by the ultrasonic impulse to go through the tested material.

Young's modulus is also measured (by knowing the distance between the probes and the density of the tested material).

Zero calibration with depuration of the time for the impulse to go through the probes.

Calibration of a defined time value.

Selection of the transmission frequency of the impulse. Selection of the impulse amplitude.

Infinite filing capacity of the test dates and the graph tracing of the tests on SD card or Compact Flash extractable and expandable. RS232 or RS485 or USB interface for PC or printer connection. Time measuring from 0 to 9999,9 µS

Resolution: 0,1 µS

Possibility to use the instrument with two exponential probes, or with one standard probe and one exponential probe.

The use of the appliance is made easy because it is based on the Palmer PC and Windows CE way of working, it allows using the user knowledge of the classic personal computer and its softwares. Possibility to visualise the shape of the transmitting wave by transforming the instrument into a real oscilloscope with the option "Scope" (Accessory model C372-01)

The standard appliance includes:

- Instrument in basic configuration (x-scale 200MHz, 32MB Flash Memory, 64MB Ram) in a practical and elegant palmer container.
- Two 55 kHz probes with connecting cables.
- Calibrating cylinder and contact paste
- Strong anti shock case holding the instrument and the accessories.
- Battery pack NiMh 14,8V 1500m/per hour
- External feeder 220V/24V and battery charger

Dimensions: 400x300x180 mm. Weight : 3 kg.

#### ACCESSORIES:

#### C372-01

"SCOPE" expansion, it transforms the instrument in a real oscilloscope, to visualise the wave shape while it goes through the material checked.

- C372-02 Wireless connection option: blutooth, wifi.
- C372-03 Option X-SCALE 400MHz, 64MB Flash Memory, 128MB Ram



C372-01

Screen

Scope

expansion

oncrete



5/ 12

C372

Graphic of the impulse



#### COVER TO REINFORCEMENT

For determining the presence, position, direction, depth and diameter of steel reinforcement bars in concrete structures. STANDARDS: BS 1881:204 - DIN 1045

#### **PROFOMETER 5 REBAR LOCATOR**

The lightest instrument in its class, which for the first time displays reinforcing bars and concrete covers on a LCD monitor with an X/Y metre scale, even with close rebar interspacing.

An user-guiding menu technique and just 9 keys for all function ensure the simplest possible operation.

ensure the simplest possible operation.
The easily readable display shows up to 240 concrete covers in grey shades.
Measure bar diameter to an accuracy of ± 1 mm.
Additional detailed technical informations available on request. The easily readable display shows up to 240 concrete covers in

The Profometer 5 is available in two models:



#### C396

168

Profometer 5, "model S" for high performances. Measuring concrete covers. Storing data. Data processing via printer or PC. Diskette with instructions for data transfer.

Display device with non-volatile IMB memory for 100.000 measured values and subdivisions into 72 objects. Display on 128x128 graphics LCD.

RS 232 C interface. Battery supply 60 hours, temperature range -10 to +60 °C.

Supplied complete with universal probe for spot, diameter and depth measurements, cable and carrying case.

Dimensions: 320x285x105 mm.

Weight: 2 Kg

## C397

Profometer 5 "model Scanlog" for highest

performance requirements. All the same features as model S, plus: "CyberScan" function for showing the reinforcement on the display "Measurement with grid" function for displaying the concrete coverage in the grey scale

ScanCar probe trolley with integrated distance-measuring device and cable

#### C403

#### **Cover meter**

Designed for extreme ease of operation for basic cover to steel reinforcement cover detection and bar sizing facilities plus a range of invaluable roles for use in reinforced concrete

condition surveys and check measurements.



#### Main features:

On-screen menu driven operation Pulse induction technique for stability and performance Automatic zeroing Embedded instrumentation computer Automatic sizing of single bars Settable "low cover" audible alarm to enable rapid scanning Single handed operation Protective nylon case with shoulder strap and search head holster Simple 4-button operation Large graphic LCD –large black 15mm x 8mm measurement characters Switchable loud audible signal Measuring range 5 mm up to 117 mm depth with single head (16mm dia. = 97mm depth) Detects up to 150 mm (16mm dia. = 140mm) Accuracy better than BS1881:204 Settable offset feature to allow irregular/profiled surfaces Operates on four alkaline batteries, 50 hours use.

All the essential and useful functions rolled into one cover meter. No pretentious expensive gimmicks or window dressing. In its simplest setting, the instrument rapidly and accurately measures the depth of cover to reinforcement with values displayed in large black characters with LCD screen prompts to guide you through the functions Dimensions: 220 x 110 x 175 mm

Weight : 2 Kg



#### C404

#### Cover / potential logging meter

STANDARDS: BS 1881:204 - ASTM C876 - UN 19535

The only Logging cover meter and Half cell potential meter available – anywhere

This instrument is a unique cover meter with inclusive additional facility to measure half-cell potential measurements. Both are essential for conducting condition surveys of reinforced concrete structures.

Main features:

On-screen menu driven operation Pulse induction technique for stability and performance Automatic zeroing Embedded instrumentation computer Automatic sizing of single bars Settable "low cover" audible alarm to enable rapid scanning Single handed operation Protective nylon case with shoulder strap and search head holster



#### Unique feature:

Dual capability: Cover meter and Digital Half-cell operating modes Dual LCD displays - Exclusive display for measurement results Separate graphic display for set-up and data viewing Ultra large digit: Solid black 18mm × 10mm characters on measurement display

Dual inputs and controls for left or right hand operation All logged results can be re-viewed in windows of 8 x 8 values on the graphic display



#### C404 - MEASURE OF POTENTIAL

Cover role features:

Logging non-volatile capacity 30,000 results within thirty pages, each 32 lines × 32 columns Logged data date and time stamped. Results downloaded to PC or printer Software and guidance provided for data presentation Standard head measure and detects up to 150 mm Optional deep seeking SX2 sensing head. Measures to over 250mm and detects to over 300mm subject to bar size Accuracy better than BS1881:204 Settable offset feature to allow irregular/profiled surfaces

Half-cell potential role features:

Unique re-fillable Silver/silver chloride mapping electrode Measurements automatically converted and displayed as equivalent Copper/copper sulfate potentials Conforms to ASTM C876 Logging non-volatile capacity 30,000 results within thirty pages, each 32 lines x 32 columns Results downloaded to PC or printer Software and guidance provided for data presentation

Operates on four alkaline batteries, 50 hours use Dimensions: 220  $\times$  110  $\times$  175 mm Weight : 3 Kg



C404 - MEASURE OF COVER



#### C412

#### Half cell digital corrosion meter

STANDARDS: UNI 9535 - ASTM C876 - BS 1881:201

The digital half-cell enables rapid location of corroding reinforcement without disrupting the concrete cover.

The unit is a hand set with an integral (removable) Ag/AgC1/Sat. KC1 mapping electrode for maintenance free long term stability and the instrument automatically converts and displays the measurements as Cu/CuSO4 equivalent potentials.

The unit is battery powered giving typically 1000 hours use withIow battery indicator.

The nylon carryng case also contains a 10 m reference lead, sponge

head, protective nylon cover and an extension kit with fold-up extension rod to enable remote surveying and fatigue free testing of bridge decks etc.

- Detachable silver/silver chloride mapping electrode
- Range/resolution: + 1999 mV ± 1mV Dimensions: 350x300x200 mm Weight: 7 Kg

C412

# section **C**

170

#### C413 Digital resistivity 2-probe array meter

Used for assessing the probable rate of corrosion in reinforcing bars with the electric resistivity measurement method. The test is simple to perform and requires only two 6.5 mm diameter holes drilled to a depth of 8mm. Inject a small amount of conductive gel into each hole and insert the probes. The resistivity is immediately displayed.

Low frequency alternating current technique used.

3 digit LCD display.

Less than 2 minutes per test.

Battery: single NM1604 giving approx. 100 hours operating time. Dimensions: 410x260x140mm

Weight: 3 Kg



#### C413-01 Digital resistivity 4-probe Wenner meter

Similar to mod. C413 except for the probe used by surface contact and no hole is required.

## Scribe multirole data-logger

A unique multipurpose surveying system for measurements of reinforced concrete structures:

C413-01

- Half cell potential

C415

- Concrete resistivity
- Cover and estimated size of reinforcement
- Electrical continuity of reinforcement

The MultiRole Data-logger is at the heart of the system for which a number of add-on "heads" have been developed, which convert it to an instrument for the measurement and assessment of related characteristics. Select the role required on the data-logger, connect interface and appropriate "head" and commence survey. The system comprises:

- Datalogger digital power pack. Non volatile memory storage for up to 100.000 mesurements paged X-Y co-ordinate.
  Rewiev and overwrite facility. Free stepping in any direction.
  4-line display screen. Date stamping of each "page" of results.
  7 positive action push button control with on-screen guidance.
  5 data processing formats for half-cell potential results inc.
  ASTM C876 parameters. Computer data collection software provided. Output for printer or PC downloading of results.
- Half-cell potential Ag/AgCl mapping refillable electrode complete with 10m reference lead, sponge for mapping electrode. Potential measurement displayed in 1mV increments and logged to nearest 10mV as required by ASTM C876
- Resistivity meter, Wenner 4-probe array with spring loaded probes: Interface & holster.

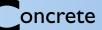
Rebar electrical continuity test assembly, reference leads.

- Digital Covermeter with search head, interface, holster, calibration block, interconnected head.

Measuring range: 5 to 105 mm cover bar size estimation: dia. 4 to 45 mm



ACCESSORY: **C415-01** Printer, 40 columns, complete with charger:



#### DEFLECTOMETERS

Used to determine the deflection on bridges, ceilings or any suspended structure. Possibility to use the deflectometer with pressure or with traction. Reading is direct with a precision of 0,01 mm. One set is composed of: articulated support, dial gauge sens. 0,01 mm. with arm, 20 m invar coil, lead, carrying case.



#### MODELS:

- C405 One set, dial gauge stroke mm. 10
- C405-01 One set, dial gauge stroke mm. 25
- C406 Three sets, dial gauges stroke mm. 10
- C407 Three sets: 2 dial gauges stroke mm. 10; one stroke mm. 25
- C407-01 Three sets, dial gauges stroke mm. 25

#### SPARE:

C407-02 Inextensible invar coil 20 metres long

#### **CRACK WIDTH GAUGES**

Used for monitoring, measuring and recording the crack width of a building structure.

Internal or external use, manufactured in vandal resistant polycarbonate, complete with crack record card each gauge to semplify monitoring, they are suitable for vertical and horizontal movement measurements.

#### MODELS:

#### C408

## Crack width gauge for walls

To monitor vertical and horizontal movements, also simultaneous, on a plane surface. Pack of 5 pieces.

#### C408-01 Crack width gauge for corners

To monitor corner cracks with bidirectional movements, also simultaneous. Pack of 5 pieces.

#### C408-02 Crack width gauge for floors

To monitor floor settlements to a wall, column etc. Pack of 5 pieces.

#### C408-03 Crack width gauge for difference in levels

To monitor the loss of levelness of any cracked surface. Pack of 5 pieces.



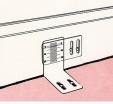
C408





C408-01






C408-02



C408-03



#### C399

#### **Crack detection microscope**

Used to measure crack width in concrete structures, by operating via an adjustable light source.

High definition unit, provided by power batteries, carrying case. Measuring range: 4 mm. and div. 0,02 mm.

Magnification: x35

Weight: 600 g

section **C** 

172



## C410

#### Windsor HP probe digital system

STANDARDS: ASTM C803 - BS 1881:207 - ACI 347

To evaluate the compressive strength of concrete in place with the penetration method. Non destructive test. It is fast, accurate and simple to perform. The five-minute test does not weaken the structure. Comparison between test results using this method and destructive tests shows a variance normally within 3% from each other. The method requires a pistol-like device which is loaded with a small explosive charge and metal probe. The charge is precisely measured to give a consistent firing force. By pulling the trigger the probe is fired into the concrete.

Standard equipment consist of:

- driven unit

- digital measuring unit with memory for data storage to PC unloading



- accessories and carrying case.

Probes and power charges are not included and must be ordered separately. Dimensions: 500x400x200 mm Weight :16 Kg

## ACCESSORIES:

## C410-01

Probe kit silver coloured for natural aggregates with probes and power loads. The kit lasts for 75 tests.

#### C410-02

Probe kit gold coloured for lightweight aggregates, with probes and power loads. The kit lasts for 75 tests.

#### C411 Canin

CORROSION ANALYSING INSTRUMENT

STANDARDS: UNI 9535 - ASTM C876 - BS 1881:201

For the non-destructive detection of corrosion in the reinforcement bars of concrete building elements.

The large display, just 9 keys for simple operation using menu technique and intelligent memory render Canin a unique instrument worldwide.

120.000 measurements can be stored in the intelligent memory and called up with the cursor keys. A measuring surface of more than 4000 sq.mt. can be managed with the large memory. Standard supply includes one bar electrode, RS 232, integrated software for printer, cables, copper sulphate, carrying case.

Dimensions: 300x330x100 mm

Weight: 5 Kg







C411-02 Four wheels electrodes system,for horizontal operation, complete with accessories.

## EXTENSIONS:

**C411-01** Four bars electrodes system with divisions of 150 mm, for bottom view and vertical operation, complete with accessories.



material testing solutions



section

173


#### C430

## Automatic concrete water permeability apparatus at four cells

This fully automatic apparatus is designed to carry out water permeability tests on cubic concrete specimens max. I50 mm side and cylinder specimens max. I 60 mm diameter. The specimens are submitted to hydrostatic stress for a pre-set period. The water permeated through the test specimen is directly collected and measured into a graduated cylinder.

It is therefore possible to determine the permeability coefficient in cm/sec. (Darcy coefficient) by the following formula:

Supplied complete with four cells, four graduated cylinders, epoxy resin and accessories. The sealing devices are not included in the standard package and must be ordered separately. Power supply: 220-240 V | ph 50 Hz Dimensions: 2500x500x1300 mm Weight: 240 Kg



К = —

AxtxP

ccxh

where: cc = permeated water in cm3

h = height of the specimen (cm)

A = surface area of the specimen (sq. cm.)

t = time to permeate (sec.)

P = hydrostatic pressure in cm. of water column

The equipment consists of a strong metallic frame holding four cells which are hot-galvanized for anti-corrosion protection.

Each cell includes a pressure control manometer.

A re-chargeable compensation plenum chamber is included as part of the test.

The pressure is adjustable from 0 to 30 bar (0-20 bar for mod. C431), and it is supplied by an automatic pump of variable supply, to achieve the most suitable installation for the specimen under test. Water feed is direct from water inlet.

Seal pressure obtained through special and practical seal devices which maintain and simplify the use of the machine.

It is possible to use one or more cells together.

The specimen's sealing system is achieved through a practical and speedy, user-friendly device.

#### ACCESSORIES for mod. C430 and C431:

SEALING DEVICE, complete with rubber latex packing which is between the two hot-galvanized steel collars. Complete with bolts.

#### MODELS:

C432-01 Sealing device for cubes 100 mm sid	е
---	---

- C432-02 Sealing device for cubes 150 mm side
- **C432-03** Sealing device for cubes 200 mm side
- C432-04 Sealing device for cylinders dia. 100 mm
- C432-05 Sealing device for cylinders dia. 150 mm
- C432-06 Sealing device for cylinders dia. I 60 mm
- C432-07 Sealing device for cylinders dia. 300 mm



C433

EPOXY RESIN, to isolate the lateral surfaces of the concrete specimen. Can of 5 Kg

#### C431

#### Automatic concrete water permeability

**apparatus**, at two cells, similar to mod. C430, but suitable for carrying out tests on concrete cube specimens max. side 200 mm, and cylinder specimens max. dia. 300 mm. Supplied complete with two cells, two graduated cylinders, epoxy resin and accessories. The sealing devices are not included in the standard package and must be ordered separately. An original device allowing the cells to rotate up to 90° is included, for easier insertion of the specimen.

Power supply: 220-240 V | ph 50 Hz Dimensions: 2200x700x1400 mm Weight: 380 Kg

C431

MATEST



## C435 Water impermeability tester

STANDARDS: DIN 1048 - EN 12364, EN 12390/8 - ISO 7031 UNI 9533

Apparatus at 3 points to determine the depth of penetration of the water into the concrete (impermeability) under known time and pressure.

The unit accepts up to 3 concrete cubic, cylindrical or prismatic specimens having max. dimensions of 200x200x200 mm. The specimen is put into the test chamber, clamped with suitable flanges and gaskets, and then a known water pressure is applied on the specimen's surface for a time as requested by Standard, by using a suitable air compressor (accessory) having at least 5 bar pressure capacity.

The water penetrated is measured by breaking the specimen, or by reading the water permeated through the graduated burette fixed on the front panel.

Dimensions: 1400x750x1700 mm Weight 280 Kg

ACCESSORY:

#### V206

Laboratory air compressor.

174

section



#### MATEST manufactures a complete range of Mobile Laboratories as:

- Trailer-type mobile laboratory.
- Van-mounted mobile laboratory.
- Container mounted laboratory.

Both of small or large dimensions, by supplying also the mobile structure, benching, furniture, generators, air conditioning, electronic and plumbing installation etc; or by simply fixing the Testing Equipment on the mobile structure supplied by the customer.

